

# HR ANALYTICS

## DASHBOARD

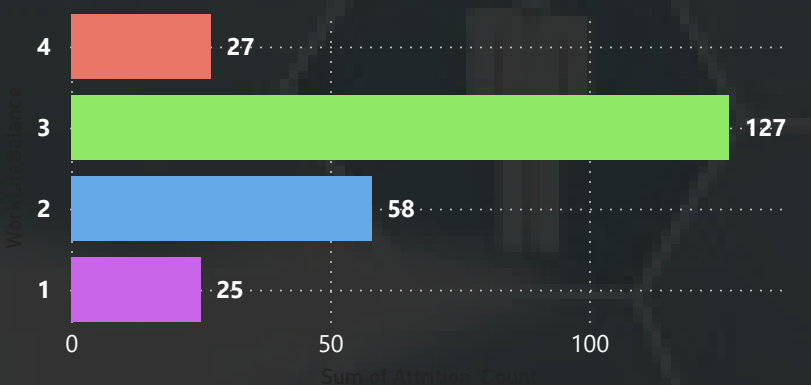
Human Resources

Research &  
Development

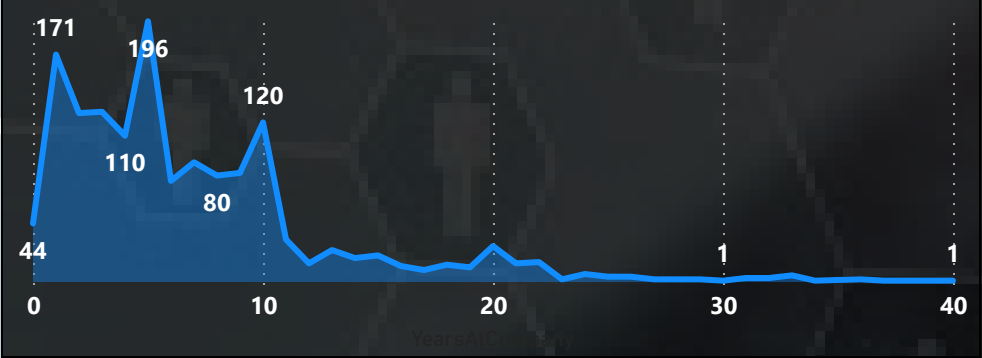
Sales

JobRole	1	2	3	4	Total
Healthcare Representative	2	2	1	4	9
Human Resources	5	2	3	2	12
Laboratory Technician	20	8	21	13	62
Manager	1	2	1	1	5
Manufacturing Director	2	2	4	2	10
Research Director	0	1	1	0	2
Research Scientist	13	10	15	9	47
Sales Executive	16	9	18	14	57
Sales Representative	7	10	9	7	33
Total	66	46	73	52	237

Attrition by Work-Life Balance



Attrition by Years at Company



Average years  
7

Average Age  
37

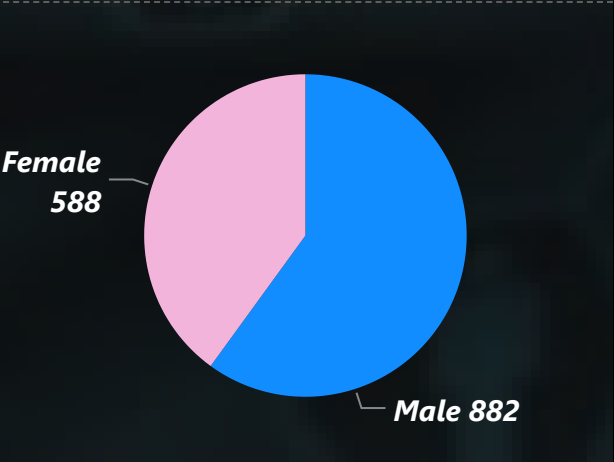
Attrition Rate  
16.12%

Count of Employees  
1470

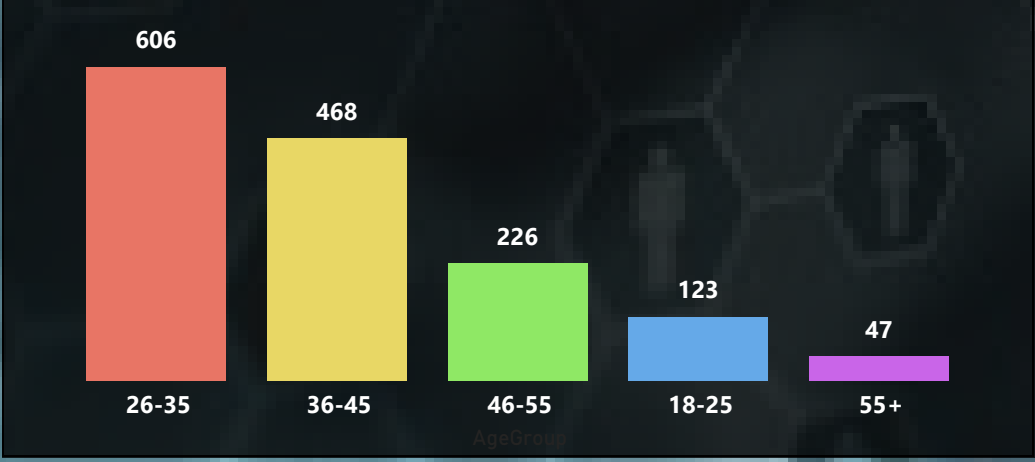
Attrition  
237

Average Salary  
6.5K

Attrition by Gender



Attrition by Age



Attrition by Education

