




Educación con E de **EXCELENCIA**

María Auxiliadora School
English Department
English booklet
Second grade - II Trimester – 2023
Teachers: Paulette Arce - Fiorella González



Student: _____

“You make me laugh a little louder, smile a little brighter, and live a little better”
With love, T. Pau and T. Fio



Day 1 of practice

Topics: Maps and Skin layers

Maps

1. Read the following statements about maps and write the correct answer:

A. The name of the person who makes maps is: _____.

B. Maps can show: _____.

C. It is a drawing of all or part of Earth's surface: _____.

D. What information a map key gives? _____.

Skin layers

1. Read the following statements about the skin layers and write the correct layer of the skin.

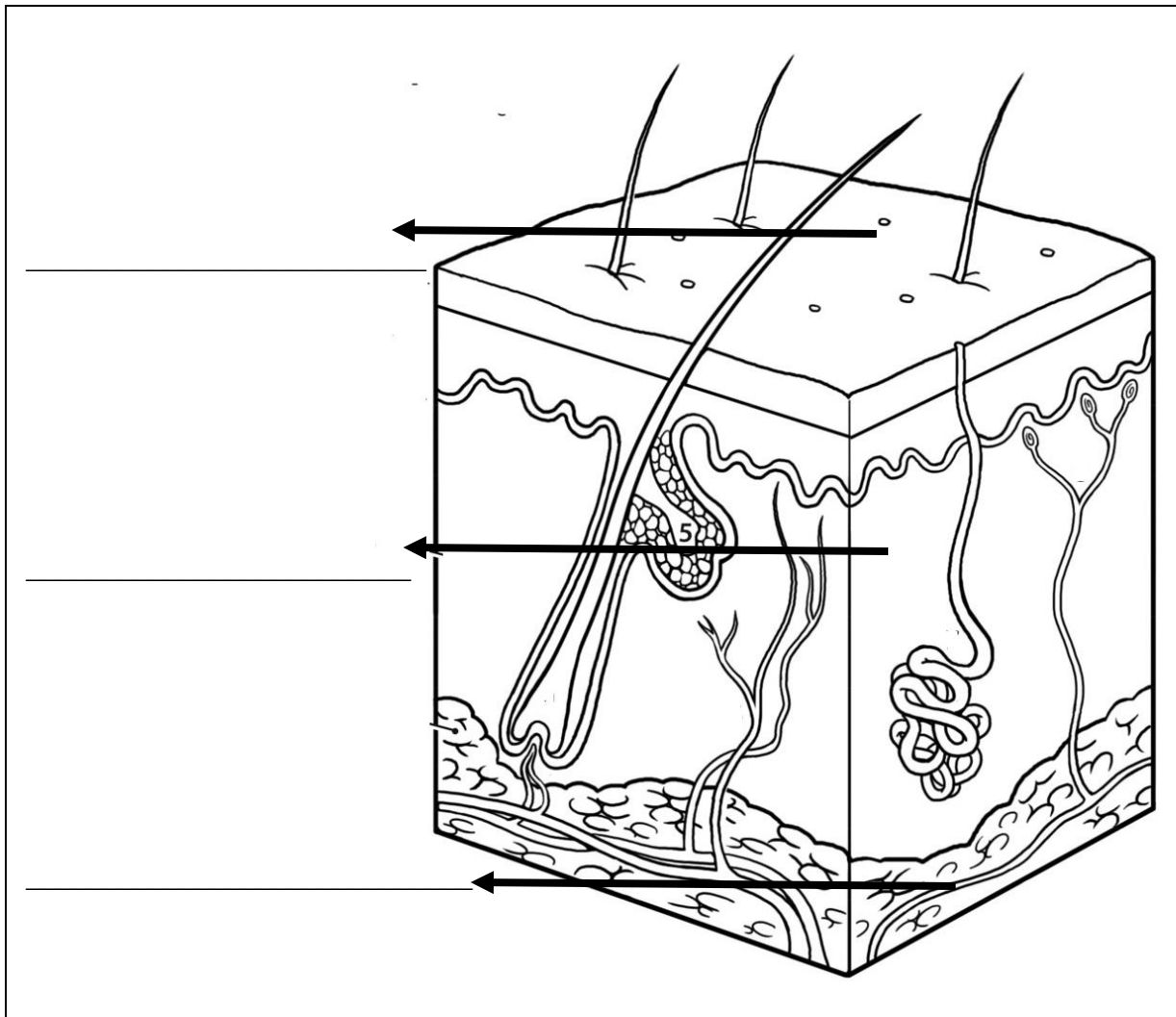
A. Provides a waterproof barrier: _____.

B. It is the middle skin layer, and it contains blood vessels, nerves, hair follicles and sweat glands: _____.

C. It is the innermost skin layer consisting of fat and connective tissue:
_____.

2. Look at the following picture. Write the correct names of the skin layer by writing the words in the box.

Hypodermis - Dermis - Epidermis





3. Write three ways to take care of our skin.

A.

B.

C.

4. Write two functions of the skin.

A.

B.

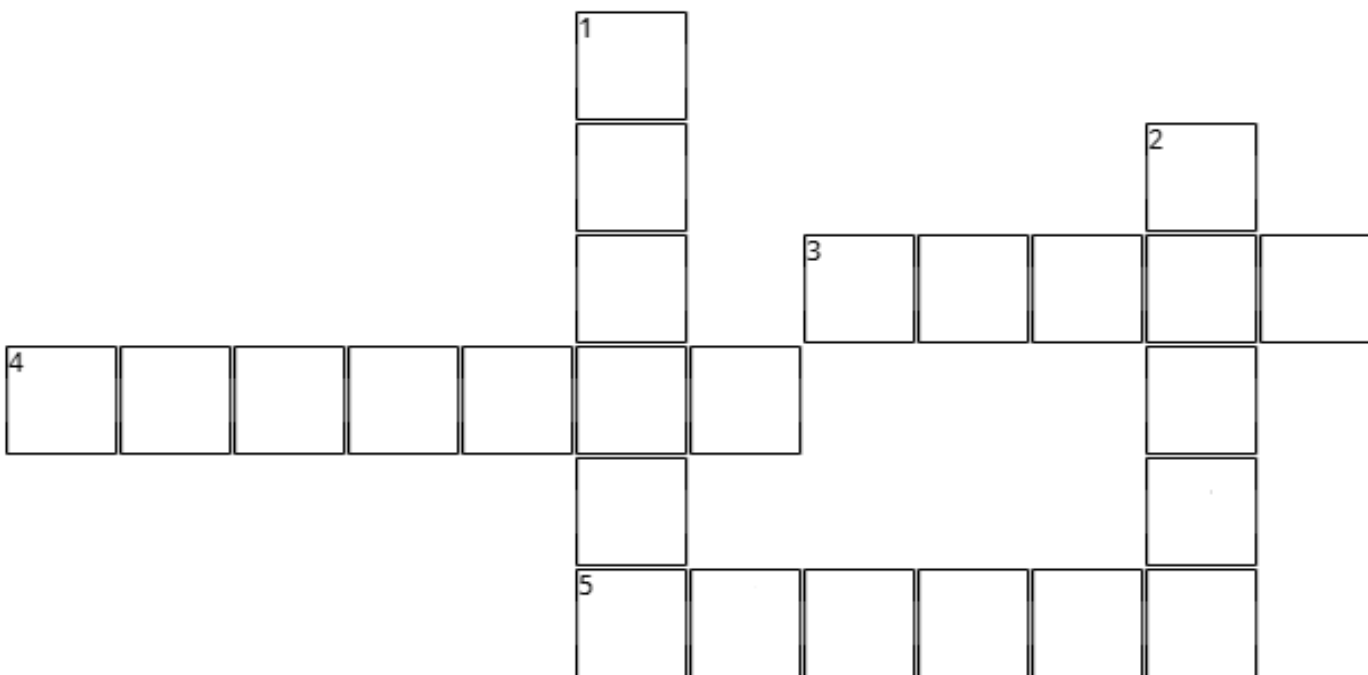


Day 2 of practice

Topics: Bodies of water and water cycle

Bodies of water

1. Complete the following crossword about bodies of water (rivers, streams, ocean, lakes, glacier)



Horizontal

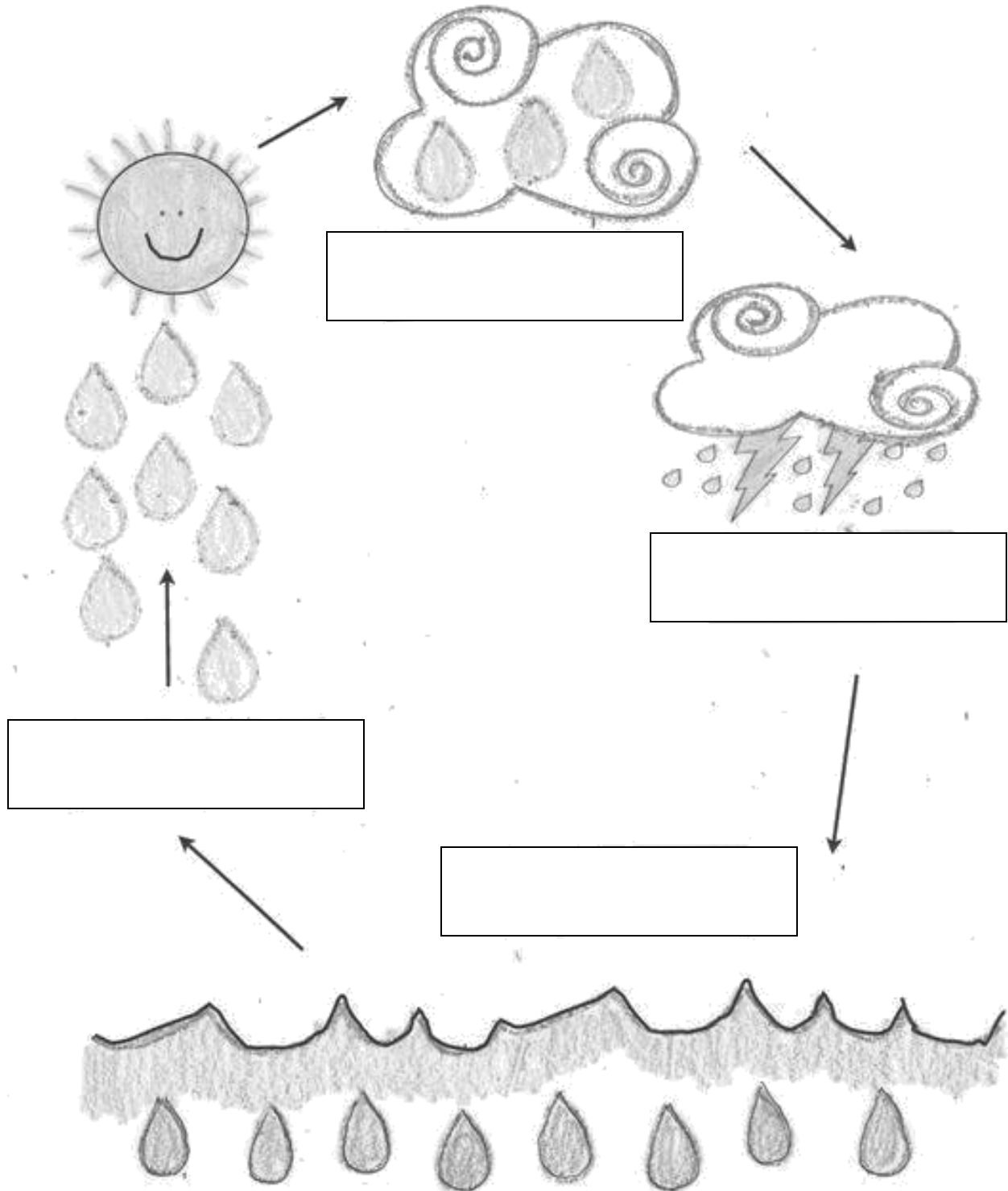
3. It contains saltwater.
4. Is a large body of ice that moves very slowly.
5. They form when water flows from higher places to lower places.

Vertical

1. Are small bodies of flowing water.
2. Are bodies of freshwater surrounded by land.

Water cycle





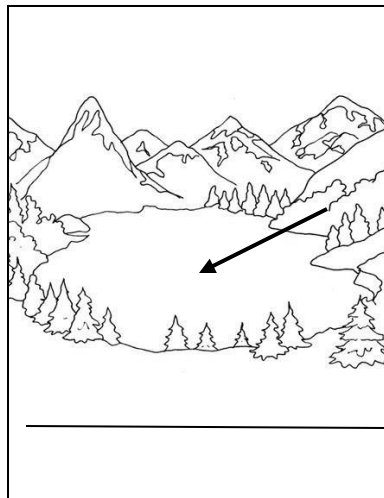
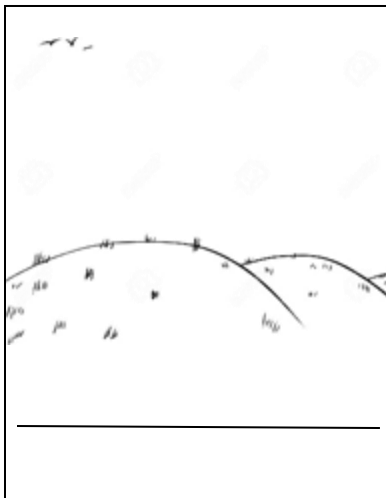
1. Look at the following picture and write the correct stage of the water cycle.



Landforms







1. Look at the following pictures and write the name of the correct landform.

Plain - Lake - Valley - Hills - River - Mountain



Natural resources

1. Look at the following pictures and write the name of the natural resource.



Day 4 of practice

Topics: Earth layers and changes to Earth's surface

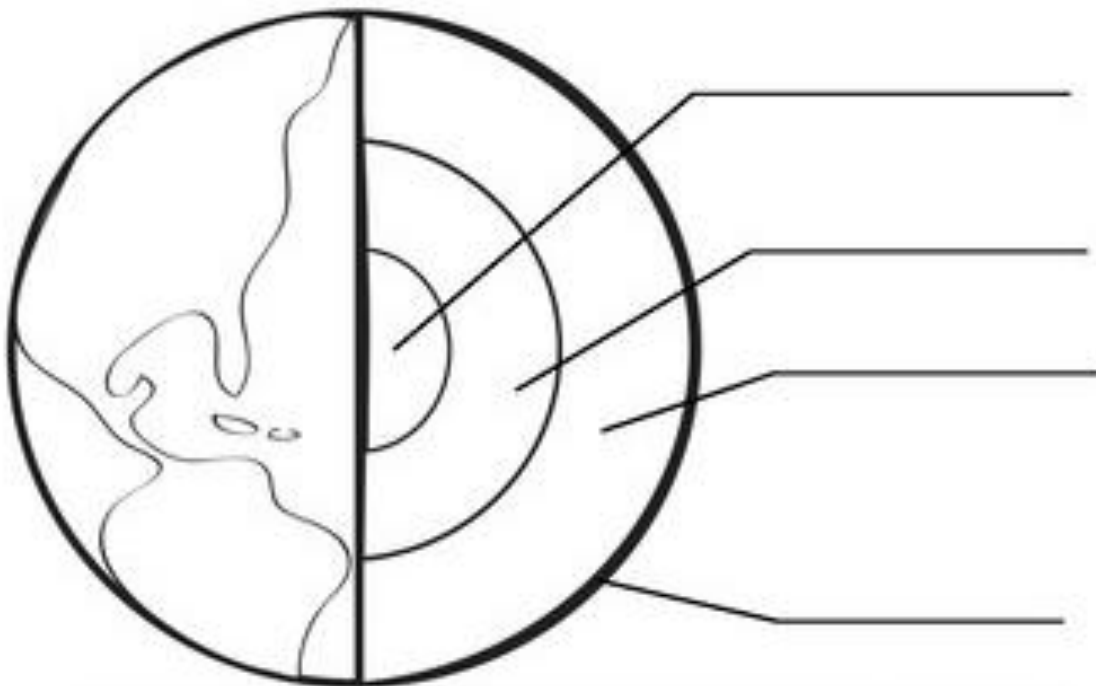
Earth layers

1. Read the following statements and write the correct answer.

- A. It is the planet in which we live: _____.
- B. The Earth is made up of: _____ layers.
- C. We live on the top layer of Earth, it is called: _____.
- D. Under the crust is the middle layer, it is called: _____.
- E. The innermost layer of the Earth is: _____.
- F. Is made up very hot rocks: _____.

2. Look at the following picture. Write the name of Earth layers.

Outer core - Mantle - Inner core - Crust





Changes to Earth's surface

1. Read the following statements and write the correct answer.

A. It is a place on Earth's surface where hot, melted rock comes out of the ground:

_____.

B. It is a shaking of Earth's crust: _____.

C. The earthquakes happen when the _____ moves suddenly along these cracks in the rock.

D. Happens when the wind or water breaks down rocks into smaller pieces:

_____.

E. Happens when wind or moving water carries rocks or soil away:

_____.