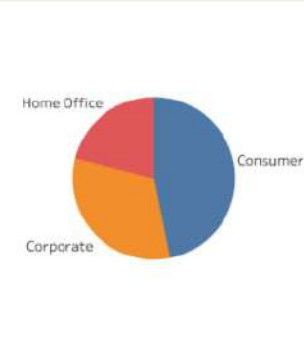
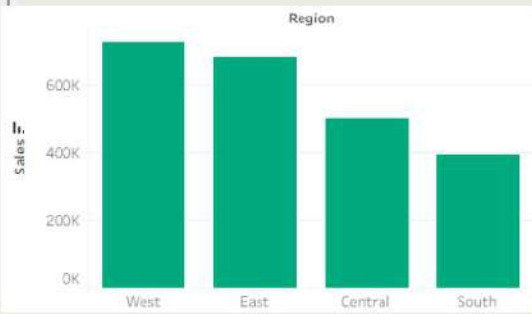


Segment Wise Profit Pie-Chart

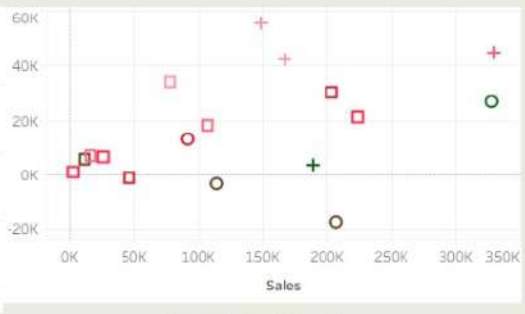


Dashboard Dow...

Sales by Profit



Profit vs Sales Scatter Plot



Profit: 286,397

Segment

- Consumer
- Corporate
- Home Office

Category

- Furniture
- Office Supplies
- Technology


Profit

-25,729 76,381

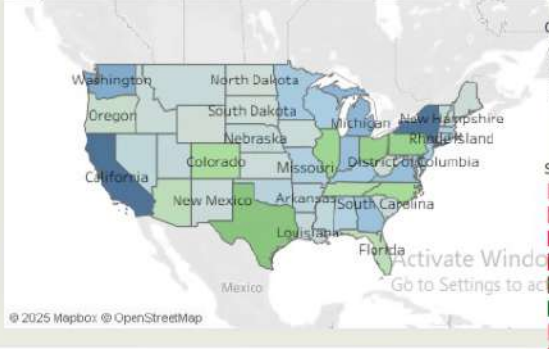
profit over time



Sales by Category and Sub_Category



State Wise Sales Map



Category

- Furniture
- Office Supplies
- Technology

Sub-Category

- Accessories
- Appliances
- Art
- Binders
- Bookcases
- Chairs
- Copiers
- Desks