





## Program Timeline

Your Nanodegree program will be an epic adventure. Each week, you'll learn and apply new skills, and you'll share successes and challenges with your learning community. Whatever your pace or daily schedule along the way, use the timeline below as a tool to make sure you stay on track with your cohort and cross the finish line to graduation. We can't wait to see where your adventure takes you!

Tasks listed should be completed by the end of each week except for **project submissions**, which are due on the **Monday of the week** that they're listed in. Links will take you to the Nanodegree program to tackle the tasks!

Click [here](#) to download this timeline, and [here](#) to see how to mark tasks as completed.

Week	What to work on
Enrollment and Intro Project: Hello World!	
Week 0	<ul style="list-style-type: none"><li> Enroll!</li><li> Watch the <a href="#">welcome video</a></li><li><input type="checkbox"/> Complete the <a href="#">Readiness Assessment</a></li><li><input type="checkbox"/> Go through your <a href="#">Nanodegree Orientation</a></li><li><input type="checkbox"/> Complete <a href="#">Lesson 1</a> and <a href="#">Lesson 1 Practice</a> of <a href="#">Intro to HTML &amp; CSS</a></li></ul>
Week 1	<ul style="list-style-type: none"><li><input type="checkbox"/> Finish Intro to HTML &amp; CSS</li><li> Finish <a href="#">Intro Project: HTML5 Hello World</a></li></ul>
Project 1: Make a Portfolio Page	
Week 2	<ul style="list-style-type: none"><li> <b>Submit Intro Project</b></li><li><input type="checkbox"/> Complete <a href="#">Responsive Web Design Fundamentals</a> through Lesson 3</li></ul>
Week 3	<ul style="list-style-type: none"><li><input type="checkbox"/> Finish Responsive Web Design Fundamentals</li><li><input type="checkbox"/> Complete <a href="#">Responsive Images</a> through Lesson 2</li></ul>
Week 4	<ul style="list-style-type: none"><li><input type="checkbox"/> Finish Responsive Images</li></ul>
Week 5	<ul style="list-style-type: none"><li><input type="checkbox"/> Finish <a href="#">Project 1: Make a Portfolio Page</a></li></ul>
Project 2: Interactive Resume	
Week 6	<ul style="list-style-type: none"><li><input type="checkbox"/> <b>Submit Project 1</b></li><li><input type="checkbox"/> Complete <a href="#">Using Git and GitHub</a></li><li><input type="checkbox"/> Complete <a href="#">JavaScript Basics</a> through Problem Set 1</li></ul>
Week 7	<ul style="list-style-type: none"><li><input type="checkbox"/> Finish JavaScript Basics</li><li><input type="checkbox"/> Complete <a href="#">Intro to jQuery</a></li></ul>

Week 8	<input type="checkbox"/> Start <a href="#">Project 2: Interactive Resume</a>
Week 9	<input type="checkbox"/> Finish Project 2
<b>Project 3: Classic Arcade Game Clone</b>	
Week 10	<input type="checkbox"/> <b>Submit Project 2</b> <input type="checkbox"/> Finish <a href="#">Object Oriented JavaScript</a> through Prototype Chains
Week 11	<input type="checkbox"/> Finish Object Oriented JavaScript through Prototypal Classes
Week 12	<input type="checkbox"/> Finish Object Oriented JavaScript
Week 13	<input type="checkbox"/> Finish <a href="#">HTML5 Canvas</a> <input type="checkbox"/> Start <a href="#">Project 3: Classic Arcade Game Clone</a>
Week 14	<input type="checkbox"/> Continue Project 3
Week 15	<input type="checkbox"/> Finish Project 3
<b>Project 4: Website Optimization</b>	
Week 16	<input type="checkbox"/> <b>Submit Project 3</b> <input type="checkbox"/> Complete <a href="#">Web Performance Optimization</a> through Lesson 1
Week 17	<input type="checkbox"/> Finish Web Performance Optimization
Week 18	<input type="checkbox"/> Start <a href="#">Project 4: Website Optimization</a>
Week 19	<input type="checkbox"/> Finish Project 4
<b>Project 5: Neighborhood Map Project</b>	
Week 20	<input type="checkbox"/> <b>Submit Project 4</b> <input type="checkbox"/> Finish <a href="#">Intro to AJAX</a> through Requests and APIs
Week 21	<input type="checkbox"/> Finish Intro to AJAX <input type="checkbox"/> Finish <a href="#">JavaScript Design Patterns</a> through Refactoring with Separation of Concerns
Week 22	<input type="checkbox"/> Finish JavaScript Design Patterns through Using an Organizational Library
Week 23	<input type="checkbox"/> Finish JavaScript Design Patterns <input type="checkbox"/> Start <a href="#">Project 5: Neighborhood Map Project</a>
Week 24	<input type="checkbox"/> Continue Project 5
Week 25	<input type="checkbox"/> Continue Project 5
Week 26	<input type="checkbox"/> Finish Project 5
<b>Project 6: Feed Reader Testing</b>	
Week 27	<input type="checkbox"/> <b>Submit Project 5</b> <input type="checkbox"/> Finish <a href="#">JavaScript Testing</a> through Lesson 1
Week 28	<input type="checkbox"/> Continue learning JavaScript Testing
Week 29	<input type="checkbox"/> Finish JavaScript Testing <input type="checkbox"/> Start <a href="#">Project 6: Feed Reader Testing</a>
Week 30	<input type="checkbox"/> Continue Project 6
Week 31	<input type="checkbox"/> Finish Project 6

Week 32	<div> <div></div> <b>Submit Project 6</b> </div> <div> <div></div> Continue working on projects that need to be resubmitted </div>
Week 33	<div> <div></div> Polish your resume and complete career prep </div>
Week 34	<div> <div></div> <b>Graduate!</b> </div>