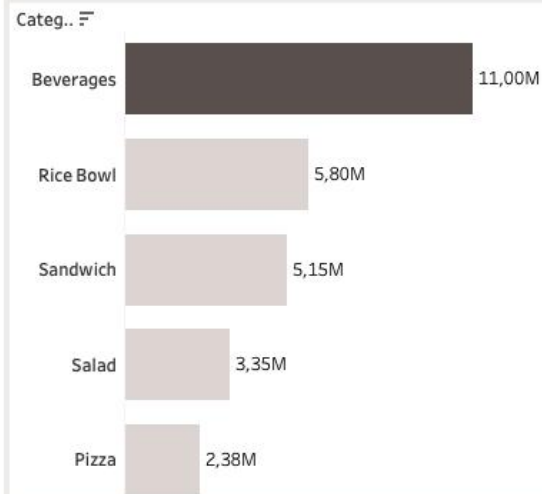


2022 MEAL DELIVERY COMPANY DASHBOARD

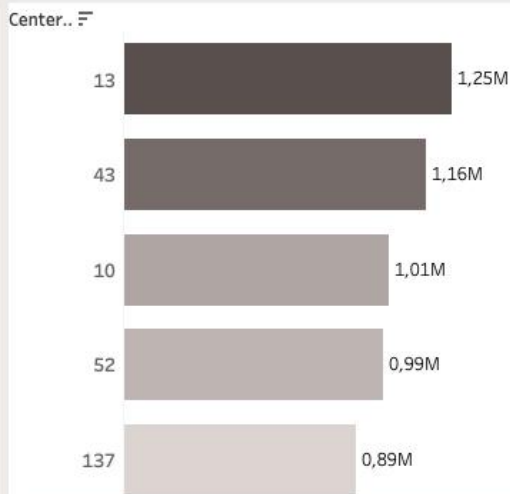
Select Year Top N



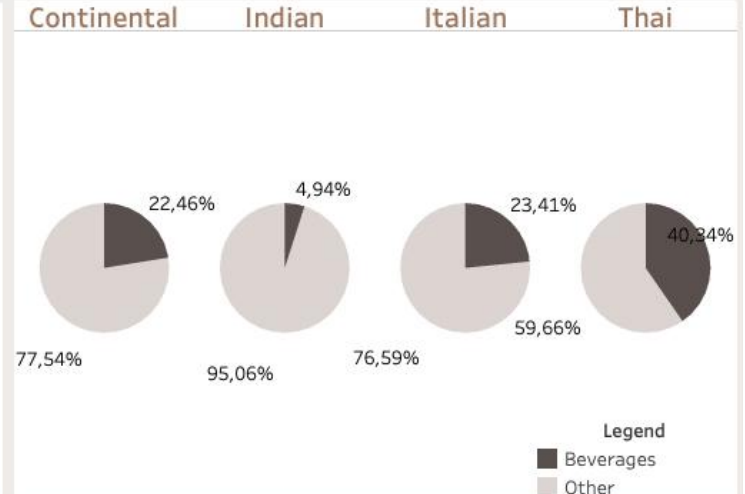
TOP 5 CATEGORIES BY ORDER



TOP 5 CENTER BY ORDERS



CONTRIBUTION OF BEVARAGES



OPERATIONAL AREA OF THE STORE



NUMBER OF ORDER BY EMAIL FOR PROMOTION

Emailer For Promotion	Avg. Num Orders	% of Total Num Email along Table (Down)
0	222.9	27,32%
1	593.0	72,68%

NUMBER OF ORDER BY HOME PAGE FEATURED

Homepage Featured	Avg. Num Orders	% of Total Num Homepage along Homepage Featured
0	216.0	28,74%
1	535.8	71,26%