

Dashboard Sales

Product Category Name

Todos


Color Name

Todos

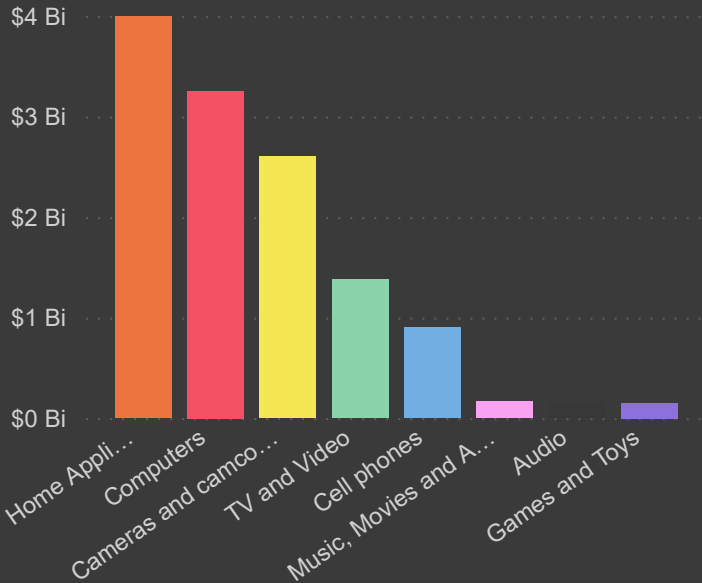
Brand Name

Todos

Top five Sales Quantity per Color Name



Sales amount per Product Category Name



\$12,62 Bi

Sales amount

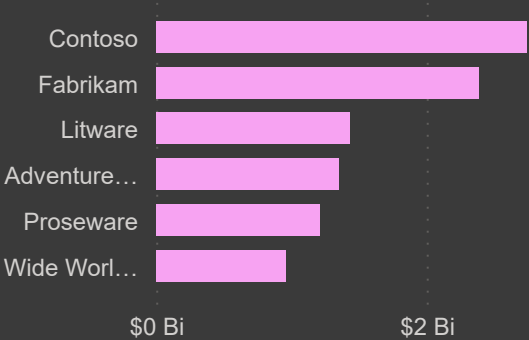
\$3,7 Mil

Average Sales Billing

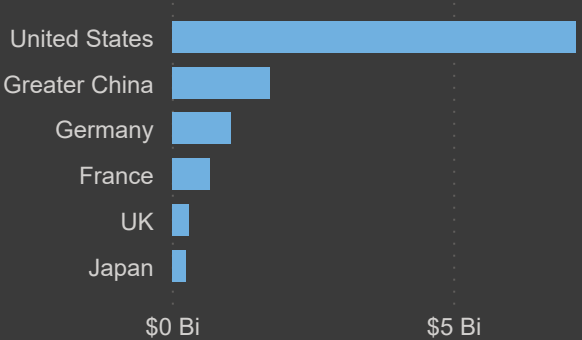
R\$ 5,36 Bi

General Cost

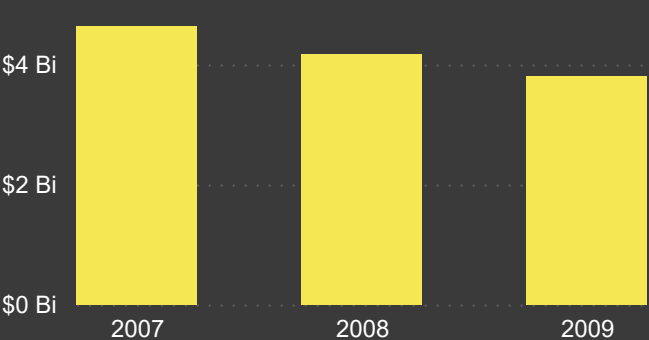
Sales Amount per Brand Name



Sales amount per Sales Territory Country



Sales amount per Year

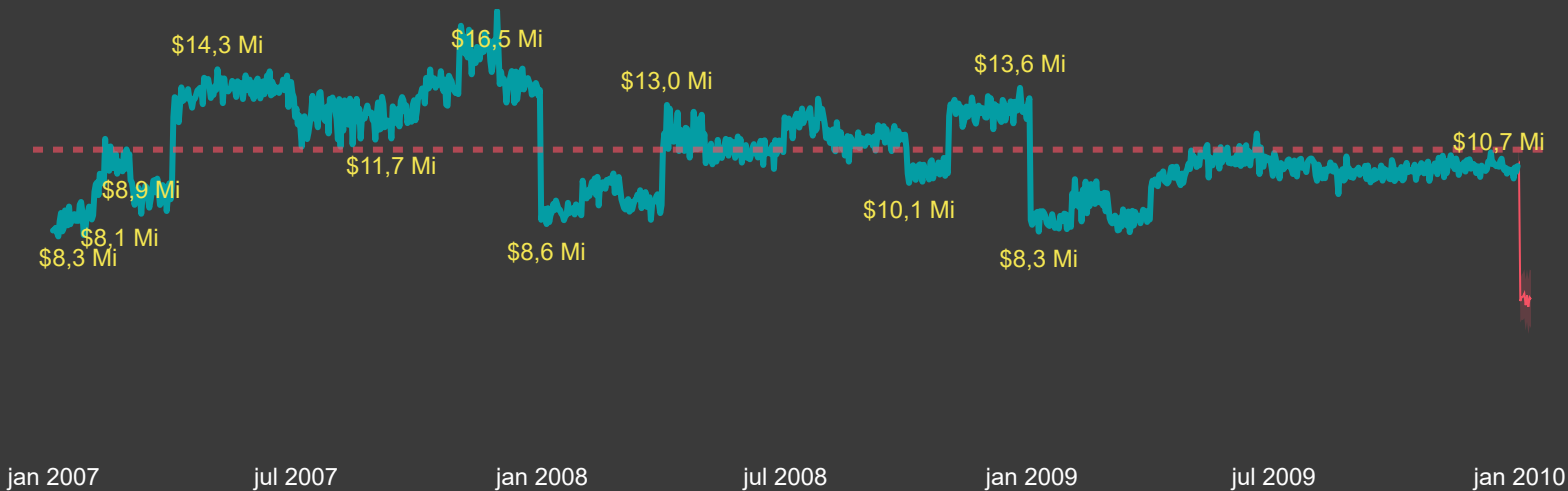


Dashboard Sales by Location

Region Country Name

Todos

Sales Amount per Date



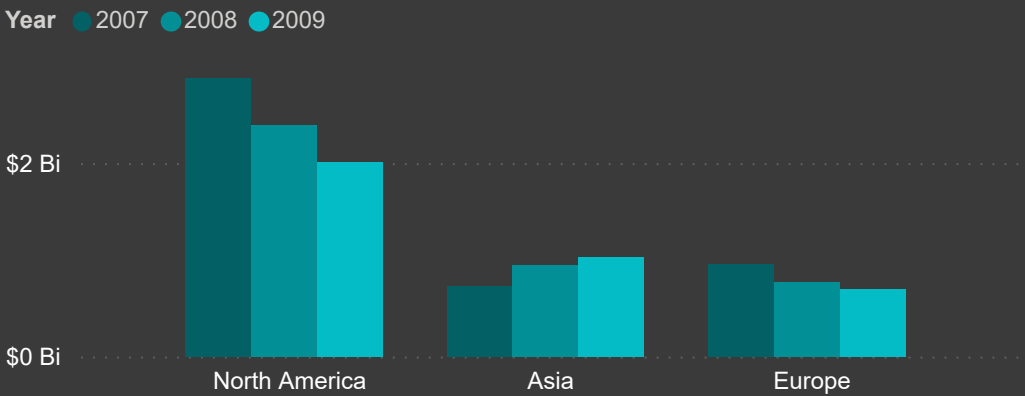
\$413,85 Mil

Sales Amount MAX

\$3,8

Sales Amount MIN

Sales Amount per Continent Name and Year



Sales Amount per Region Country Name



Dashboard Sales by Month

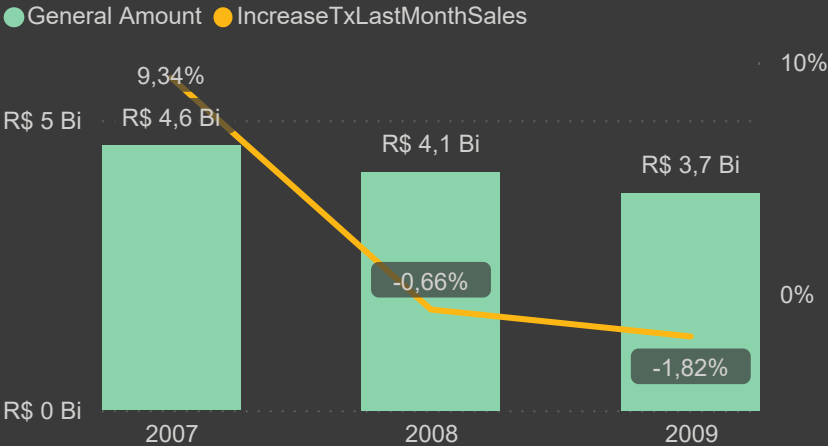
Month

Todos

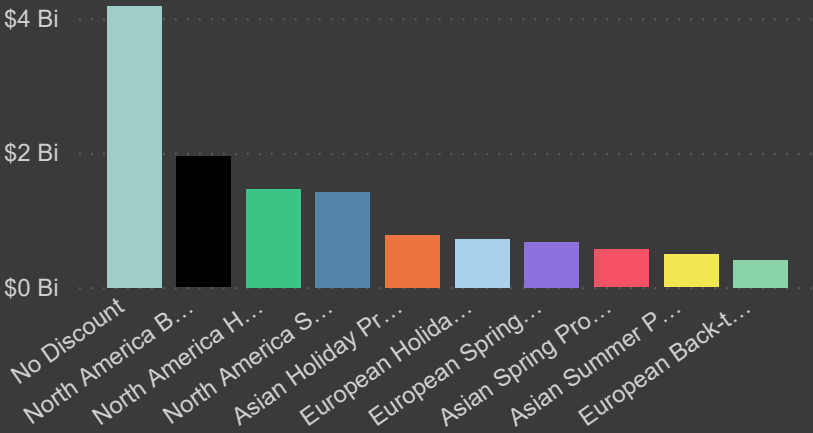
Year

Todos

General Amount and Increase Taxa Last Month Sales per Year



Sales Quantity per Promotion Name



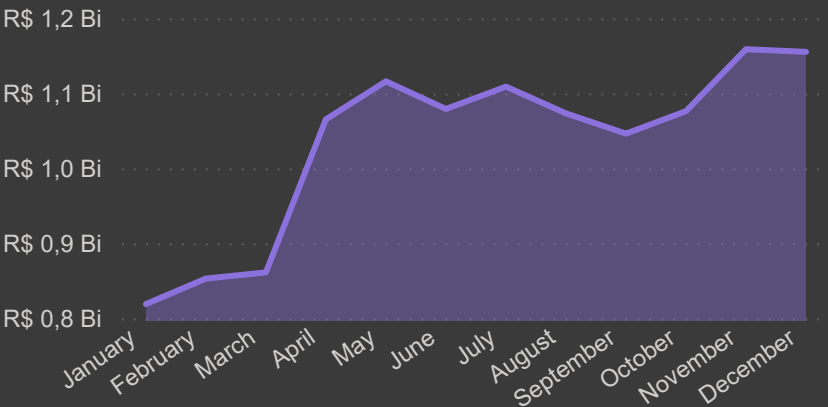
718

Number of Descriptions Of Product

\$53,32 Mi

Orders Sold

General Value per month



Sales per Month

Ano	Mês	Sales Amount	Last Month Sales	Increase Tax Last Month Sales
2007	janeiro	\$269.835.263,2337		
2007	fevereiro	\$298.215.968,3498	269.835.263,23	9,52%
2007	março	\$300.486.926,9015	298.215.968,35	0,76%
2007	abril	\$400.160.331,5966	300.486.926,90	24,91%
2007	maio	\$423.429.127,7894	400.160.331,60	5,50%
2007	junho	\$409.797.545,5526	423.429.127,79	-3,33%
2007	julho	\$389.617.372,2722	409.797.545,55	-5,18%
2007	agosto	\$388.429.827,1124	389.617.372,27	-0,31%
2007	setembro	\$379.144.599,5604	388.429.827,11	-2,45%
2007	outubro	\$423.213.240,8428	379.144.599,56	10,41%
Total		\$12.413.657.608,8876	12.082.923.195,43	2,66%