



Relatório de Vendas

Selecione a data:

01/09/2013



01/12/2014



118,73 Mi

Total de Vendas

1 Mi

Unidades Vendidas

9,21 Mi

Total de Desconto

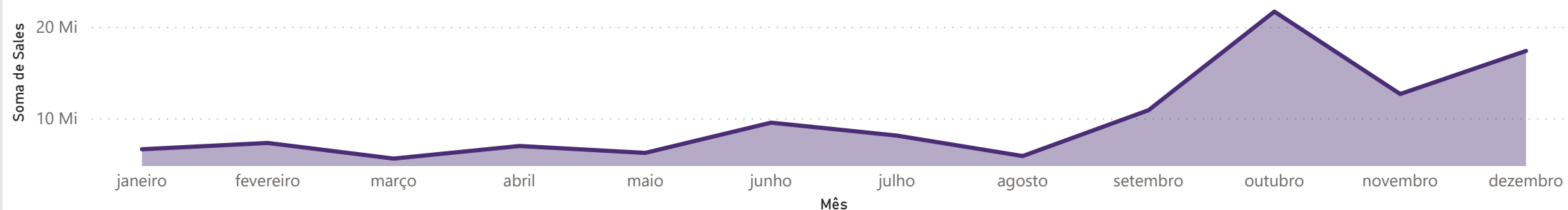
16,89 Mi

Soma de Profit

101,83 Mi

Total de COGS

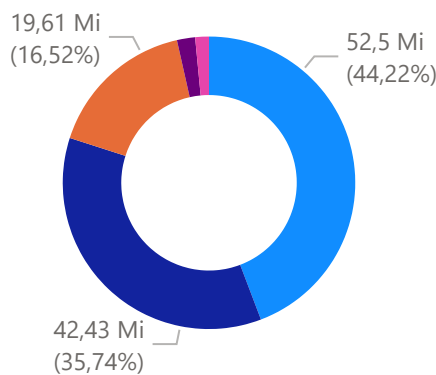
Total de Vendas por Mês



Vendas x Segmento

Bar Chart

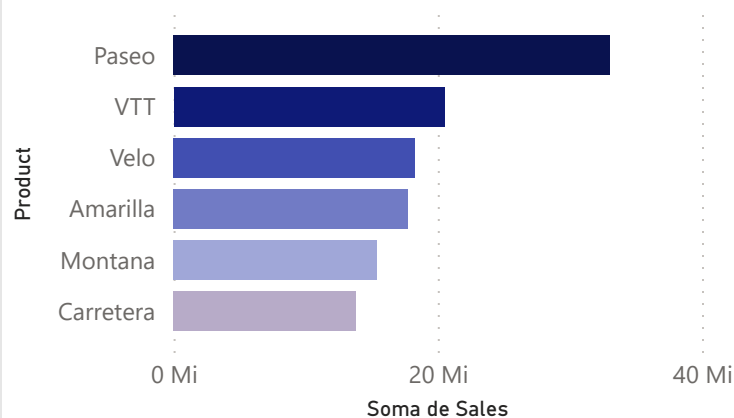
Pie Chart



Segment

- GOVERNME...
- SMALL BUSI...
- ENTERPRISE
- MIDMARKET
- CHANNEL P...

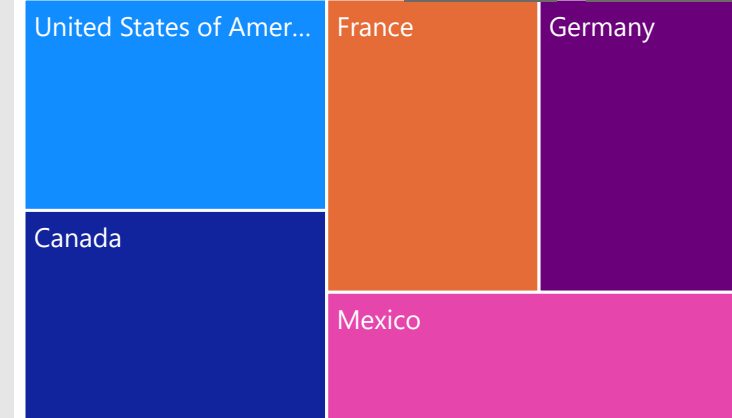
Vendas x Produto



Vendas x País

Treemap

Map Chart





Relatório de Lucro Detalhado

2013

2014

Ano

2014

Country

Soma de Profit
16.893.702,26

2013
3.878.464,51

2014
13.015.237,75

Canada
2.725.557,11

France
2.969.688,61

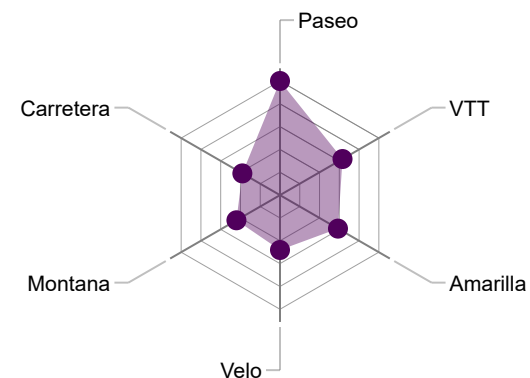
Germany
2.562.169,35

Mexico
2.314.852,85

United States of Ameri...
2.442.969,84

Lucro x Produto

● Soma de Profit



Lucro x Segmento

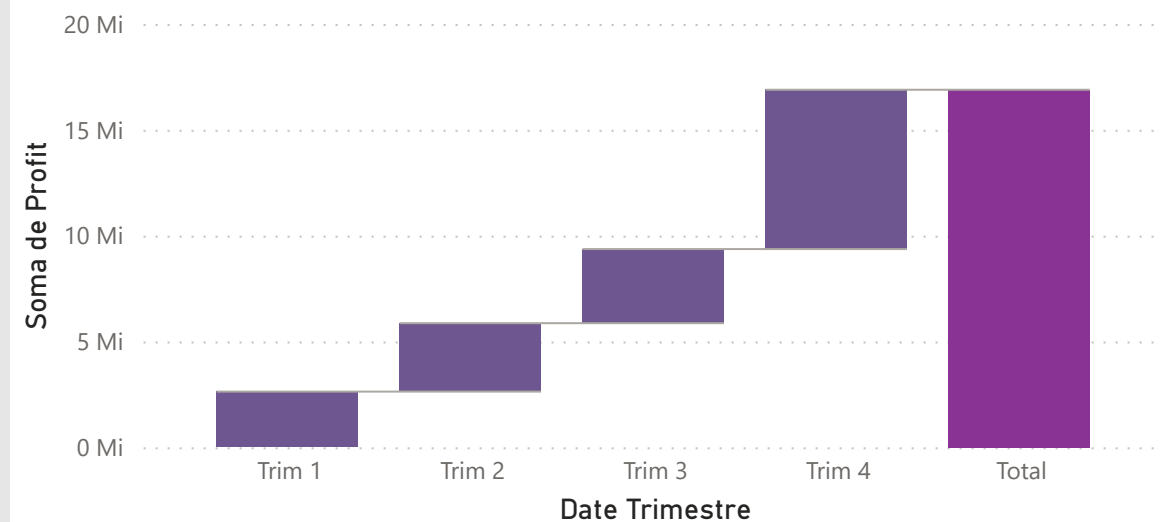
GOVERNMENT

SMALL BU...

CHAN...

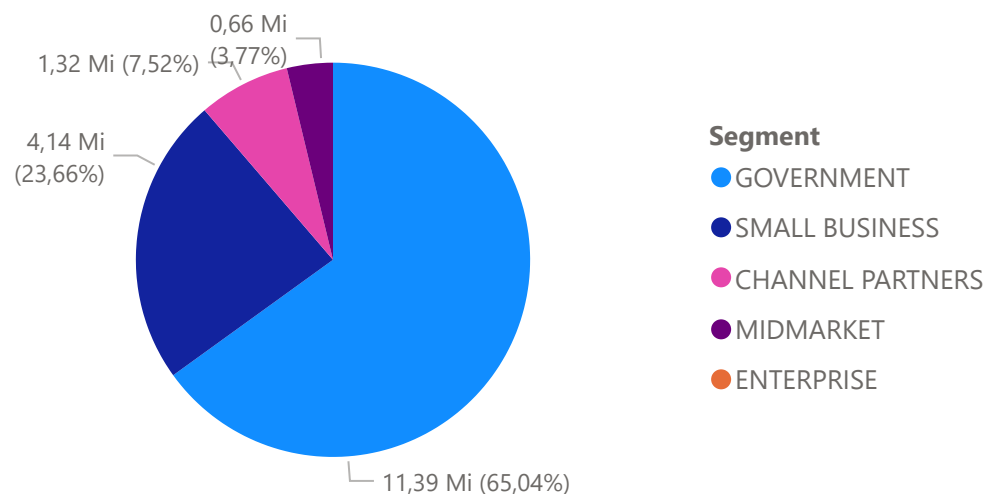
Lucro x Trimestre

● Aumentar ● Diminuir ● Total



Distribuição de Lucro, Vendas e Unidades vendidas por país e segmento

Soma de Profit por Segment



Total de Vendas e Unidades vendidas X País



Lucro X País

