

Sales Performance Dashboard

Qtr 1

Qtr 2

Qtr 3

Qtr 4

All



336

No. of Customer's

438K

Sum of Amount


37K

Sum of Profit

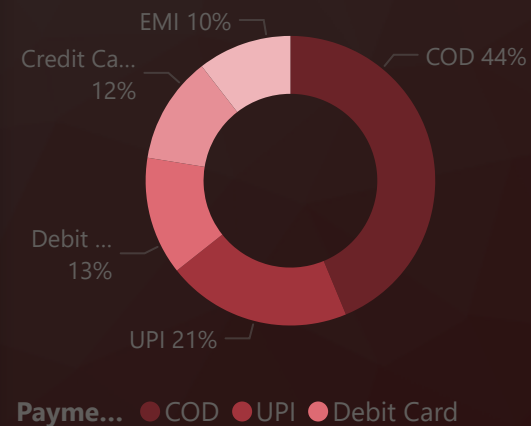
121K

Sum of AOV

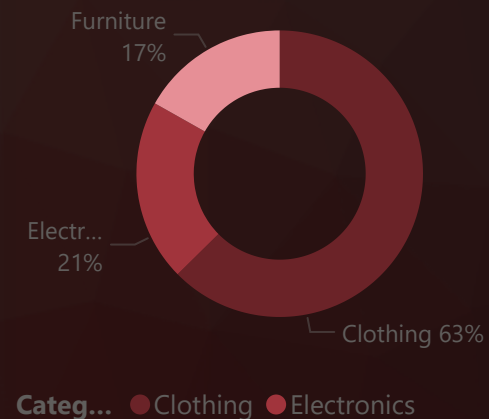
Profit by Category



Most Payment Mode



Sum of Quantity by Category



Top Profitable State



Sum of Profit by Month

