

XXXXXXX

LOT

RT-044

REF



Non  
Vented Mask =



Fisher & Paykel Healthcare  
Adult, single use, NIV mask



Nose

3

2

1

Chin



Size Chart  
Instructions

1



Locate mask  
with chin



2



Locate headgear  
Over Head



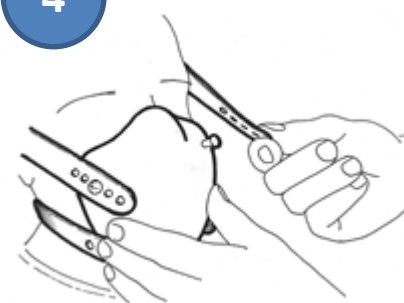
3



Adjust  
Lower Straps



4



Adjust  
Upper Straps



1



Adult, Single Use,  
Non Vented - NIV Mask

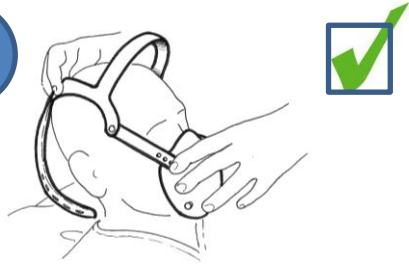
REF

RT-044

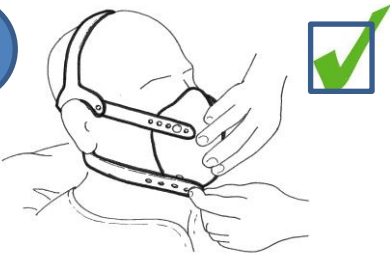
LOT

XXXXXXX

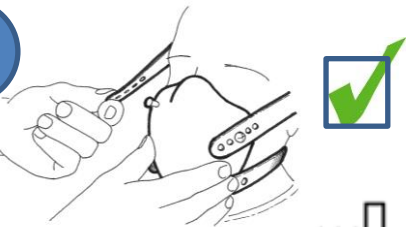
2



3



4



Fisher &amp; Paykel Healthcare

5° C



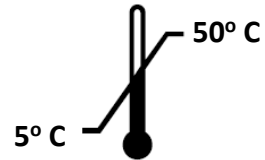
50° C

TOP

Adult, Single Use, Non Vented - NIV Mask

**REF** RT-044

**LOT** XXXXXXXX



Non Vented Mask =




Fisher & Paykel Healthcare



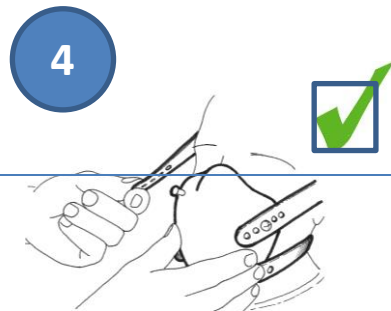
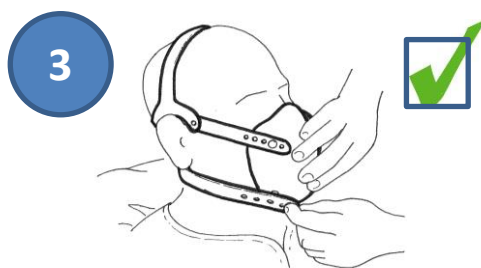
BTM

Nose



Chin

TOP



BTM



REF

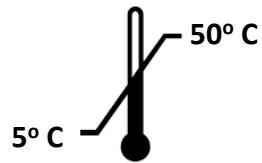
RT-044

LOT

XXXXXXX



**Adult, Single Use,  
Non Vented - NIV Mask**



**Non Vented Mask =**



Size Chart  
Instructions



Fisher & Paykel Healthcare

2



Locate mask  
with chin



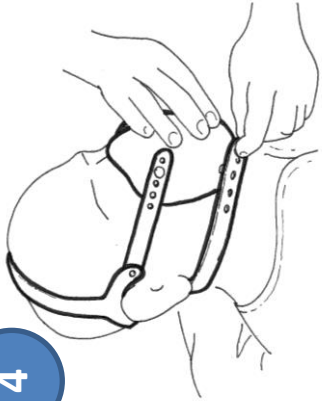
3



Locate headgear  
Over Head



4



Adjust  
Lower Straps



5



Adjust  
Upper Straps




1


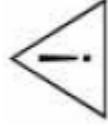


Adult, single use, NIV mask

Size Chart  
Instructions



Non  
Vented Mask =



REF RT-044


LOT XXXXXX



Size Chart  
Instructions



Nose



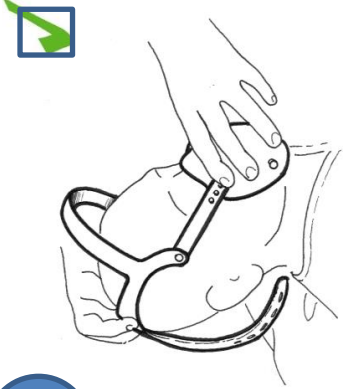
Chin

2



✓ Locate mask  
with chin

3



✓ Locate headgear  
Over Head



4



✓ Adjust  
Lower Straps

5



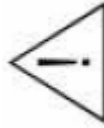
✓ Adjust  
Upper Straps



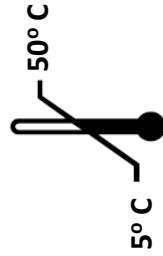
1

Size Chart  
Instructions

Non  
Vented Mask =



Adult, single use, NIV mask



REF RT-044

LOT XXXXXXXX



Fisher & Paykel Healthcare

**Fisher & Paykel**  
HEALTHCARE

