

Intro to Java Week 3 Coding Assignment

Points possible: 70

Category	Criteria	% of Grade
Functionality	Does the code work?	25
Organization	Is the code clean and organized? Proper use of white space, syntax, and consistency are utilized. Names and comments are concise and clear.	25
Creativity	Student solved the problems presented in the assignment using creativity and out of the box thinking.	25
Completeness	All requirements of the assignment are complete.	25

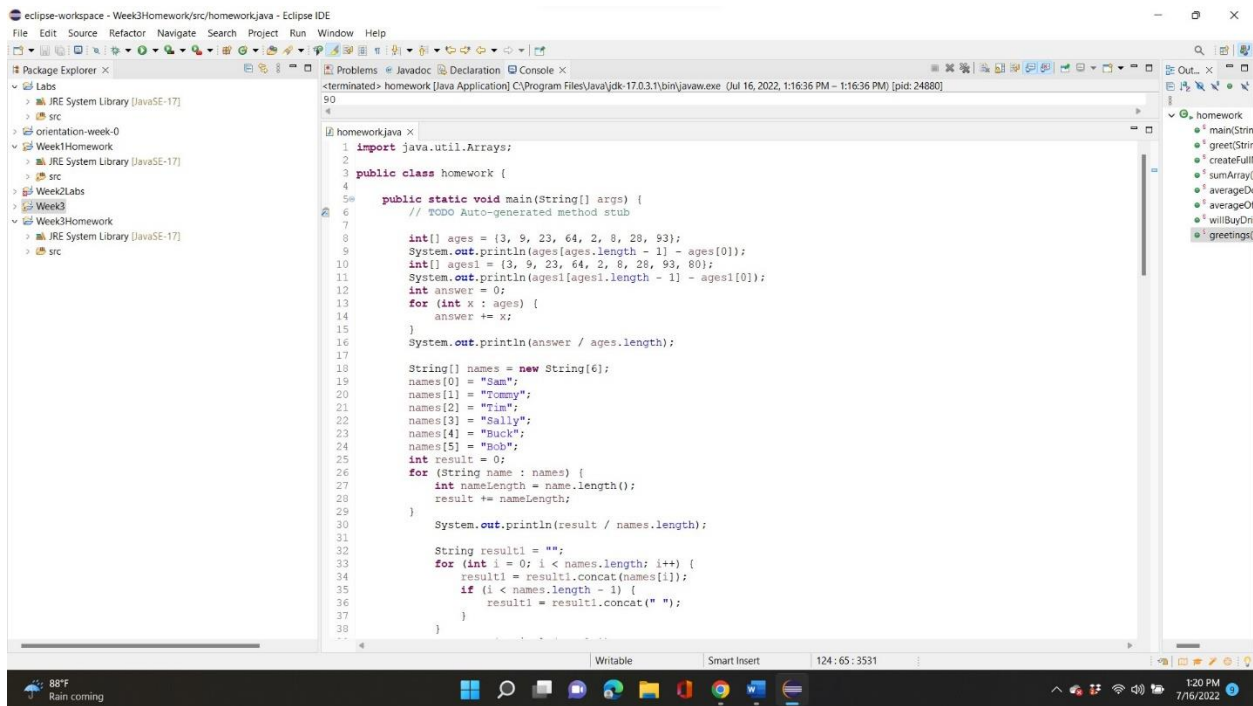
Instructions: In Eclipse, or an IDE of your choice, write the code that accomplishes the objectives listed below. Ensure that the code compiles and runs as directed. Take screenshots of the code and of the running program (make sure to get screenshots of all required functionality) and paste them in this document where instructed below. Create a new repository on GitHub for this week's assignments and push this document, with your Java project code, to the repository. Add the URL for this week's repository to this document where instructed and submit this document to your instructor when complete.

Coding Steps:

1. Create an array of int called ages that contains the following values: 3, 9, 23, 64, 2, 8, 28, 93.
 - a. Programmatically subtract the value of the first element in the array from the value in the last element of the array (i.e. do not use ages[7] in your code). Print the result to the console.
 - b. Add a new age to your array and repeat the step above to ensure it is dynamic (works for arrays of different lengths).
 - c. Use a loop to iterate through the array and calculate the average age. Print the result to the console.
2. Create an array of String called names that contains the following values: "Sam", "Tommy", "Tim", "Sally", "Buck", "Bob".
 - a. Use a loop to iterate through the array and calculate the average number of letters per name. Print the result to the console.
 - b. Use a loop to iterate through the array again and concatenate all the names together, separated by spaces, and print the result to the console.

3. How do you access the last element of any array?
4. How do you access the first element of any array?
5. Create a new array of int called nameLengths. Write a loop to iterate over the previously created names array and add the length of each name to the nameLengths array.
6. Write a loop to iterate over the nameLengths array and calculate the sum of all the elements in the array. Print the result to the console.
7. Write a method that takes a String, word, and an int, n, as arguments and returns the word concatenated to itself n number of times. (i.e. if I pass in "Hello" and 3, I would expect the method to return "HelloHelloHello").
8. Write a method that takes two Strings, firstName and lastName, and returns a full name (the full name should be the first and the last name as a String separated by a space).
9. Write a method that takes an array of int and returns true if the sum of all the ints in the array is greater than 100.
10. Write a method that takes an array of double and returns the average of all the elements in the array.
11. Write a method that takes two arrays of double and returns true if the average of the elements in the first array is greater than the average of the elements in the second array.
12. Write a method called willBuyDrink that takes a boolean isHotOutside, and a double moneyInPocket, and returns true if it is hot outside and if moneyInPocket is greater than 10.50.
13. Create a method of your own that solves a problem. In comments, write what the method does and why you created it.

Screenshots of Code:



```
<terminated> homework [Java Application] C:\Program Files\Java\jdk-17.0.3\bin\javaw.exe (Jul 16, 2022, 1:16:36 PM) [pid: 24880]
90
homework.java x
1 import java.util.Arrays;
2
3 public class homework {
4
5     // TODO Auto-generated method stub
6
7
8     int[] ages = {3, 9, 23, 64, 2, 8, 28, 93};
9     System.out.println(ages[ages.length - 1] - ages[0]);
10    int[] ages1 = {3, 9, 23, 64, 2, 8, 28, 93, 80};
11    System.out.println(ages1[ages1.length - 1] - ages1[0]);
12    int answer = 0;
13    for (int x : ages) {
14        answer += x;
15    }
16    System.out.println(answer / ages.length);
17
18    String[] names = new String[6];
19    names[0] = "Sam";
20    names[1] = "Tommy";
21    names[2] = "Tim";
22    names[3] = "Sally";
23    names[4] = "Buck";
24    names[5] = "Bob";
25    int result = 0;
26    for (String name : names) {
27        int nameLength = name.length();
28        result += nameLength;
29    }
30    System.out.println(result / names.length);
31
32    String result1 = "";
33    for (int i = 0; i < names.length; i++) {
34        result1 = result1.concat(names[i]);
35        if (i < names.length - 1) {
36            result1 = result1.concat(" ");
37        }
38    }
39 }
```

eclipse-workspace - Week3Homework/src/homeworkJava - Eclipse IDE

File Edit Source Refactor Navigate Search Project Run Window Help

Package Explorer x Problems x Javadoc Declaration Console x

src
orientation-week-0
Week1Homework
src
Week2Labs
Week3
Week3Homework
src

homeworkJava x

```
31 String result1 = "";
32 for (int i = 0; i < names.length; i++) {
33     result1 = result1.concat(names[i]);
34     if (i < names.length - 1) {
35         result1 = result1.concat(" ");
36     }
37 }
38 System.out.println(result1);
39
40
41 System.out.println(names[names.length - 1]);
42 System.out.println(names[0]);
43
44 int[] nameLengths = new int[names.length];
45 for (int i = 0; i < names.length; i++) {
46     nameLengths[i] = names[i].length();
47 }
48 System.out.println(Arrays.toString(nameLengths));
49 int sum = 0;
50 for (int nameLength : nameLengths) {
51     sum += nameLength;
52 }
53 System.out.println(sum);
54 System.out.println(greet("Hello", 3));
55 String firstName = "Lexi";
56 String lastName = "Stephens";
57 String fullName = createFullName(firstName, lastName);
58 System.out.println(fullName);
59 System.out.println(sumArray(ages));
60 double[] doubleArray = {60.5, 12.9, 54.1, 76.7, 3.4};
61 System.out.println(averageDouble(doubleArray));
62 double[] doubleArray2 = {49.7, 9.4, 21.3, 67.7, 1.2};
63 System.out.println(averageOfArrays(doubleArray, doubleArray2));
64 boolean isHotOutside = true;
65 double moneyInPocket = 15.75;
66 System.out.println(willBuyDrink(isHotOutside, moneyInPocket));
67 greetings("Lexi");
68 }
```

Writeable Smart Insert 124:65:3531 1:20 PM 7/16/2022

eclipse-workspace - Week3Homework/src/homeworkJava - Eclipse IDE

File Edit Source Refactor Navigate Search Project Run Window Help

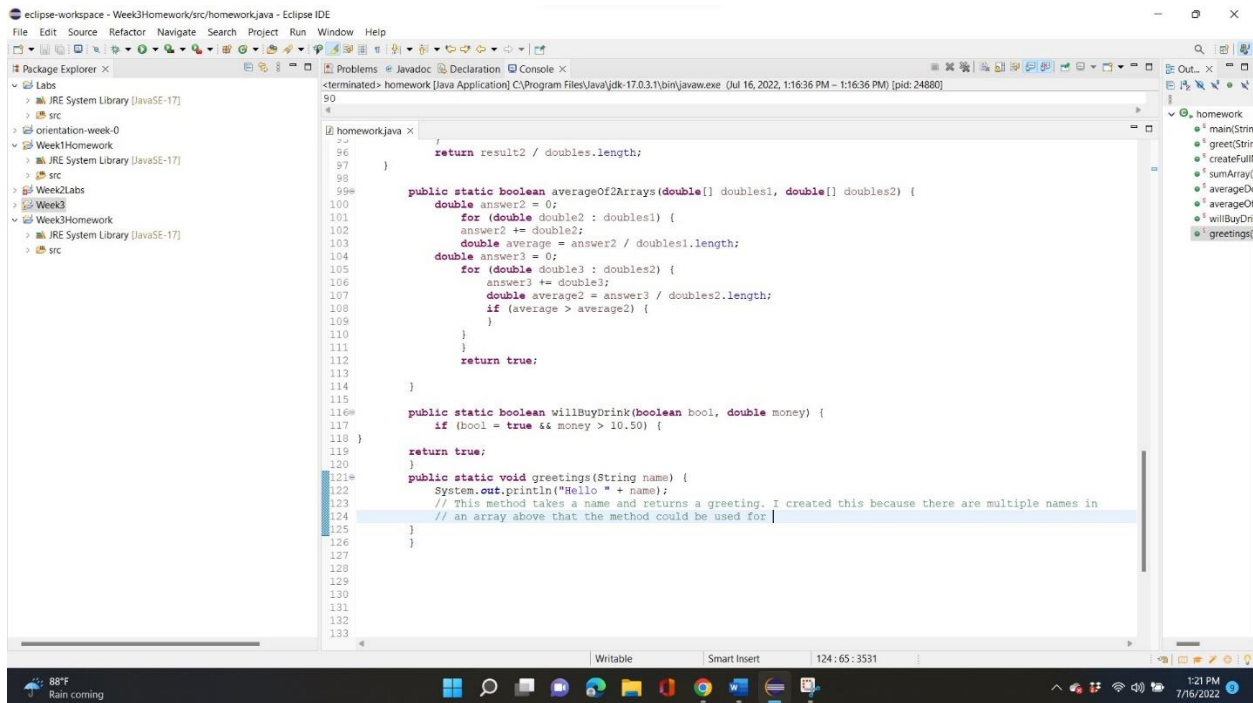
Package Explorer x Problems x Javadoc Declaration Console x

src
orientation-week-0
Week1Homework
src
Week2Labs
Week3
Week3Homework
src

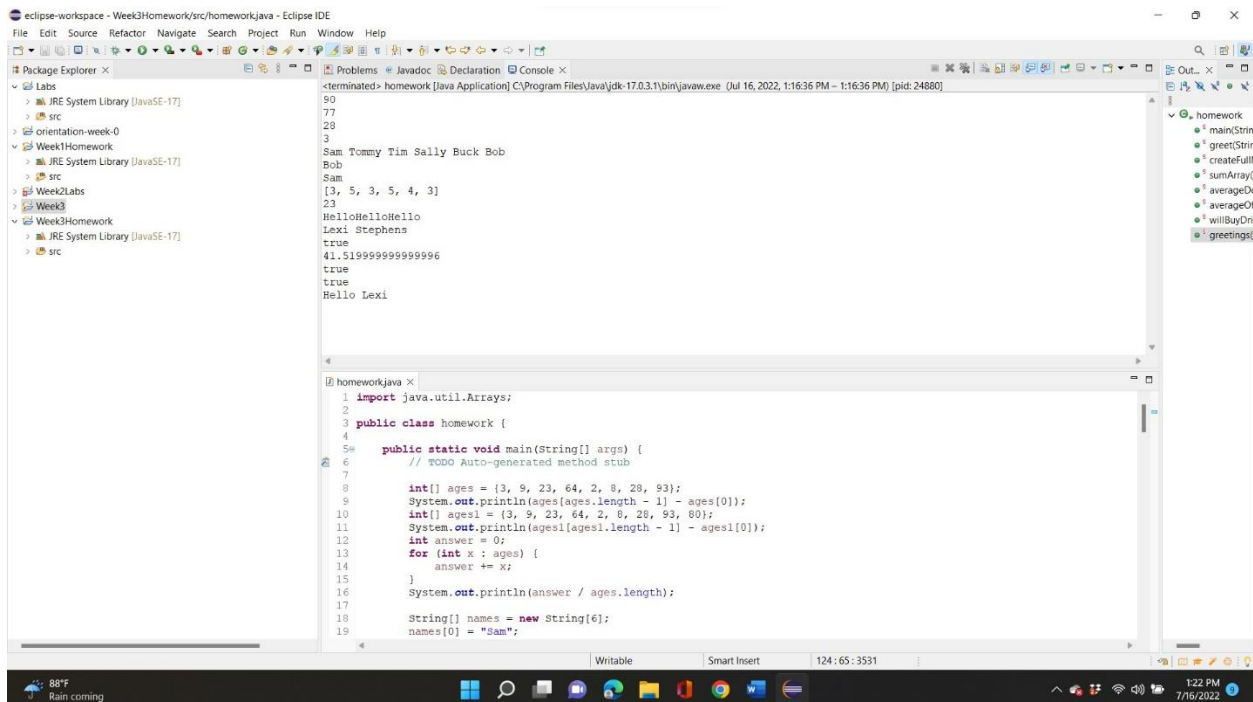
homeworkJava x

```
69
70 public static String greet(String str, int num) {
71     String result = "";
72     for (int i = 0; i < num; i++) {
73         result += str;
74     }
75     return result;
76 }
77
78 public static String createFullName(String x, String y) {
79     String fullName = x + " " + y;
80     return fullName;
81 }
82 public static boolean sumArray(int[] numbers) {
83     int sum = 0;
84     for (int number : numbers) {
85         sum += number;
86         if (sum > 100) {
87             return true;
88         }
89     }
90     return true;
91 }
92 public static double averageDouble(double[] doubles) {
93     double result2 = 0;
94     for (double double1 : doubles) {
95         result2 += double1;
96     }
97     return result2 / doubles.length;
98 }
99
100 public static boolean averageOf2Arrays(double[] doubles1, double[] doubles2) {
101     double answer2 = 0;
102     for (double double2 : doubles1) {
103         answer2 += double2;
104     }
105     double average = answer2 / doubles1.length;
106     double answer3 = 0;
107     for (double double3 : doubles2) {
108         answer3 += double3;
109     }
110 }
```

Writeable Smart Insert 124:65:3531 1:21 PM 7/16/2022



Screenshots of Running Application:



URL to GitHub Repository:

<https://github.com/leximay/Week3HW.git>

