



page 1



page 2



page 3



Female



Male

## Ethnicity

All

## Age Category

All

## Business Unit

All

## Country

All

## City

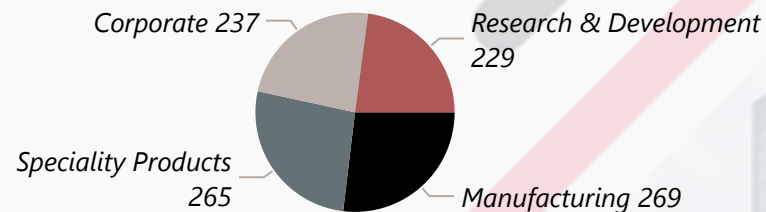
All

## Department

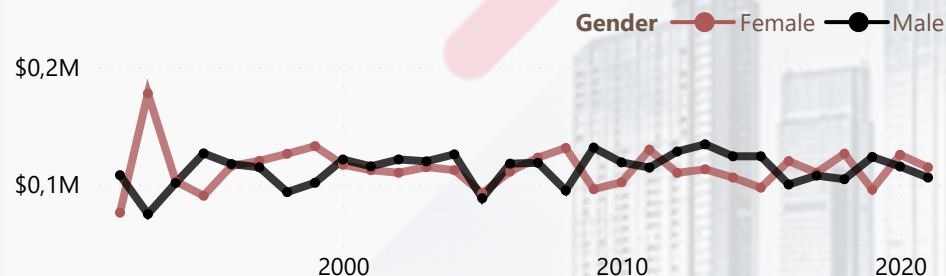
- ☐ Accounting
- ☐ Engineering
- ☐ Finance
- ☐ Human Resources
- ☐ IT
- ☐ Marketing

# Analysis of the company's structure

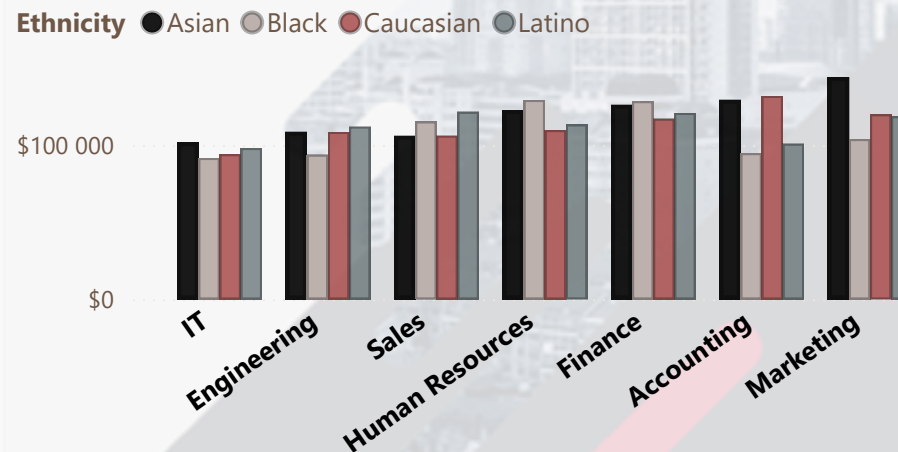
## Count of employees by Business Unit



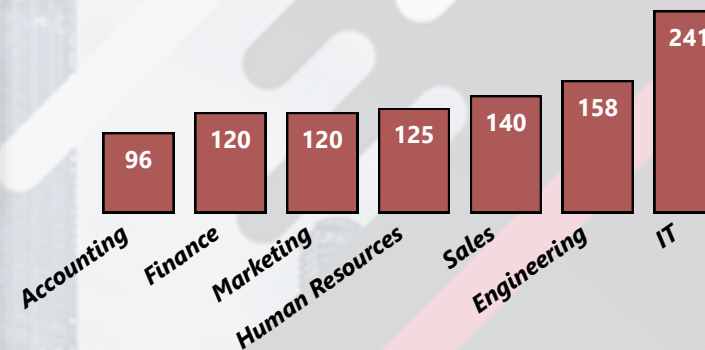
## Average of annual salary by Year and Gender



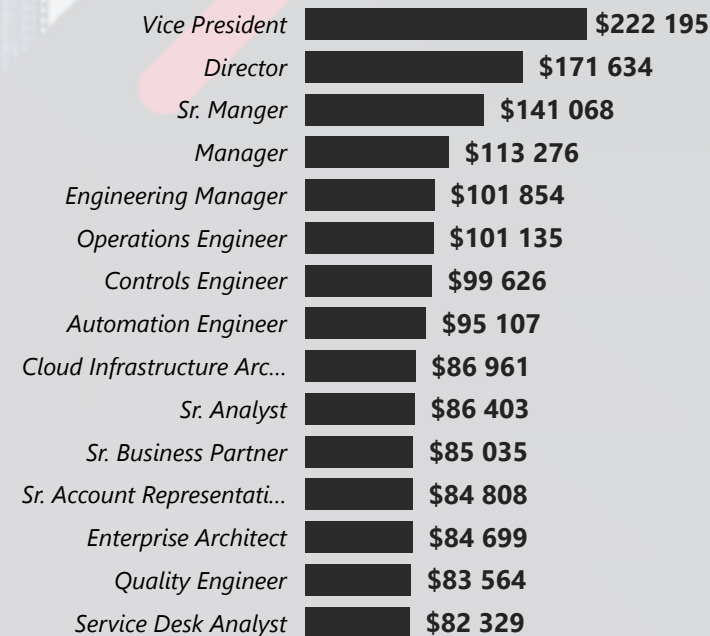
## Average of annual salary by Department and Ethnicity



## Count of employees by Department



## Average of annual salary by Job Title



Total count of employees

1000

Count of male

482

Count of female

518

Count of male and female

1000



page 1



page 2



page 3



Female



Male

Ethnicity

All

Age Category

All

Business Unit

All

Country

All

City

All

Department

- ☐ Accounting
- ☐ Engineering
- ☐ Finance
- ☐ Human Resources
- ☐ IT
- ☐ Marketing

# Analysis of the company's structure



Asian

Black

Caucasian

Latino

Youngest employee

25

Middle-aged employee

44


Oldest employee

65

Total count of employees

1000

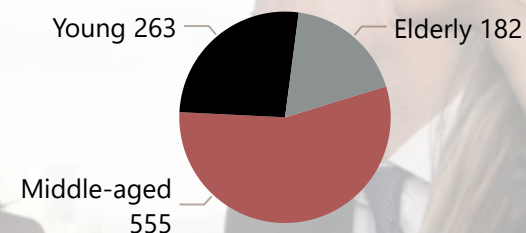
## Count of employees by Business Unit and Ethnicity



## Count of employees by Department and Ethnicity



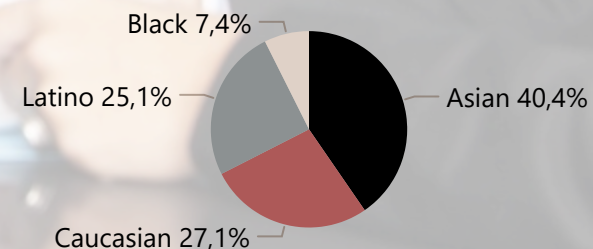
## Age Category



## Male : Female



## Count of employees by Ethnicity (%)



Count of male


482

Count of female

518

Count of male and female

1000



page 1



page 2



page 3



Female



Male

Ethnicity

All

Age Category

All

Business Unit

All

Department

All

Country, City

☐ Brazil

☐ Manaus

☐ Rio de Janeiro

☐ Sao Paulo

☐ China

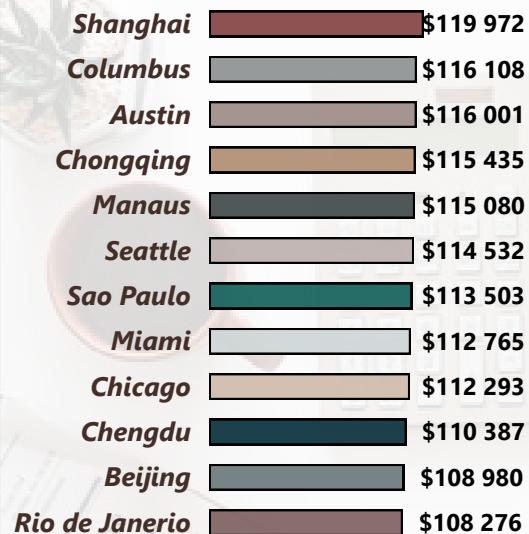
☐ Beijing

☐ Chengdu

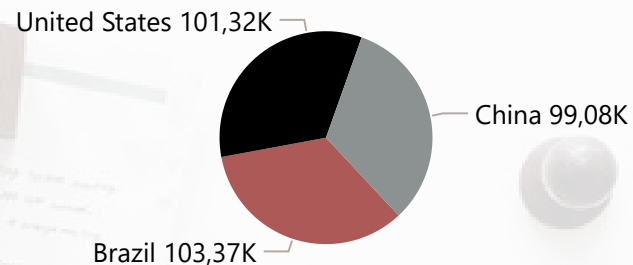
# Analysis of the company's structure



## Average annual salary by City



## Difference between MAX and MIN bonus



## Total Annual Salary by Countries



## Annual Salary by City/Country



## Bonus

9%

Total count of employees

1000

Count of male

482

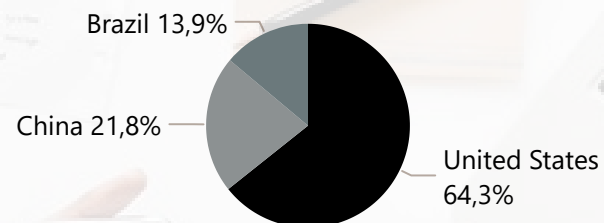
Count of female

518

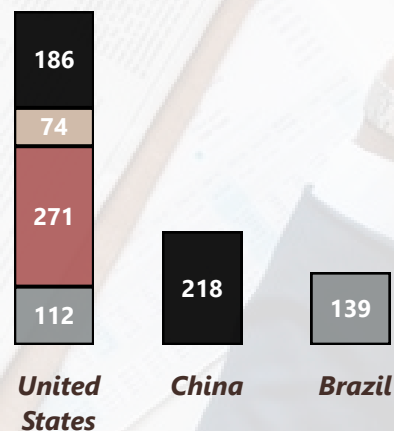
Count of male and female

1000

## Count of employees (%)



## Count of employees by Country and Ethnicity



## Average of Annual Salary by Country and City

