

Sales Report

1

2

3

Region

▼

All

▼

Country

▼

All

▼

Sales Channel

▼

All

▼

M.Campaign

▼

All

▼

Source

▼

All

▼

Product

▼

All

▼

Product ID

▼

All

▼

Customer Plan

▼

All

▼

Sales Rep

▼

All

▼

01.01.2022

31.12.2024

2022

2023

2024

1

2

3

4

5

6

7

8

9

10

11

12

Revenue

1,6M

+0%↑

Cost

\$1,3M

+0%↑

Profit

\$354,2K

+0%↑

Views

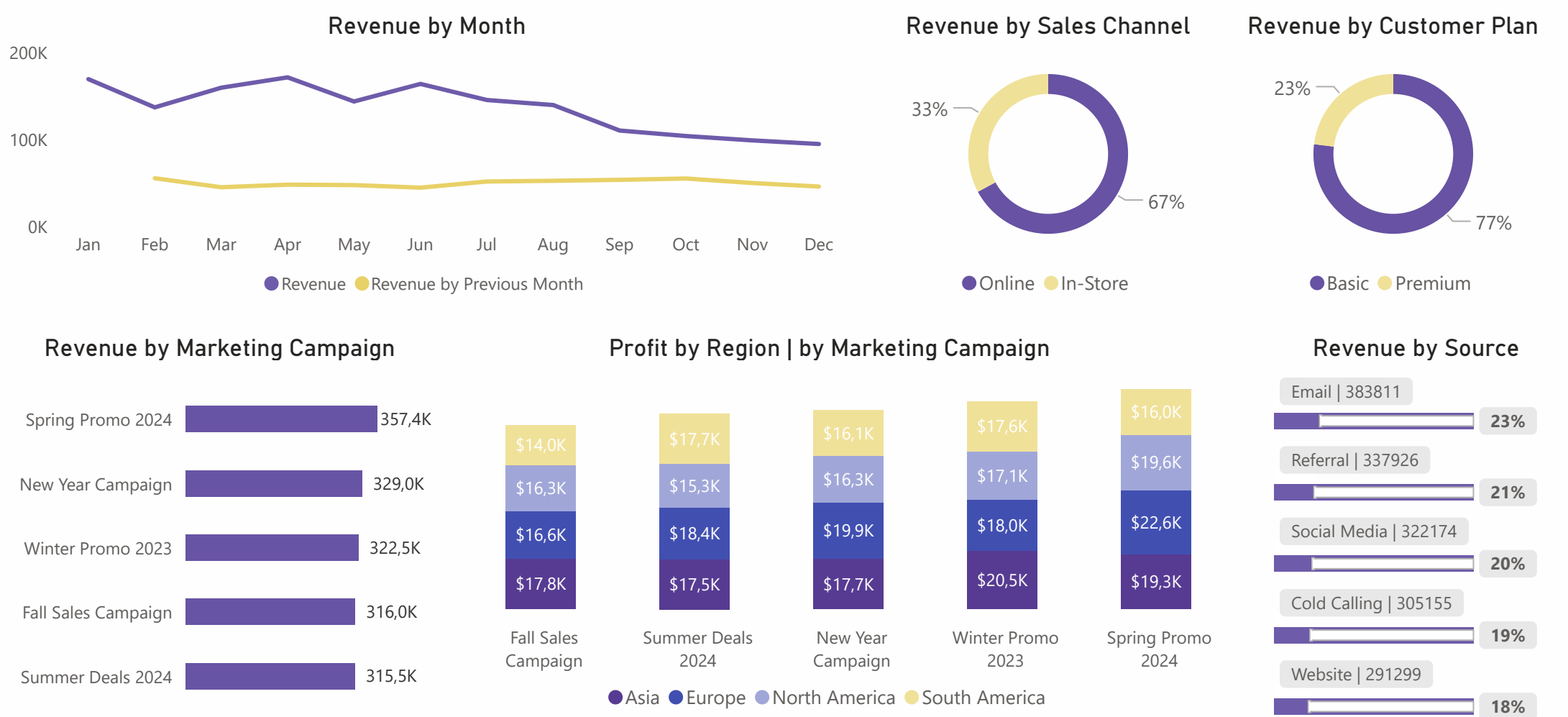
122K

+0%↑

Avg Conversion Rate

17

+0%↑



Sales Report

1

2

3

Region

All

Country

All

Sales Channel

All

M.Campaign

All

Source

All

Product

All

Product ID

All

Customer Plan

All

Sales Rep

All

01.01.2022

31.12.2024

2022

2023

2024

1

2

3

4

5

6

7

8

9

10

11

12

Revenue

1,6M

+0%↑

Cost

\$1,3M

+0%↑

Profit

\$354,2K

+0%↑

Views

122K

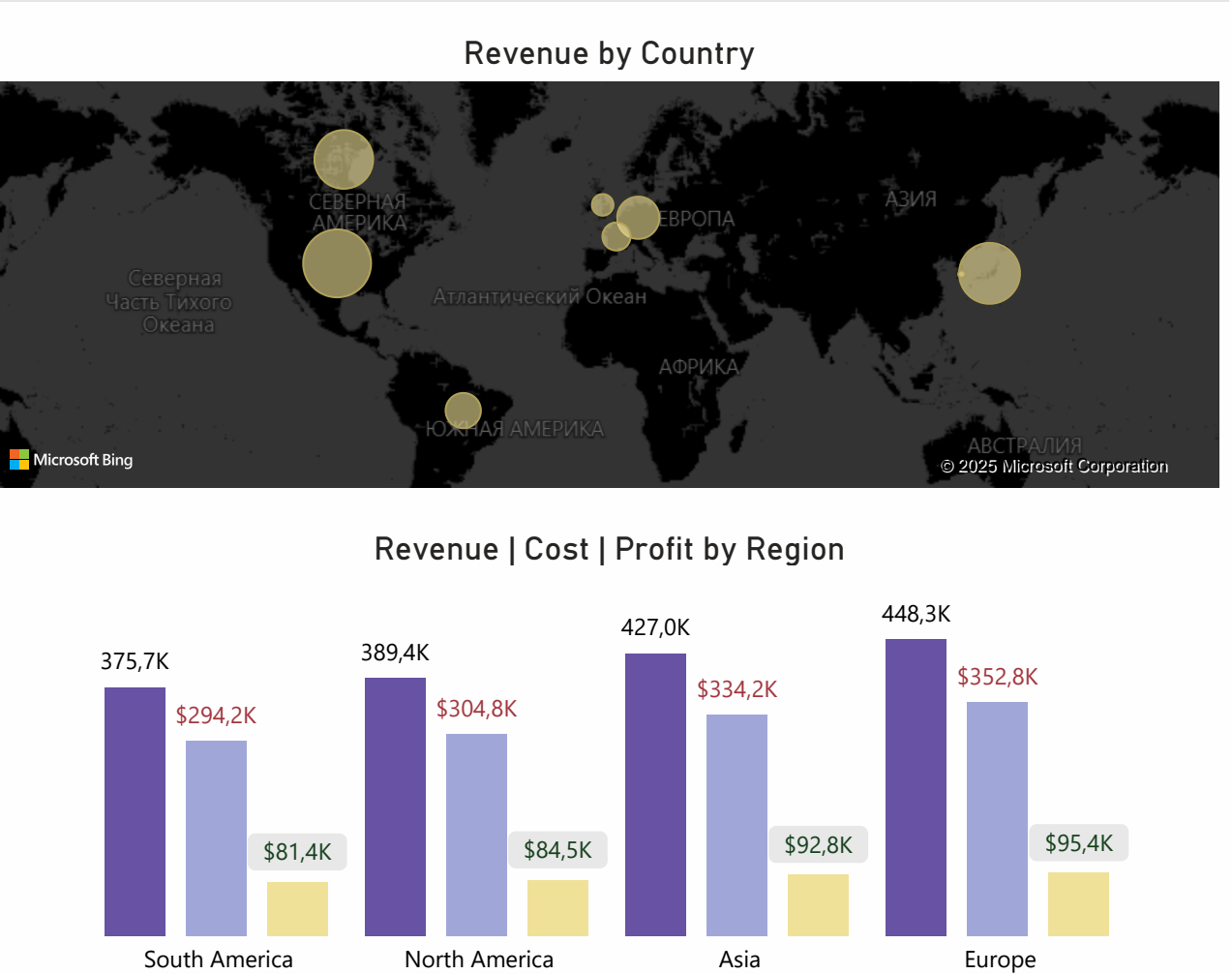
+0%↑

Avg Conversion Rate

17

+0%↑

Revenue & Sessions by Country				
Country		Sessions #1	Revenue	by month
	United States	3606	227,1K	
	Japan	3491	219,1K	
	Canada	3262	216,8K	
	Germany	3112	202,5K	
	Brazil	3105	198,1K	
	France	2850	194,5K	
	United Kingdom	2947	192,2K	
	South Korea	3040	190,0K	


















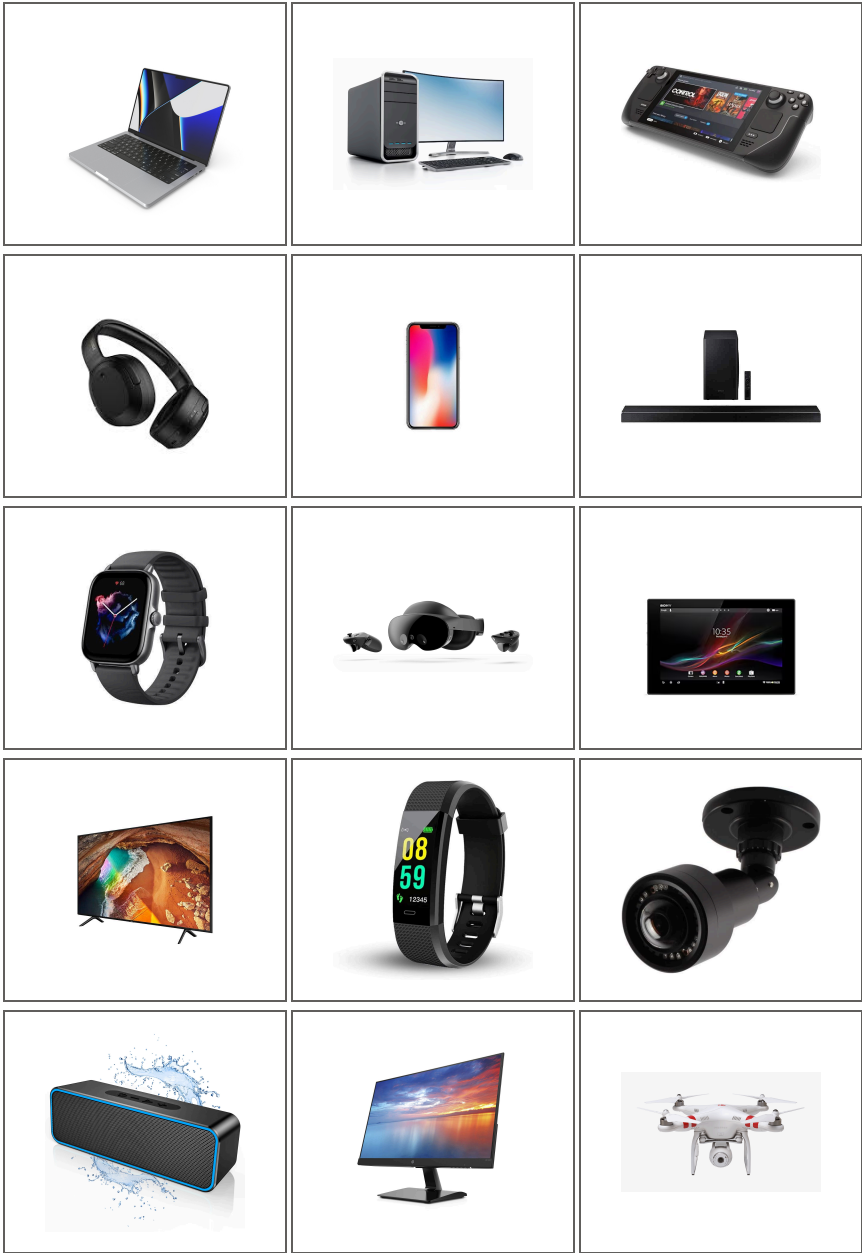
Sales Report



01.01.2022

31.12.2024

ID	Product Name	Product	Quantity	Avg Score	Invoice	Views	Revenue	Cost	Profit
1	Tablet Z		185	6/10	143	9158	112238,0	\$87 566,0	\$24 672,0
2	Smartwatch 3		133	5/10	118	7425	95560,0	\$74 259,0	\$21 301,0
3	Camera Pro S		84	6/10	121	7085	102124,0	\$81 712,0	\$20 412,0
4	Soundbar 360		172	5/10	137	8310	114361,0	\$88 475,0	\$25 886,0
5	Smartphone X		138	6/10	126	7420	101920,0	\$78 686,0	\$23 234,0
6	Smart TV QLED		78	6/10	139	8672	109857,0	\$85 589,0	\$24 268,0
7	Desktop PC Ultra		266	5/10	108	6427	96310,0	\$76 067,0	\$20 243,0
8	Gaming Console Z		234	6/10	159	9471	133862,0	\$105 313,0	\$28 549,0
9	VR Headset Pro		151	5/10	137	8010	116912,0	\$94 254,0	\$22 658,0
10	Headphones Plus		109	6/10	138	8672	110498,0	\$86 075,0	\$24 423,0
11	Fitness Tracker X		152	5/10	133	8187	110771,0	\$87 926,0	\$22 845,0
12	Monitor HD 24		271	5/10	145	8898	121927,0	\$96 988,0	\$24 939,0
13	Laptop Pro 14		98	5/10	123	7768	93769,0	\$71 873,0	\$21 896,0
14	Wireless Speaker		123	5/10	134	8051	107347,0	\$83 575,0	\$23 772,0
15	Drone Vision		261	5/10	139	8467	112909,0	\$87 806,0	\$25 103,0



1


2


3


2022


2023

2024

Revenue
1,6M
+0%↑

Cost
\$1,3M
+0%↑

Profit
\$354,2K
+0%↑

Views
122K
+0%↑

Conversion
17
+0%↑