

# Locust Test Report

During: 14/09/2021, 13:11:51 - 14/09/2021, 13:41:51

Target Host: http://falcon.nims.go.jp/superconductorsdl

Script: locustfile\_java.py

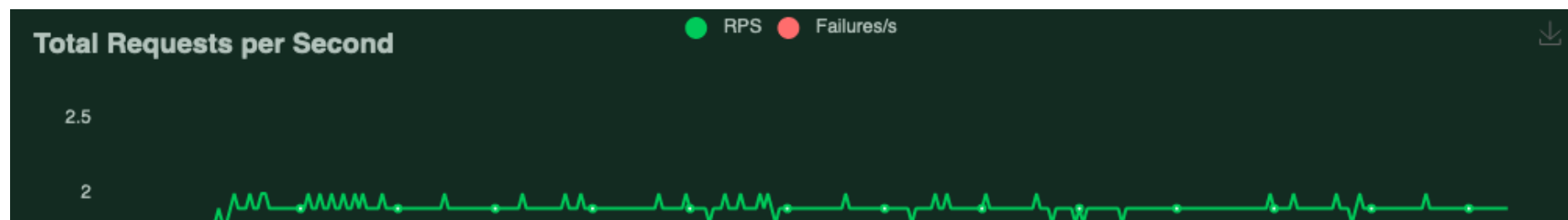
## Request Statistics

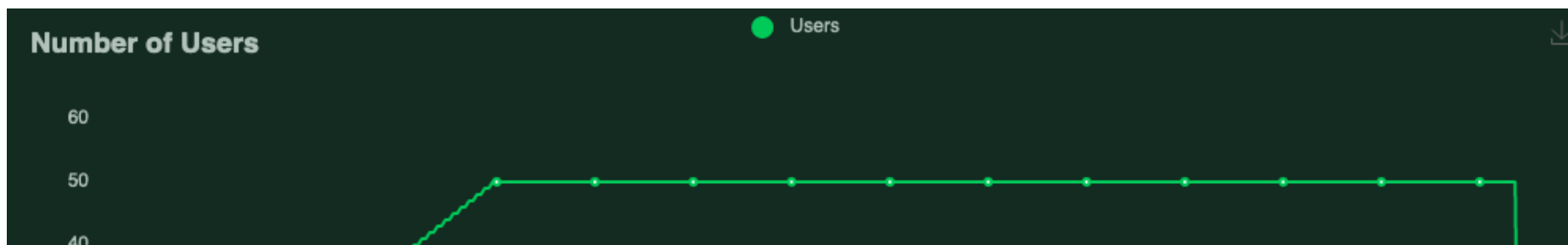
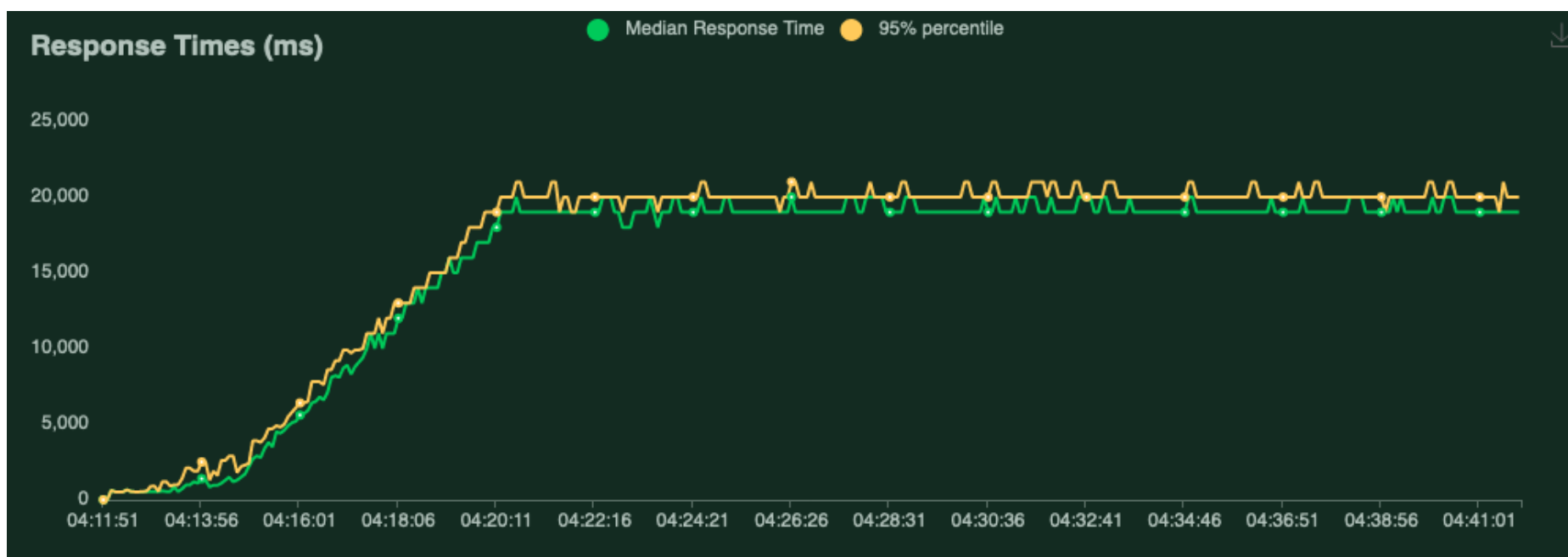
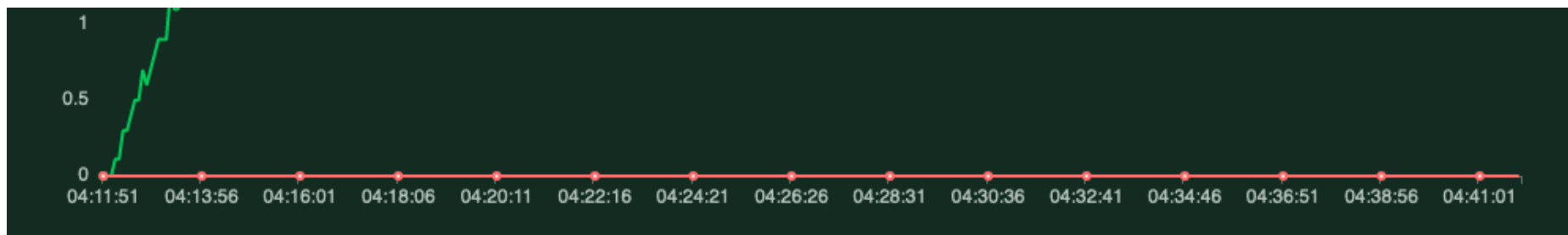
| Method | Name                  | # Requests  | # Fails  | Average (ms) | Min (ms)   | Max (ms)     | Average size (bytes) | RPS        | Failures/s |
|--------|-----------------------|-------------|----------|--------------|------------|--------------|----------------------|------------|------------|
| POST   | /service/process/text | 3303        | 0        | 16398        | 503        | 21038        | 5637                 | 1.8        | 0.0        |
|        | <b>Aggregated</b>     | <b>3303</b> | <b>0</b> | <b>16398</b> | <b>503</b> | <b>21038</b> | <b>5637</b>          | <b>1.8</b> | <b>0.0</b> |

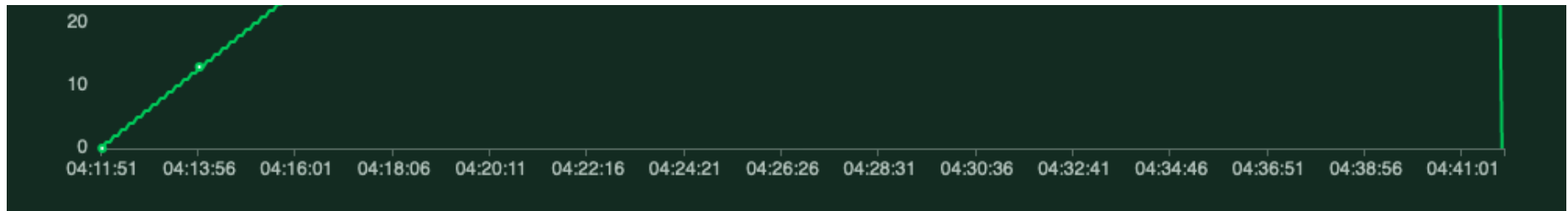
## Response Time Statistics

| Method | Name                  | 50%ile (ms)  | 60%ile (ms)  | 70%ile (ms)  | 80%ile (ms)  | 90%ile (ms)  | 95%ile (ms)  | 99%ile (ms)  | 100%ile (ms) |
|--------|-----------------------|--------------|--------------|--------------|--------------|--------------|--------------|--------------|--------------|
| POST   | /service/process/text | 19000        | 19000        | 19000        | 20000        | 20000        | 20000        | 20000        | 21000        |
|        | <b>Aggregated</b>     | <b>19000</b> | <b>19000</b> | <b>19000</b> | <b>20000</b> | <b>20000</b> | <b>20000</b> | <b>20000</b> | <b>21000</b> |

## Charts







## Tasks

### Ratio per User class

- 100.0% GrobidSuperconductorsTester
  - 33.3% process\_pdfs
  - 33.3% process\_text
  - 33.3% process\_json

### Total ratio

- 100.0% GrobidSuperconductorsTester
  - 33.3% process\_pdfs
  - 33.3% process\_text
  - 33.3% process\_json