
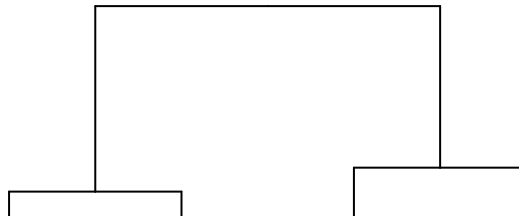


Color Key






-0.5 0 0.5 1
Value

sample correlation matrix
diffExpr.P1e-4_C3.matrix.log2.centered





wt
4A4



wt_3

wt_1



4A4_3

4A4_1

4A4
wt

4A4_1

4A4_3

wt_1

wt_3