

Rockbuster Stealth Strategic Plan

Liberty Onia, May 2023



Table of Contents



1. Introduction
2. Data Overview
3. General Analysis
4. Analysis by Country
5. Lifetime Customers
6. Conclusion
7. Recommendations
8. Future Directions

Introduction


Motivation: Streaming has become a competitive market with the rise of popular services, such as, Netflix and Amazon Prime. Rockbuster Stealth LLC plans to use its existing movie licenses to launch an online video rental service to remain competitive.

Objective: Provide data driven insights that answer business related questions from multiple departments of Rockbuster Stealth.

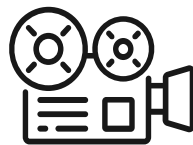
Scope: These insights will be used to plan Rockbuster's 2020 company strategy.



Data Overview



Total Customers: 599




Total Films: 1000



Total Countries: 109



Total Revenue: \$61,312



Total Genres: 20



**Average Rental
Duration:** 4.99 days



**Average Rental
Rate:** \$2.98

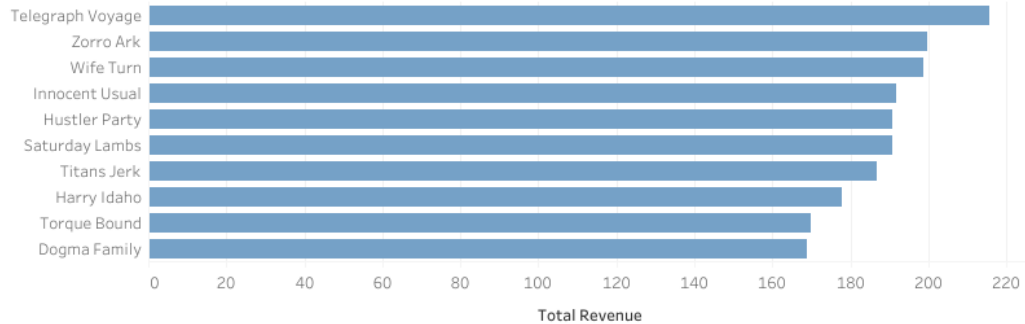




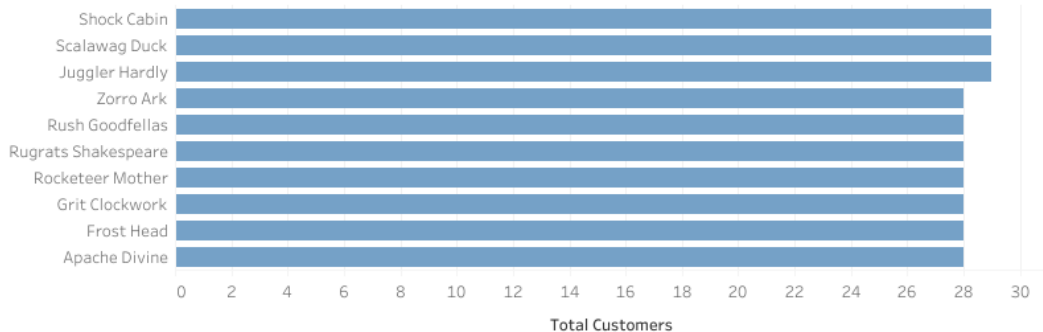
General Analysis

Most Popular Movies by Revenue and Customer Count

Most Popular Movies by Revenue



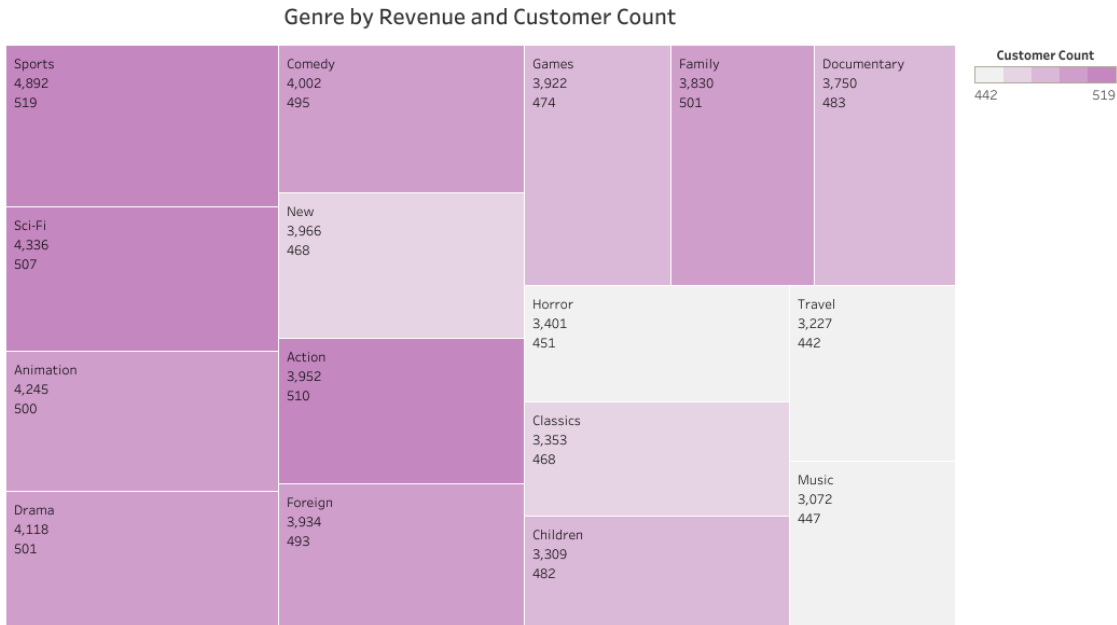
Most Popular Movies by Customer Count



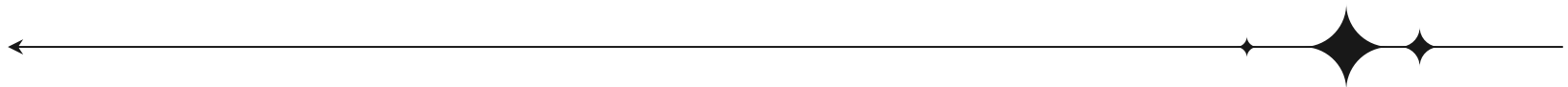
- The top 10 movies are different depending on revenue or customer count
- Zorro Ark is the only top film by revenue and customer count



Genre by Revenue and Customer Count

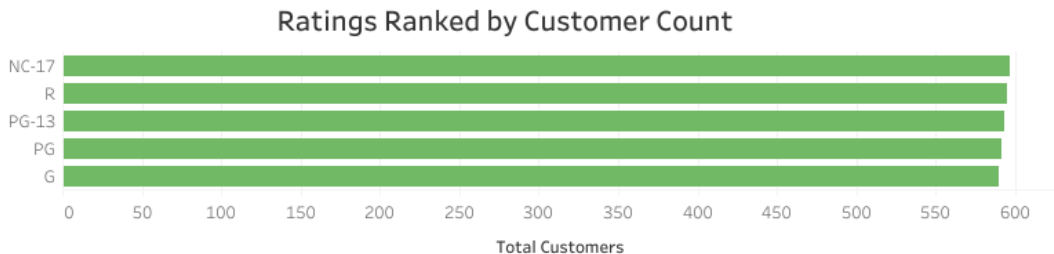
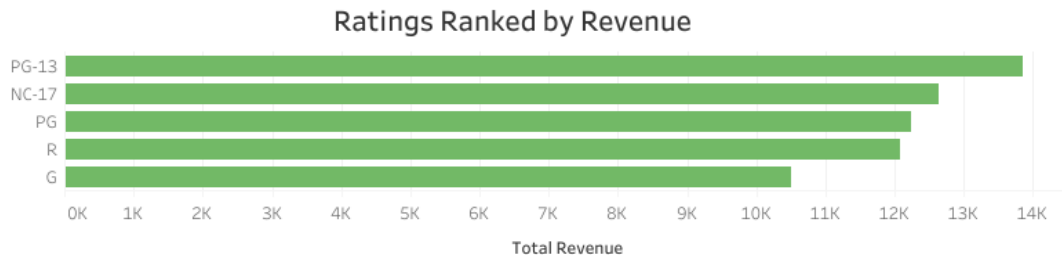


- By revenue, the top 5 genres are Sports, Sci-Fi, Animation, Drama, and Comedy
- By customer count, the top 5 genres are Sports, Action, Sci-Fi, Drama, and Family

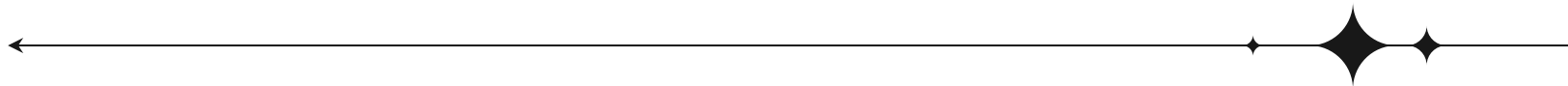




Ratings by Revenue and Customer Count



- Ratings have similar customer count
- PG-13 is the most popular rating by revenue
- G is the least popular rating by revenue and customer count

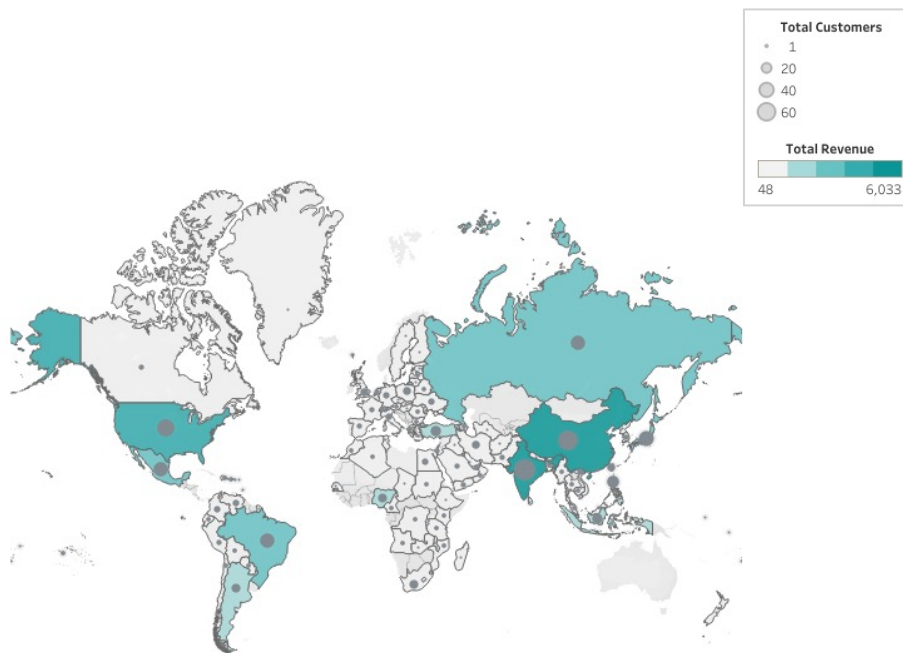




Analysis by Country

Top 10 Countries by Revenue and Customer Count

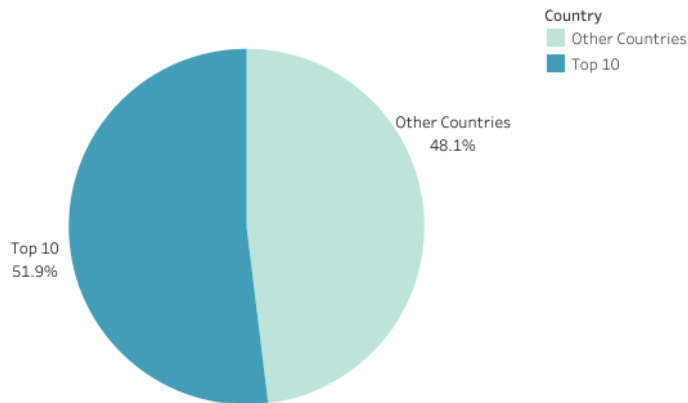
Country Revenue and Customer Count



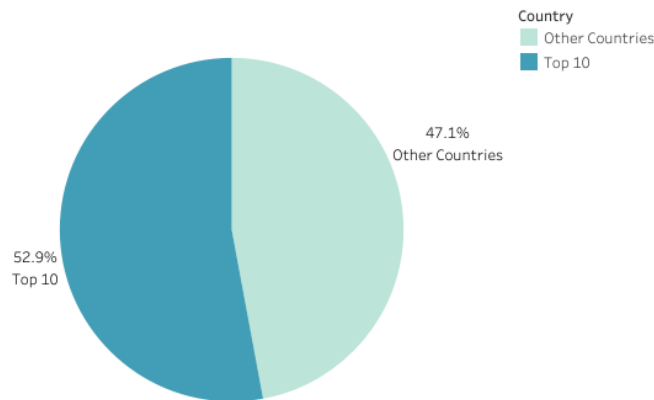
Top 10 Countries		
Country	Revenue	Total Customers
India	\$6032.79	60
China	\$5247.04	53
United States	\$3694.27	36
Japan	\$3121.52	31
Mexico	\$2984.82	30
Brazil	\$2919.19	28
Russian Federation	\$2765.62	28
Philippines	\$2219.7	20
Turkey	\$1498.49	15
Indonesia	\$1352.69	14

Top 10 Countries Comprise 50% of Revenue and Customer Count ✨ ✨

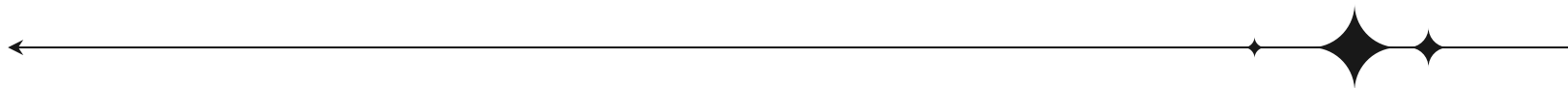
Percentage of Revenue from Top 10 Countries
and All Other Countries



Percentage of Total Customers from Top 10
Countries and All Other Countries

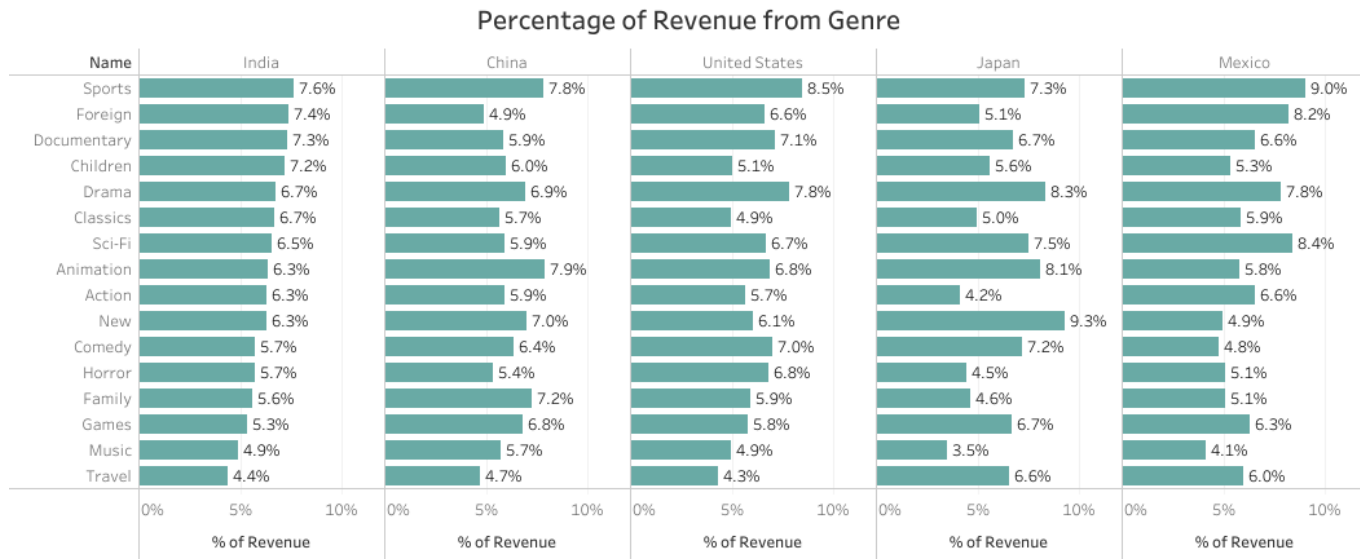


- The top 10 countries by revenue make up over 50% of total revenue
- The top 10 countries by customer count make up over 50% of total customer count






Genre Preferences of Top 5 Countries



- The top 5 countries have mostly different genre preferences
- All top 5 countries enjoy sports movies





Lifetime Customers



Top 5 Customers in Top 5 Cities



First Name	Last Name	City	Country	Total Payment Amount
Arlene	Harvey	Ambattur	India	\$111.76
Kyle	Spurlock	Shanwei	China	\$109.71
Marlene	Welch	Iwaki	Japan	\$106.77
Glen	Talbert	Acua	Mexico	\$100.77
Clinton	Buford	Aurora	United States	\$98.76

✦✦ Top 10 Customers by Total Payment ✦

First Name	Last Name	City	Country	Total Payment Amount
Eleanor	Hunt	Saint-Denis	Runion	\$211.55
Karl	Seal	Cape Coral	United States	\$208.58
Marion	Snyder	Santa Brbara dOeste	Brazil	\$194.61
Rhonda	Kennedy	Apeldoorn	Netherlands	\$191.62
Clara	Shaw	Molodetno	Belarus	\$189.6
Tommy	Collazo	Qomsheh	Iran	\$183.63
Ana	Bradley	Memphis	United States	\$167.67
Curtis	Irby	Richmond Hill	Canada	\$167.62
Marcia	Dean	Tanza	Philippines	\$166.61
Mike	Way	Valparai	India	\$162.67

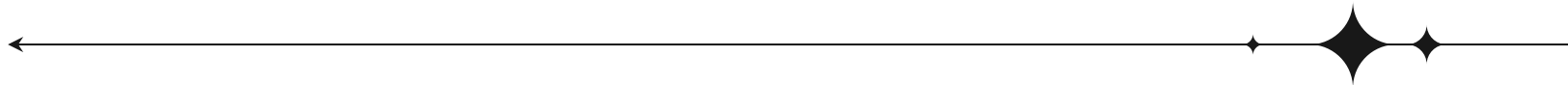


Conclusion



Conclusion

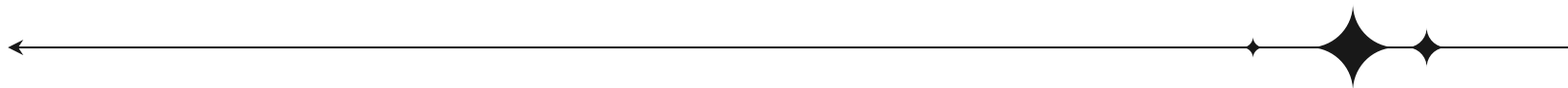
- The top 10 movies are different depending on revenue or customer count
- By revenue, the top 5 genres are Sports, Sci-Fi, Animation, Drama, and Comedy
- By customer count, the top 5 genres are Sports, Action, Sci-Fi, Drama, and Family
- PG-13 is the most popular rating by revenue
- The top 10 countries are India, China, United States, Japan, Mexico, Brazil, Russian Federation, Philippines, Turkey, and Indonesia
- The top 10 countries comprise over 50% of revenue and customer count
- The top 5 countries have mostly different genre preferences





Recommendations

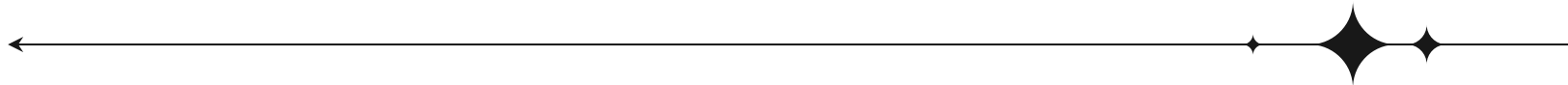
- Include the top movies (according to revenue and customer count) in the new streaming service
- Focus on movies in the top genres
 - Sports, Sci-Fi, Animation, Drama, Comedy, Action, and Family
- Make streaming services available to the top 10 countries
 - India, China, United States, Japan, Mexico, Brazil, Russian Federation, Philippines, Turkey, and Indonesia
 - Provide genre preferences for all top countries
- Incentivize top customers for loyalty with rewards





Future Directions

- Utilize data from social media and search engines to better understand movie trends
 - What movies are popular?
 - Are there new movies worth streaming after release?
- Analyze data from competitors (e.g. Netflix, HBO Max, Prime TV, Hulu)
 - What makes these companies successful?
 - What movies do they stream?
- Analyze data after one year from Rockbuster Streaming release
 - Was the release a success?
 - What can be improved?





Links to Visualizations

- [Slide 6: Most Popular Movies by Revenue](#)
- [Slide 6: Most Popular Movies by Customer Count](#)
- [Slide 7: Genre by Revenue and Customer Count](#)
- [Slide 8: Ratings Ranked by Revenue](#)
- [Slide 8: Ratings Ranked by Customer Count](#)
- [Slide 10: Country by Revenue and Customer Count](#)
- [Slide 11: Percentage of Revenue from Top 10 Countries and All Other Countries](#)
- [Slide 11: Percentage of Total Customers from Top 10 Countries and All Other Countries](#)
- [Slide 12: Percentage of Revenue from Genre](#)

