



Total Amount
\$80M



Total Boxes
5M



Total Profit
\$46M



Profit %
57.5%



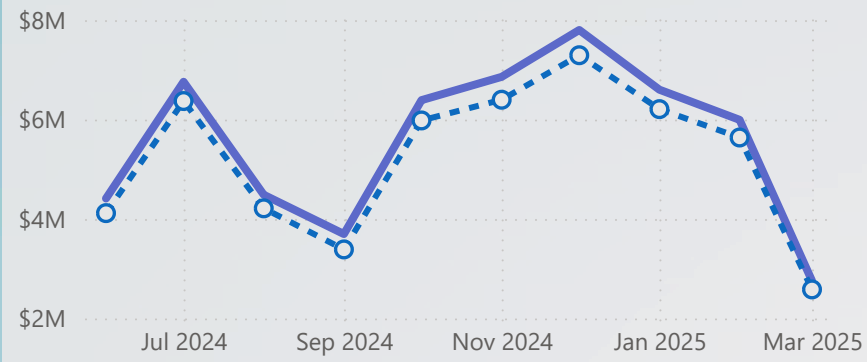
Shipment Count
14K

01-01-2023

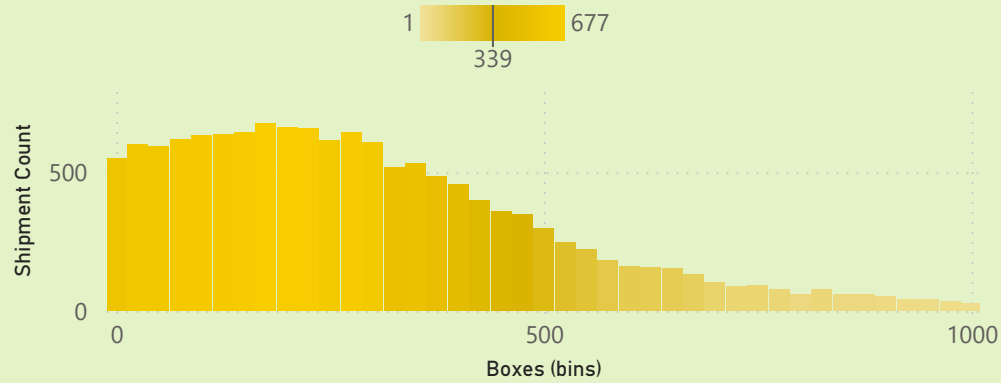
11-04-2024



Amount -CY vs PY



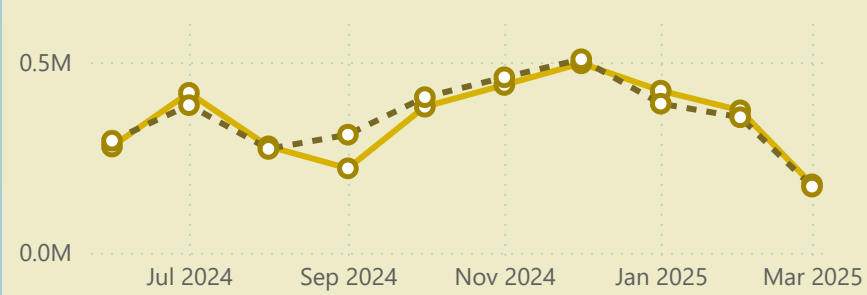
Shipment distribution



Top 6 products



Boxes -CY vs PY



Top 6 peoples

Picture	First name	Total Amount	Total Boxes	Profit %
	Suman	\$6.1m	376.2k	58.5%
	Subbarao	\$4.7m	298.5k	56.9%
	Ponnan	\$6.6m	413.5k	58.0%
	John	\$4.7m	300.0k	56.0%
	Duran	\$5.3m	326.1k	57.4%
	Dinanath	\$4.4m	270.3k	57.6%

Our products

Total Amount	Product	Total Profit	Profit %
\$0.5m	50% Dark Bites	\$1,81,788	33.2%
\$1.6m	70% Dark Bites	\$12,66,723	77.2%
\$1.5m	85% Dark Bars	(\$5,48,827)	-36.3%
\$1.8m	99% Dark & Pure	\$6,71,970	36.8%
\$0.8m	After Nines	\$1,974	0.3%
\$1.8m	Almond Choco	\$13,25,123	74.6%
\$1.3m	Baker's Choco Chips	(\$27,629)	-2.1%
\$2.2m	Caramel Stuffed Bars	\$14,54,198	66.5%
\$1.6m	Choco Coated Almonds	\$12,97,096	82.6%
\$0.9m	Drinking Coco	\$3,28,349	35.2%
\$1.4m	Eclairs	\$5,08,338	37.5%

Amount by Geo

