

Assignment6_Excel_Data_Analytics - Excel

FILE HOME INSERT PAGE LAYOUT FORMULAS DATA REVIEW VIEW DEVELOPER ACROBAT Sign in

Clipboard Font Alignment Number Styles Cells Editing Adobe A...

B3 : X ✓ fx =AVERAGE([Data]Sheet1!E:E)

	A	B	C	D	E	F	G	H	I	J	K	L	M	N	O	P	Q	R
1	Metric	Value																
2	Total Sales	10032628.85																
3	Average Sales	3553.889072																
4	Highest Sales	14082.8																
5	Lowest Sales	482.13																
6	Sales Count (COUNT)	2823																
7	Total Records (COUNTA)	2824																
8																		
9																		
10																		
11																		
12																		
13																		
14																		
15																		
16																		
17																		
18																		
19																		
20																		
21																		
22																		

Sheet1 Basic_Analysis

READY 23°C Partly cloudy 7:46 PM 1/11/2026

Assignment6_Excel_Data_Analytics - Excel

FILE HOME INSERT PAGE LAYOUT FORMULAS DATA REVIEW VIEW DEVELOPER ACROBAT

Clipboard Font Alignment Number Styles Cells Editing Adobe A...

B4 : X ✓ fx =MAX([Data]Sheet1!E:E)

Metric	Value
Total Sales	10032628.85
Average Sales	3553.889072
Highest Sales	14082.8
Lowest Sales	482.13
Sales Count (COUNT)	2823
Total Records (COUNTA)	2824

Sheet1 Basic_Analysis

READY 23°C Partly cloudy Search 7:47 PM 1/11/2026

Assignment6_Excel_Data_Analytics - Excel

FILE HOME INSERT PAGE LAYOUT FORMULAS DATA REVIEW VIEW DEVELOPER ACROBAT

Clipboard Font Alignment Number Styles Cells Editing Adobe A...

B5 : X ✓ fx =MIN([Data]Sheet1!E:E)

Metric	Value
Total Sales	10032628.85
Average Sales	3553.889072
Highest Sales	14082.8
Lowest Sales	482.13
Sales Count (COUNT)	2823
Total Records (COUNTA)	2824

Sheet1 Basic_Analysis

READY 23°C Partly cloudy Search 7:47 PM 1/11/2026

Assignment6_Excel_Data_Analytics - Excel

FILE HOME INSERT PAGE LAYOUT FORMULAS DATA REVIEW VIEW DEVELOPER ACROBAT

Clipboard Font Alignment Number Styles Cells Editing Adobe A...

B6 : X ✓ fx =COUNT([Data]Sheet1!E:E)

Metric	Value
Total Sales	10032628.85
Average Sales	3553.889072
Highest Sales	14082.8
Lowest Sales	482.13
Sales Count (COUNT)	2823
Total Records (COUNTA)	2824

Sheet1 Basic_Analysis

READY 23°C Partly cloudy Search 7:47 PM 1/11/2026

Assignment6_Excel_Data_Analytics - Excel

FILE HOME INSERT PAGE LAYOUT FORMULAS DATA REVIEW VIEW DEVELOPER ACROBAT

Clipboard Font Alignment Number Styles Cells Editing Adobe A...

B7 : X ✓ fx =COUNTA([Data]Sheet1!A:A)

Metric	Value
Total Sales	10032628.85
Average Sales	3553.889072
Highest Sales	14082.8
Lowest Sales	482.13
Sales Count (COUNT)	2823
Total Records (COUNTA)	2824

Sheet1 Basic_Analysis

READY 23°C Partly cloudy Search 7:47 PM 1/11/2026

Assignment6_Excel_Data_Analytics - Excel

FILE HOME INSERT PAGE LAYOUT FORMULAS DATA REVIEW VIEW DEVELOPER ACROBAT

Clipboard Font Alignment Number Styles Cells Editing Adobe A...

Calibri 11 A A

B I U Bold Italic Underline

Wrap Text Merge & Center

General

Conditional Formatting Format as Table Cell Styles

Insert Delete Format

AutoSum Fill Clear

Sort & Find & Filter Select

Create a PDF

Sign in

G2 : =IF(E2>50000,"High Sales","Low Sales")

Order Date	Region	Category	Product ID	Sales	Profit	Sales Category(IF Function)	Performance
2/24/2003 0:00		Motorcycl	S10_1678	2871	574.2	Low Sales	Average Performance
5/7/2003 (EMEA		Motorcycl	S10_1678	2765.9	553.18	Low Sales	Average Performance
7/1/2003 (EMEA		Motorcycl	S10_1678	3884.34	776.868	Low Sales	Average Performance
8/25/2003 0:00		Motorcycl	S10_1678	3746.7	749.34	Low Sales	Average Performance
10/10/2003 0:00		Motorcycl	S10_1678	5205.27	1041.054	Low Sales	Average Performance
10/28/2003 0:00		Motorcycl	S10_1678	3479.76	695.952	Low Sales	Average Performance
11/11/200 EMEA		Motorcycl	S10_1678	2497.77	499.554	Low Sales	Average Performance
11/18/200 EMEA		Motorcycl	S10_1678	5512.32	1102.464	Low Sales	Average Performance
12/1/2003 0:00		Motorcycl	S10_1678	2168.54	433.708	Low Sales	Average Performance
1/15/2004 EMEA		Motorcycl	S10_1678	4708.44	941.688	Low Sales	Average Performance
2/20/2004 APAC		Motorcycl	S10_1678	3965.66	793.132	Low Sales	Average Performance
4/5/2004 0:00		Motorcycl	S10_1678	2333.12	466.624	Low Sales	Average Performance
5/18/2004 0:00		Motorcycl	S10_1678	3188.64	637.728	Low Sales	Average Performance
6/28/2004 0:00		Motorcycl	S10_1678	3676.76	735.352	Low Sales	Average Performance
7/23/2004 EMEA		Motorcycl	S10_1678	4177.35	835.47	Low Sales	Average Performance
8/27/2004 0:00		Motorcycl	S10_1678	4099.68	819.936	Low Sales	Average Performance
9/30/2004 EMEA		Motorcycl	S10_1678	2597.39	519.478	Low Sales	Average Performance
10/15/200 EMEA		Motorcycl	S10_1678	4394.38	878.876	Low Sales	Average Performance
11/2/2004 0:00		Motorcycl	S10_1678	4358.04	871.608	Low Sales	Average Performance
11/15/2004 0:00		Motorcycl	S10_1678	4396.14	879.228	Low Sales	Average Performance
11/24/200 EMEA		Motorcycl	S10_1678	7737.93	1547.586	Low Sales	Average Performance
12/17/200 APAC		Motorcycl	S10_1678	1451	290.2	Low Sales	Average Performance

Sheet1 Basic_Analysis

READY 23°C Partly cloudy

Search

7:59 PM 1/11/2026

Assignment6_Excel_Data_Analytics - Excel

FILE HOME INSERT PAGE LAYOUT FORMULAS DATA REVIEW VIEW DEVELOPER ACROBAT

Clipboard Font Alignment Number Styles Cells Editing Adobe A...

Calibri 11 A A

B I U Bold Italic Underline

Wrap Text Merge & Center

General

Conditional Formatting Format as Table Cell Styles

Insert Delete Format

AutoSum Fill Clear

Sort & Find & Filter Select

Create a PDF

Sign in

G3 : =IF(E3>50000,"High Sales","Low Sales")

Order Date	Region	Category	Product ID	Sales	Profit	Sales Category(IF Function)	Performance
2/24/2003 0:00		Motorcycl	S10_1678	2871	574.2	Low Sales	Average Performance
5/7/2003 (EMEA		Motorcycl	S10_1678	2765.9	553.18	Low Sales	Average Performance
7/1/2003 (EMEA		Motorcycl	S10_1678	3884.34	776.868	Low Sales	Average Performance
8/25/2003 0:00		Motorcycl	S10_1678	3746.7	749.34	Low Sales	Average Performance
10/10/2003 0:00		Motorcycl	S10_1678	5205.27	1041.054	Low Sales	Average Performance
10/28/2003 0:00		Motorcycl	S10_1678	3479.76	695.952	Low Sales	Average Performance
11/11/200 EMEA		Motorcycl	S10_1678	2497.77	499.554	Low Sales	Average Performance
11/18/200 EMEA		Motorcycl	S10_1678	5512.32	1102.464	Low Sales	Average Performance
12/1/2003 0:00		Motorcycl	S10_1678	2168.54	433.708	Low Sales	Average Performance
1/15/2004 EMEA		Motorcycl	S10_1678	4708.44	941.688	Low Sales	Average Performance
2/20/2004 APAC		Motorcycl	S10_1678	3965.66	793.132	Low Sales	Average Performance
4/5/2004 0:00		Motorcycl	S10_1678	2333.12	466.624	Low Sales	Average Performance
5/18/2004 0:00		Motorcycl	S10_1678	3188.64	637.728	Low Sales	Average Performance
6/28/2004 0:00		Motorcycl	S10_1678	3676.76	735.352	Low Sales	Average Performance
7/23/2004 EMEA		Motorcycl	S10_1678	4177.35	835.47	Low Sales	Average Performance
8/27/2004 0:00		Motorcycl	S10_1678	4099.68	819.936	Low Sales	Average Performance
9/30/2004 EMEA		Motorcycl	S10_1678	2597.39	519.478	Low Sales	Average Performance
10/15/200 EMEA		Motorcycl	S10_1678	4394.38	878.876	Low Sales	Average Performance
11/2/2004 0:00		Motorcycl	S10_1678	4358.04	871.608	Low Sales	Average Performance
11/15/2004 0:00		Motorcycl	S10_1678	4396.14	879.228	Low Sales	Average Performance
11/24/200 EMEA		Motorcycl	S10_1678	7737.93	1547.586	Low Sales	Average Performance
12/17/200 APAC		Motorcycl	S10_1678	1451	290.2	Low Sales	Average Performance

Sheet1 Basic_Analysis

READY 23°C Partly cloudy

Search

7:59 PM 1/11/2026

Assignment6_Excel_Data_Analytics - Excel

FILE HOME INSERT PAGE LAYOUT FORMULAS DATA REVIEW VIEW DEVELOPER ACROBAT

Clipboard Font Alignment Number Styles Cells Editing Adobe A...

H2 =IF(AND(E2>30000,F2>5000),"Good Performance","Average Performance")

Order Date	Region	Category	Product ID	Sales	Profit	Sales Category(IF Function)	Performance
2/24/2003 0:00		Motorcycl	S10_1678	2871	574.2	Low Sales	Average Performance
5/7/2003 (EMEA		Motorcycl	S10_1678	2765.9	553.18	Low Sales	Average Performance
7/1/2003 (EMEA		Motorcycl	S10_1678	3884.34	776.868	Low Sales	Average Performance
8/25/2003 0:00		Motorcycl	S10_1678	3746.7	749.34	Low Sales	Average Performance
10/10/2003 0:00		Motorcycl	S10_1678	5205.27	1041.054	Low Sales	Average Performance
10/28/2003 0:00		Motorcycl	S10_1678	3479.76	695.952	Low Sales	Average Performance
11/11/200 EMEA		Motorcycl	S10_1678	2497.77	499.554	Low Sales	Average Performance
11/18/200 EMEA		Motorcycl	S10_1678	5512.32	1102.464	Low Sales	Average Performance
12/1/2003 0:00		Motorcycl	S10_1678	2168.54	433.708	Low Sales	Average Performance
1/15/2004 EMEA		Motorcycl	S10_1678	4708.44	941.688	Low Sales	Average Performance
2/20/2004 APAC		Motorcycl	S10_1678	3965.66	793.132	Low Sales	Average Performance
4/5/2004 0:00		Motorcycl	S10_1678	2333.12	466.624	Low Sales	Average Performance
5/18/2004 0:00		Motorcycl	S10_1678	3188.64	637.728	Low Sales	Average Performance
6/28/2004 0:00		Motorcycl	S10_1678	3676.76	735.352	Low Sales	Average Performance
7/23/2004 EMEA		Motorcycl	S10_1678	4177.35	835.47	Low Sales	Average Performance
8/27/2004 0:00		Motorcycl	S10_1678	4099.68	819.936	Low Sales	Average Performance
9/30/2004 EMEA		Motorcycl	S10_1678	2597.39	519.478	Low Sales	Average Performance
10/15/200 EMEA		Motorcycl	S10_1678	4394.38	878.876	Low Sales	Average Performance
11/2/2004 0:00		Motorcycl	S10_1678	4358.04	871.608	Low Sales	Average Performance
11/15/2004 0:00		Motorcycl	S10_1678	4396.14	879.228	Low Sales	Average Performance
11/24/200 EMEA		Motorcycl	S10_1678	7737.93	1547.586	Low Sales	Average Performance
12/17/200 APAC		Motorcycl	S10_1678	1451	290.2	Low Sales	Average Performance

Sheet1 Basic_Analysis

READY 23°C Partly cloudy 7:59 PM 1/11/2026

Assignment6_Excel_Data_Analytics - Excel

FILE HOME INSERT PAGE LAYOUT FORMULAS DATA REVIEW VIEW DEVELOPER ACROBAT

Clipboard Font Alignment Number Styles Cells Editing Adobe A...

H3 =IF(AND(E3>30000,F3>5000),"Good Performance","Average Performance")

Order Date	Region	Category	Product ID	Sales	Profit	Sales Category(IF Function)	Performance
2/24/2003 0:00		Motorcycl	S10_1678	2871	574.2	Low Sales	Average Performance
5/7/2003 (EMEA		Motorcycl	S10_1678	2765.9	553.18	Low Sales	Average Performance
7/1/2003 (EMEA		Motorcycl	S10_1678	3884.34	776.868	Low Sales	Average Performance
8/25/2003 0:00		Motorcycl	S10_1678	3746.7	749.34	Low Sales	Average Performance
10/10/2003 0:00		Motorcycl	S10_1678	5205.27	1041.054	Low Sales	Average Performance
10/28/2003 0:00		Motorcycl	S10_1678	3479.76	695.952	Low Sales	Average Performance
11/11/200 EMEA		Motorcycl	S10_1678	2497.77	499.554	Low Sales	Average Performance
11/18/200 EMEA		Motorcycl	S10_1678	5512.32	1102.464	Low Sales	Average Performance
12/1/2003 0:00		Motorcycl	S10_1678	2168.54	433.708	Low Sales	Average Performance
1/15/2004 EMEA		Motorcycl	S10_1678	4708.44	941.688	Low Sales	Average Performance
2/20/2004 APAC		Motorcycl	S10_1678	3965.66	793.132	Low Sales	Average Performance
4/5/2004 0:00		Motorcycl	S10_1678	2333.12	466.624	Low Sales	Average Performance
5/18/2004 0:00		Motorcycl	S10_1678	3188.64	637.728	Low Sales	Average Performance
6/28/2004 0:00		Motorcycl	S10_1678	3676.76	735.352	Low Sales	Average Performance
7/23/2004 EMEA		Motorcycl	S10_1678	4177.35	835.47	Low Sales	Average Performance
8/27/2004 0:00		Motorcycl	S10_1678	4099.68	819.936	Low Sales	Average Performance
9/30/2004 EMEA		Motorcycl	S10_1678	2597.39	519.478	Low Sales	Average Performance
10/15/200 EMEA		Motorcycl	S10_1678	4394.38	878.876	Low Sales	Average Performance
11/2/2004 0:00		Motorcycl	S10_1678	4358.04	871.608	Low Sales	Average Performance
11/15/2004 0:00		Motorcycl	S10_1678	4396.14	879.228	Low Sales	Average Performance
11/24/200 EMEA		Motorcycl	S10_1678	7737.93	1547.586	Low Sales	Average Performance
12/17/200 APAC		Motorcycl	S10_1678	1451	290.2	Low Sales	Average Performance

Sheet1 Basic_Analysis

READY 23°C Partly cloudy 7:59 PM 1/11/2026

Assignment6_Excel_Data_Analytics - Excel

FILE HOME INSERT PAGE LAYOUT FORMULAS DATA REVIEW VIEW DEVELOPER ACROBAT

Calibri 11 A A

Font Alignment Number Styles Cells Editing Adobe A...

D2 =PROPER(TRIM(C2))

	A	B	C	D	E	F	G	H	I	J	K	L
1	Order Date	Region	Category	Clean Product	Product ID	Sales	Profit	Sales Category(IF Function)	Performance			
2	2/24/2003 0:00		Motorcycles	Motorcycles	S10_1678	2871	574.2	Low Sales	Average Performance			
3	5/7/2003 0:00	EMEA	Motorcycles		S10_1678	2765.9	553.18	Low Sales	Average Performance			
4	7/1/2003 0:00	EMEA	Motorcycles		S10_1678	3884.34	776.868	Low Sales	Average Performance			
5	8/25/2003 0:00		Motorcycles		S10_1678	3746.7	749.34	Low Sales	Average Performance			
6	10/10/2003 0:00		Motorcycles		S10_1678	5205.27	1041.054	Low Sales	Average Performance			
7	10/28/2003 0:00		Motorcycles		S10_1678	3479.76	695.952	Low Sales	Average Performance			
8	11/11/2003 0:00	EMEA	Motorcycles		S10_1678	2497.77	499.554	Low Sales	Average Performance			
9	11/18/2003 0:00	EMEA	Motorcycles		S10_1678	5512.32	1102.464	Low Sales	Average Performance			
10	12/1/2003 0:00		Motorcycles		S10_1678	2168.54	433.708	Low Sales	Average Performance			
11	1/15/2004 0:00	EMEA	Motorcycles		S10_1678	4708.44	941.688	Low Sales	Average Performance			
12	2/20/2004 0:00	APAC	Motorcycles		S10_1678	3965.66	793.132	Low Sales	Average Performance			
13	4/5/2004 0:00		Motorcycles		S10_1678	2333.12	466.624	Low Sales	Average Performance			
14	5/18/2004 0:00		Motorcycles		S10_1678	3188.64	637.728	Low Sales	Average Performance			
15	6/28/2004 0:00		Motorcycles		S10_1678	3676.76	735.352	Low Sales	Average Performance			
16	7/23/2004 0:00	EMEA	Motorcycles		S10_1678	4177.35	835.47	Low Sales	Average Performance			
17	8/27/2004 0:00		Motorcycles		S10_1678	4099.68	819.936	Low Sales	Average Performance			
18	9/30/2004 0:00	EMEA	Motorcycles		S10_1678	2597.39	519.478	Low Sales	Average Performance			
19	10/15/2004 0:00	EMEA	Motorcycles		S10_1678	4394.38	878.876	Low Sales	Average Performance			
20	11/2/2004 0:00		Motorcycles		S10_1678	4358.04	871.608	Low Sales	Average Performance			
21	11/15/2004 0:00		Motorcycles		S10_1678	4396.14	879.228	Low Sales	Average Performance			
22	11/24/2004 0:00	EMEA	Motorcycles		S10_1678	7737.93	1547.586	Low Sales	Average Performance			
23	12/17/2004 0:00	APAC	Motorcycles		S10_1678	1451	290.2	Low Sales	Average Performance			

Sheet1 Basic_Analysis

READY Finance headline India reported 6... 8:05 PM 1/11/2026

Assignment6_Excel_Data_Analytics - Excel

FILE HOME INSERT PAGE LAYOUT FORMULAS DATA REVIEW VIEW DEVELOPER ACROBAT

Calibri 11 A A

Font Alignment Number Styles Cells Editing Adobe A...

D2 =PROPER(TRIM(C2))

	A	B	C	D	E	F	G	H	I	J	K	L
1	Order Date	Region	Category	Clean Product	Product ID	Sales	Profit	Sales Category(IF Function)	Performance			
2	2/24/2003 0:00		Motorcycles	Motorcycles	S10_1678	2871	574.2	Low Sales	Average Performance			
3	5/7/2003 0:00	EMEA	Motorcycles	Motorcycles	S10_1678	2765.9	553.18	Low Sales	Average Performance			
4	7/1/2003 0:00	EMEA	Motorcycles	Motorcycles	S10_1678	3884.34	776.868	Low Sales	Average Performance			
5	8/25/2003 0:00		Motorcycles	Motorcycles	S10_1678	3746.7	749.34	Low Sales	Average Performance			
6	10/10/2003 0:00		Motorcycles	Motorcycles	S10_1678	5205.27	1041.054	Low Sales	Average Performance			
7	10/28/2003 0:00		Motorcycles	Motorcycles	S10_1678	3479.76	695.952	Low Sales	Average Performance			
8	11/11/2003 0:00	EMEA	Motorcycles	Motorcycles	S10_1678	2497.77	499.554	Low Sales	Average Performance			
9	11/18/2003 0:00	EMEA	Motorcycles	Motorcycles	S10_1678	5512.32	1102.464	Low Sales	Average Performance			
10	12/1/2003 0:00		Motorcycles	Motorcycles	S10_1678	2168.54	433.708	Low Sales	Average Performance			
11	1/15/2004 0:00	EMEA	Motorcycles	Motorcycles	S10_1678	4708.44	941.688	Low Sales	Average Performance			
12	2/20/2004 0:00	APAC	Motorcycles	Motorcycles	S10_1678	3965.66	793.132	Low Sales	Average Performance			
13	4/5/2004 0:00		Motorcycles	Motorcycles	S10_1678	2333.12	466.624	Low Sales	Average Performance			
14	5/18/2004 0:00		Motorcycles	Motorcycles	S10_1678	3188.64	637.728	Low Sales	Average Performance			
15	6/28/2004 0:00		Motorcycles	Motorcycles	S10_1678	3676.76	735.352	Low Sales	Average Performance			
16	7/23/2004 0:00	EMEA	Motorcycles	Motorcycles	S10_1678	4177.35	835.47	Low Sales	Average Performance			
17	8/27/2004 0:00		Motorcycles	Motorcycles	S10_1678	4099.68	819.936	Low Sales	Average Performance			
18	9/30/2004 0:00	EMEA	Motorcycles	Motorcycles	S10_1678	2597.39	519.478	Low Sales	Average Performance			
19	10/15/2004 0:00	EMEA	Motorcycles	Motorcycles	S10_1678	4394.38	878.876	Low Sales	Average Performance			
20	11/2/2004 0:00		Motorcycles	Motorcycles	S10_1678	4358.04	871.608	Low Sales	Average Performance			
21	11/15/2004 0:00		Motorcycles	Motorcycles	S10_1678	4396.14	879.228	Low Sales	Average Performance			
22	11/24/2004 0:00	EMEA	Motorcycles	Motorcycles	S10_1678	7737.93	1547.586	Low Sales	Average Performance			
23	12/17/2004 0:00	APAC	Motorcycles	Motorcycles	S10_1678	1451	290.2	Low Sales	Average Performance			

Sheet1 Basic_Analysis

READY Air Moderate Now 8:06 PM 1/11/2026

Assignment6_Excel_Data_Analytics - Excel

FILE HOME INSERT PAGE LAYOUT FORMULAS DATA REVIEW VIEW DEVELOPER ACROBAT

Clipboard Font Alignment Number Styles Cells Editing Adobe Acrobat

J10

	A	B	C	D	E	F	G	H	I	J	K	L
	Order Date	Region	Category	Clean Product	Product ID	Sales	Profit	Sales Category(IF Function)	Performance			
1	2/24/2003 0:00		Motorcycles	Motorcycles	S10_1678	2871	574.2	Low Sales	Average Performance			
2	5/7/2003 0:00	EMEA	Motorcycles	Motorcycles	S10_1678	2765.9	553.18	Low Sales	Average Performance			
3	7/1/2003 0:00	EMEA	Motorcycles	Motorcycles	S10_1678	3884.34	776.868	Low Sales	Average Performance			
4	8/25/2003 0:00		Motorcycles	Motorcycles	S10_1678	3746.7	749.34	Low Sales	Average Performance			
5	10/10/2003 0:00		Motorcycles	Motorcycles	S10_1678	5205.27	1041.054	Low Sales	Average Performance			
6	10/28/2003 0:00		Motorcycles	Motorcycles	S10_1678	3479.76	695.952	Low Sales	Average Performance			
7	11/11/2003 0:00	EMEA	Motorcycles	Motorcycles	S10_1678	2497.77	499.554	Low Sales	Average Performance			
8	11/18/2003 0:00	EMEA	Motorcycles	Motorcycles	S10_1678	5512.32	1102.464	Low Sales	Average Performance			
9	12/1/2003 0:00		Motorcycles	Motorcycles	S10_1678	2168.54	433.708	Low Sales	Average Performance			
10	1/15/2004 0:00	EMEA	Motorcycles	Motorcycles	S10_1678	4708.44	941.688	Low Sales	Average Performance			
11	2/20/2004 0:00	APAC	Motorcycles	Motorcycles	S10_1678	3965.66	793.132	Low Sales	Average Performance			
12	4/5/2004 0:00		Motorcycles	Motorcycles	S10_1678	2333.12	466.624	Low Sales	Average Performance			
13	5/18/2004 0:00		Motorcycles	Motorcycles	S10_1678	3188.64	637.728	Low Sales	Average Performance			
14	6/28/2004 0:00		Motorcycles	Motorcycles	S10_1678	3676.76	735.352	Low Sales	Average Performance			
15	7/23/2004 0:00	EMEA	Motorcycles	Motorcycles	S10_1678	4177.35	835.47	Low Sales	Average Performance			
16	8/27/2004 0:00		Motorcycles	Motorcycles	S10_1678	4099.68	819.936	Low Sales	Average Performance			
17	9/30/2004 0:00	EMEA	Motorcycles	Motorcycles	S10_1678	2597.39	519.478	Low Sales	Average Performance			
18	10/15/2004 0:00	EMEA	Motorcycles	Motorcycles	S10_1678	4394.38	878.876	Low Sales	Average Performance			
19	11/2/2004 0:00		Motorcycles	Motorcycles	S10_1678	4358.04	871.608	Low Sales	Average Performance			
20	11/15/2004 0:00		Motorcycles	Motorcycles	S10_1678	4396.14	879.228	Low Sales	Average Performance			
21	11/24/2004 0:00	EMEA	Motorcycles	Motorcycles	S10_1678	7737.93	1547.586	Low Sales	Average Performance			
22	12/17/2004 0:00	APAC	Motorcycles	Motorcycles	S10_1678	1451	290.2	Low Sales	Average Performance			

Sheet1 Basic_Analysis

READY Air: Moderate Now

Search

8:07 PM 1/11/2026

Assignment6_Excel_Data_Analytics - Excel

FILE HOME INSERT PAGE LAYOUT FORMULAS DATA REVIEW VIEW DEVELOPER ACROBAT

From Access From Web From Text From Other Sources Existing Connections Refresh All Edit Links Connections Sort Filter Clear Reapply Advanced Text to Columns Flash Fill Remove Duplicates Data Validation Consolidate What-If Analysis Relationships Group Ungroup Subtotal Show Detail Hide Detail Outline

A1

Order Date

	A	B	C	D	E	F	G	H	I	J	K	L
	Order Date	Region	Category	Clean Product	Product ID	Sales	Profit	Sales Category(IF Function)	Performance			
1	2/24/2003 0:00		Motorcycles	Motorcycles	S10_1678	2871	574.2	Low Sales	Average Performance			
2	5/7/2003 0:00	EMEA	Motorcycles	Motorcycles	S10_1678	2765.9	553.18	Low Sales	Average Performance			
3	7/1/2003 0:00	EMEA	Motorcycles	Motorcycles	S10_1678	3884.34	776.868	Low Sales	Average Performance			
4	8/25/2003 0:00		Motorcycles	Motorcycles	S10_1678	3746.7	749.34	Low Sales	Average Performance			
5	10/10/2003 0:00		Motorcycles	Motorcycles	S10_1678	5205.27	1041.054	Low Sales	Average Performance			
6	10/28/2003 0:00		Motorcycles	Motorcycles	S10_1678	3479.76	695.952	Low Sales	Average Performance			
7	11/11/2003 0:00	EMEA	Motorcycles	Motorcycles	S10_1678	2497.77	499.554	Low Sales	Average Performance			
8	11/18/2003 0:00	EMEA	Motorcycles	Motorcycles	S10_1678	5512.32	1102.464	Low Sales	Average Performance			
9	12/1/2003 0:00		Motorcycles	Motorcycles	S10_1678	2168.54	433.708	Low Sales	Average Performance			
10	1/15/2004 0:00	EMEA	Motorcycles	Motorcycles	S10_1678	4708.44	941.688	Low Sales	Average Performance			
11	2/20/2004 0:00	APAC	Motorcycles	Motorcycles	S10_1678	3965.66	793.132	Low Sales	Average Performance			
12	4/5/2004 0:00		Motorcycles	Motorcycles	S10_1678	2333.12	466.624	Low Sales	Average Performance			
13	5/18/2004 0:00		Motorcycles	Motorcycles	S10_1678	3188.64	637.728	Low Sales	Average Performance			
14	6/28/2004 0:00		Motorcycles	Motorcycles	S10_1678	3676.76	735.352	Low Sales	Average Performance			
15	7/23/2004 0:00	EMEA	Motorcycles	Motorcycles	S10_1678	4177.35	835.47	Low Sales	Average Performance			
16	8/27/2004 0:00		Motorcycles	Motorcycles	S10_1678	4099.68	819.936	Low Sales	Average Performance			
17	9/30/2004 0:00	EMEA	Motorcycles	Motorcycles	S10_1678	2597.39	519.478	Low Sales	Average Performance			
18	10/15/2004 0:00	EMEA	Motorcycles	Motorcycles	S10_1678	4394.38	878.876	Low Sales	Average Performance			
19	11/2/2004 0:00		Motorcycles	Motorcycles	S10_1678	4358.04	871.608	Low Sales	Average Performance			
20	11/15/2004 0:00		Motorcycles	Motorcycles	S10_1678	4396.14	879.228	Low Sales	Average Performance			
21	11/24/2004 0:00	EMEA	Motorcycles	Motorcycles	S10_1678	7737.93	1547.586	Low Sales	Average Performance			
22	12/17/2004 0:00	APAC	Motorcycles	Motorcycles	S10_1678	1451	290.2	Low Sales	Average Performance			

Sheet1 Basic_Analysis

READY AVERAGE: 2132.333443 COUNT: 24342 SUM: 12039154.62

21°C Partly cloudy

Search

8:09 PM 1/11/2026

Assignment6_Excel_Data_Analytics - Excel

FILE HOME INSERT PAGE LAYOUT FORMULAS DATA REVIEW VIEW DEVELOPER ACROBAT

From Access From Web From Text From Other Sources Existing Connections Refresh All Properties Edit Links Connections Sort & Filter Filter Reapply Advanced Text to Columns Flash Fill Remove Duplicates Data Validation Consolidate What-If Analysis Relationships Group Ungroup Subtotal Show Detail Hide Detail Outline

A1 : X ✓ fx Order Date

	A	B	C	D	E	F	G	H	I	J	K	L
	Order Date	Region	Category	Clean Product	Product ID	Sales	Profit	Sales Category(IF Function)	Performance			
1	2/24/2003 0:00		Motorcycles	Motorcycles	S10_1678	2871	574.2	Low Sales	Average Performance			
2	5/7/2003 0:00	EMEA	Motorcycles	Motorcycles	S10_1678	2765.9	553.18	Low Sales	Average Performance			
3	7/1/2003 0:00	EMEA	Motorcycles	Motorcycles	S10_1678	3884.34	776.868	Low Sales	Average Performance			
4	8/25/2003 0:00		Motorcycles	Motorcycles	S10_1678	3746.7	749.34	Low Sales	Average Performance			
5	10/10/2003 0:00		Motorcycles	Motorcycles	S10_1678	5205.27	1041.054	Low Sales	Average Performance			
6	10/28/2003 0:00		Motorcycles	Motorcycles	S10_1678	3479.76	695.952	Low Sales	Average Performance			
7	11/11/2003 0:00	EMEA	Motorcycles	Motorcycles	S10_1678	2497.77	499.554	Low Sales	Average Performance			
8	11/18/2003 0:00	EMEA	Motorcycles	Motorcycles	S10_1678	5512.32	1102.464	Low Sales	Average Performance			
9	12/1/2003 0:00		Motorcycles	Motorcycles	S10_1678	2168.54	433.708	Low Sales	Average Performance			
10	11/15/2004 0:00	EMEA	Motorcycles	Motorcycles	S10_1678	4708.44	941.688	Low Sales	Average Performance			
11	2/20/2004 0:00	APAC	Motorcycles	Motorcycles	S10_1678	3965.66	793.132	Low Sales	Average Performance			
12	4/5/2004 0:00		Motorcycles	Motorcycles	S10_1678	2333.12	466.624	Low Sales	Average Performance			
13	5/18/2004 0:00		Motorcycles	Motorcycles	S10_1678	3188.64	637.728	Low Sales	Average Performance			
14	6/28/2004 0:00		Motorcycles	Motorcycles	S10_1678	3676.76	735.352	Low Sales	Average Performance			
15	7/23/2004 0:00	EMEA	Motorcycles	Motorcycles	S10_1678	4177.35	835.47	Low Sales	Average Performance			
16	8/27/2004 0:00		Motorcycles	Motorcycles	S10_1678	4099.68	819.936	Low Sales	Average Performance			
17	9/30/2004 0:00	EMEA	Motorcycles	Motorcycles	S10_1678	2597.39	519.478	Low Sales	Average Performance			
18	10/15/2004 0:00	EMEA	Motorcycles	Motorcycles	S10_1678	4394.38	878.876	Low Sales	Average Performance			
19	11/2/2004 0:00		Motorcycles	Motorcycles	S10_1678	4358.04	871.608	Low Sales	Average Performance			
20	11/15/2004 0:00		Motorcycles	Motorcycles	S10_1678	4396.14	879.228	Low Sales	Average Performance			
21	11/24/2004 0:00	EMEA	Motorcycles	Motorcycles	S10_1678	7737.93	1547.586	Low Sales	Average Performance			
22	12/17/2004 0:00	APAC	Motorcycles	Motorcycles	S10_1678	1451	290.2	Low Sales	Average Performance			

Sheet1 Basic_Analysis

READY AVERAGE: 2132.333443 COUNT: 24342 SUM: 12039154.62

21°C Partly cloudy Search 8:12 PM 1/11/2026

Assignment6_Excel_Data_Analytics - Excel

FILE HOME INSERT PAGE LAYOUT FORMULAS DATA REVIEW VIEW DEVELOPER ACROBAT

From Access From Web From Text From Other Sources Existing Connections Refresh All Properties Edit Links Connections Sort & Filter Filter Reapply Advanced Text to Columns Flash Fill Remove Duplicates Data Validation Consolidate What-If Analysis Relationships Group Ungroup Subtotal Show Detail Hide Detail Outline

2/24/2003 0:00

	A	B	C	D	E	F	G	H	I	J	K	L
	Order Date	Region	Category	Clean Product	Product ID	Sales	Profit	Sales Category(IF Function)	Performance			
1	2/24/2003 0:00		Motorcycles	Motorcycles	S10_1678	2871	574.2	Low Sales	Average Performance			
2	5/7/2003 0:00	EMEA	Motorcycles	Motorcycles	S10_1678	2765.9	553.18	Low Sales	Average Performance			
3	7/1/2003 0:00	EMEA	Motorcycles	Motorcycles	S10_1678	3884.34	776.868	Low Sales	Average Performance			
4	8/25/2003 0:00		Motorcycles	Motorcycles	S10_1678	3746.7	749.34	Low Sales	Average Performance			
5	10/10/2003 0:00		Motorcycles	Motorcycles	S10_1678	5205.27	1041.054	Low Sales	Average Performance			
6	10/28/2003 0:00		Motorcycles	Motorcycles	S10_1678	3479.76	695.952	Low Sales	Average Performance			
7	11/11/2003 0:00	EMEA	Motorcycles	Motorcycles	S10_1678	2497.77	499.554	Low Sales	Average Performance			
8	11/18/2003 0:00	EMEA	Motorcycles	Motorcycles	S10_1678	5512.32	1102.464	Low Sales	Average Performance			
9	12/1/2003 0:00		Motorcycles	Motorcycles	S10_1678	2168.54	433.708	Low Sales	Average Performance			
10	11/15/2004 0:00	EMEA	Motorcycles	Motorcycles	S10_1678	4708.44	941.688	Low Sales	Average Performance			
11	2/20/2004 0:00	APAC	Motorcycles	Motorcycles	S10_1678	3965.66	793.132	Low Sales	Average Performance			
12	4/5/2004 0:00		Motorcycles	Motorcycles	S10_1678	2333.12	466.624	Low Sales	Average Performance			
13	5/18/2004 0:00		Motorcycles	Motorcycles	S10_1678	3188.64	637.728	Low Sales	Average Performance			
14	6/28/2004 0:00		Motorcycles	Motorcycles	S10_1678	3676.76	735.352	Low Sales	Average Performance			
15	7/23/2004 0:00	EMEA	Motorcycles	Motorcycles	S10_1678	4177.35	835.47	Low Sales	Average Performance			
16	8/27/2004 0:00		Motorcycles	Motorcycles	S10_1678	4099.68	819.936	Low Sales	Average Performance			
17	9/30/2004 0:00	EMEA	Motorcycles	Motorcycles	S10_1678	2597.39	519.478	Low Sales	Average Performance			
18	10/15/2004 0:00	EMEA	Motorcycles	Motorcycles	S10_1678	4394.38	878.876	Low Sales	Average Performance			
19	11/2/2004 0:00		Motorcycles	Motorcycles	S10_1678	4358.04	871.608	Low Sales	Average Performance			
20	11/15/2004 0:00		Motorcycles	Motorcycles	S10_1678	4396.14	879.228	Low Sales	Average Performance			
21	11/24/2004 0:00	EMEA	Motorcycles	Motorcycles	S10_1678	7737.93	1547.586	Low Sales	Average Performance			
22	12/17/2004 0:00	APAC	Motorcycles	Motorcycles	S10_1678	1451	290.2	Low Sales	Average Performance			

Sheet1 Basic_Analysis

ROWS: AVERAGE: 2132.333443 COUNT: 24342 SUM: 12039154.62

21°C Partly cloudy Search 8:12 PM 1/11/2026

Assignment6_Excel_Data_Analytics - Excel

FILE HOME INSERT PAGE LAYOUT FORMULAS DATA REVIEW VIEW DEVELOPER ACROBAT

From Access From Web From Text From Other Sources Existing Connections Refresh All Connections Sort Filter Clear Reapply Advanced Text to Columns Flash Fill Remove Duplicates Data Validation Consolidate What-If Analysis Relationships Group Ungroup Subtotal Show Detail Hide Detail Outline

E1 Product ID

	A	B	C	D	E	F	G	H	I	J	K	L
1	Order Date	Region	Category	Clean Product	Product ID	Sales	Profit	Sales Category(IF Function)	Performance			
2	2/24/2003 0:00		Motorcycles	Motorcycles	S10_1678	2871	574.2	Low Sales	Average Performance			
3	5/7/2003 0:00	EMEA	Motorcycles	Motorcycles	S10_1678	2765.9	553.18	Low Sales	Average Performance			
4	7/1/2003 0:00	EMEA	Motorcycles	Motorcycles	S10_1678	3884.34	776.868	Low Sales	Average Performance			
5	8/25/2003 0:00		Motorcycles	Motorcycles	S10_1678	3746.7	749.34	Low Sales	Average Performance			
6	10/10/2003 0:00		Motorcycles	Motorcycles	S10_1678	5205.27	1041.054	Low Sales	Average Performance			
7	10/28/2003 0:00		Motorcycles	Motorcycles	S10_1678	3479.76	695.952	Low Sales	Average Performance			
8	11/11/2003 0:00	EMEA	Motorcycles	Motorcycles	S10_1678	2497.77	499.554	Low Sales	Average Performance			
9	11/18/2003 0:00	EMEA	Motorcycles	Motorcycles	S10_1678	5512.32	1102.464	Low Sales	Average Performance			
10	12/1/2003 0:00		Motorcycles	Motorcycles	S10_1678	2168.54	433.708	Low Sales	Average Performance			
11	1/15/2004 0:00	EMEA	Motorcycles	Motorcycles	S10_1678	4708.44	941.688	Low Sales	Average Performance			
12	2/20/2004 0:00	APAC	Motorcycles	Motorcycles	S10_1678	3965.66	793.132	Low Sales	Average Performance			
13	4/5/2004 0:00		Motorcycles	Motorcycles	S10_1678	2333.12	466.624	Low Sales	Average Performance			
14	5/18/2004 0:00		Motorcycles	Motorcycles	S10_1678	3188.64	637.728	Low Sales	Average Performance			
15	6/28/2004 0:00		Motorcycles	Motorcycles	S10_1678	3676.76	735.352	Low Sales	Average Performance			
16	7/23/2004 0:00	EMEA	Motorcycles	Motorcycles	S10_1678	4177.35	835.47	Low Sales	Average Performance			
17	8/27/2004 0:00		Motorcycles	Motorcycles	S10_1678	4099.68	819.936	Low Sales	Average Performance			
18	9/30/2004 0:00	EMEA	Motorcycles	Motorcycles	S10_1678	2597.39	519.478	Low Sales	Average Performance			
19	10/15/2004 0:00	EMEA	Motorcycles	Motorcycles	S10_1678	4394.38	878.876	Low Sales	Average Performance			
20	11/2/2004 0:00		Motorcycles	Motorcycles	S10_1678	4358.04	871.608	Low Sales	Average Performance			
21	11/15/2004 0:00		Motorcycles	Motorcycles	S10_1678	4396.14	879.228	Low Sales	Average Performance			
22	11/24/2004 0:00	EMEA	Motorcycles	Motorcycles	S10_1678	7737.93	1547.586	Low Sales	Average Performance			
23	12/17/2004 0:00	APAC	Motorcycles	Motorcycles	S10_1678	1451	290.2	Low Sales	Average Performance			

Sheet1 Basic_Analysis

READY 21°C Partly cloudy Search 8:23 PM 1/11/2026

Assignment6_Excel_Data_Analytics - Excel

FILE HOME INSERT PAGE LAYOUT FORMULAS DATA REVIEW VIEW DEVELOPER ACROBAT

From Access From Web From Text From Other Sources Existing Connections Refresh All Properties Edit Links Connections Sort & Filter Filter Clear Reply Advanced Text to Columns Flash Fill Remove Duplicates Data Consolidate What-If Analysis Relationships Group Ungroup Subtotal Show Detail Hide Detail

G19 : X ✓ fx 878.876

	A	B	C	D	E	F	G	H	I	J	K	L
	Order Date	Region	Category	Clean Product	Product ID	Sales	Profit	Sales Category(IF Function)	Performance			
1	2/24/2003 0:00		Motorcycles	Motorcycles	S10_1678	2871	574.2	Low Sales	Average Performance			
2	5/7/2003 0:00	EMEA	Motorcycles	Motorcycles	S10_1678	2765.9	553.18	Low Sales	Average Performance			
3	7/1/2003 0:00	EMEA	Motorcycles	Motorcycles	S10_1678	3884.34	776.868	Low Sales	Average Performance			
4	8/25/2003 0:00		Motorcycles	Motorcycles	S10_1678	3746.7	749.34	Low Sales	Average Performance			
5	10/10/2003 0:00		Motorcycles	Motorcycles	S10_1678	5205.27	1041.054	Low Sales	Average Performance			
6	10/28/2003 0:00		Motorcycles	Motorcycles	S10_1678	3479.76	695.952	Low Sales	Average Performance			
7	11/11/2003 0:00	EMEA	Motorcycles	Motorcycles	S10_1678	2497.77	499.554	Low Sales	Average Performance			
8	11/18/2003 0:00	EMEA	Motorcycles	Motorcycles	S10_1678	5512.32	1102.464	Low Sales	Average Performance			
9	12/1/2003 0:00		Motorcycles	Motorcycles	S10_1678	2168.54	433.708	Low Sales	Average Performance			
10	1/15/2004 0:00	EMEA	Motorcycles	Motorcycles	S10_1678	4708.44	941.688	Low Sales	Average Performance			
11	2/20/2004 0:00	APAC	Motorcycles	Motorcycles	S10_1678	3965.66	793.132	Low Sales	Average Performance			
12	4/5/2004 0:00		Motorcycles	Motorcycles	S10_1678	2333.12	466.624	Low Sales	Average Performance			
13	5/18/2004 0:00		Motorcycles	Motorcycles	S10_1678	3188.64	637.728	Low Sales	Average Performance			
14	6/28/2004 0:00		Motorcycles	Motorcycles	S10_1678	3676.76	735.352	Low Sales	Average Performance			
15	7/23/2004 0:00	EMEA	Motorcycles	Motorcycles	S10_1678	4177.35	835.47	Low Sales	Average Performance			
16	8/27/2004 0:00		Motorcycles	Motorcycles	S10_1678	4099.68	819.936	Low Sales	Average Performance			
17	9/30/2004 0:00	EMEA	Motorcycles	Motorcycles	S10_1678	2597.39	519.478	Low Sales	Average Performance			
18	10/15/2004 0:00	EMEA	Motorcycles	Motorcycles	S10_1678	4394.38	878.876	Low Sales	Average Performance			
19	11/2/2004 0:00		Motorcycles	Motorcycles	S10_1678	4358.04	871.608	Low Sales	Average Performance			
20	11/15/2004 0:00		Motorcycles	Motorcycles	S10_1678	4396.14	879.228	Low Sales	Average Performance			
21	11/24/2004 0:00	EMEA	Motorcycles	Motorcycles	S10_1678	7737.93	1547.586	Low Sales	Average Performance			
22	12/17/2004 0:00	APAC	Motorcycles	Motorcycles	S10_1678	1451	290.2	Low Sales	Average Performance			

Sheet1 Basic_Analysis

READY 21°C Partly cloudy Search 8:30 PM 1/11/2026

Assignment6_Excel_Data_Analytics - Excel

FILE HOME INSERT PAGE LAYOUT FORMULAS DATA REVIEW VIEW DEVELOPER ACROBAT

From Access From Web From Text From Other Sources Existing Connections Refresh All Properties Edit Links Connections Sort & Filter Filter Clear Reply Advanced Text to Columns Flash Fill Remove Duplicates Data Consolidate What-If Analysis Relationships Group Ungroup Subtotal Show Detail Hide Detail

S10_1678

	A	B	C	D	E	F	G	H	I	J	K	L
	Order Date	Region	Category	Clean Product	Product ID	Sales	Profit	Sales Category(IF Function)	Performance			
1	2/24/2003 0:00		Motorcycles	Motorcycles	S10_1678	2871	574.2	Low Sales	Average Performance			
2	5/7/2003 0:00	EMEA	Motorcycles	Motorcycles	S10_1678	2765.9	553.18	Low Sales	Average Performance			
3	7/1/2003 0:00	EMEA	Motorcycles	Motorcycles	S10_1678	3884.34	776.868	Low Sales	Average Performance			
4	8/25/2003 0:00		Motorcycles	Motorcycles	S10_1678	3746.7	749.34	Low Sales	Average Performance			
5	10/10/2003 0:00		Motorcycles	Motorcycles	S10_1678	5205.27	1041.054	Low Sales	Average Performance			
6	10/28/2003 0:00		Motorcycles	Motorcycles	S10_1678	3479.76	695.952	Low Sales	Average Performance			
7	11/11/2003 0:00	EMEA	Motorcycles	Motorcycles	S10_1678	2497.77	499.554	Low Sales	Average Performance			
8	11/18/2003 0:00	EMEA	Motorcycles	Motorcycles	S10_1678	5512.32	1102.464	Low Sales	Average Performance			
9	12/1/2003 0:00		Motorcycles	Motorcycles	S10_1678	2168.54	433.708	Low Sales	Average Performance			
10	1/15/2004 0:00	EMEA	Motorcycles	Motorcycles	S10_1678	4708.44	941.688	Low Sales	Average Performance			
11	2/20/2004 0:00	APAC	Motorcycles	Motorcycles	S10_1678	3965.66	793.132	Low Sales	Average Performance			
12	4/5/2004 0:00		Motorcycles	Motorcycles	S10_1678	2333.12	466.624	Low Sales	Average Performance			
13	5/18/2004 0:00		Motorcycles	Motorcycles	S10_1678	3188.64	637.728	Low Sales	Average Performance			
14	6/28/2004 0:00		Motorcycles	Motorcycles	S10_1678	3676.76	735.352	Low Sales	Average Performance			
15	7/23/2004 0:00	EMEA	Motorcycles	Motorcycles	S10_1678	4177.35	835.47	Low Sales	Average Performance			
16	8/27/2004 0:00		Motorcycles	Motorcycles	S10_1678	4099.68	819.936	Low Sales	Average Performance			
17	9/30/2004 0:00	EMEA	Motorcycles	Motorcycles	S10_1678	2597.39	519.478	Low Sales	Average Performance			
18	10/15/2004 0:00	EMEA	Motorcycles	Motorcycles	S10_1678	4394.38	878.876	Low Sales	Average Performance			
19	11/2/2004 0:00		Motorcycles	Motorcycles	S10_1678	4358.04	871.608	Low Sales	Average Performance			
20	11/15/2004 0:00		Motorcycles	Motorcycles	S10_1678	4396.14	879.228	Low Sales	Average Performance			
21	11/24/2004 0:00	EMEA	Motorcycles	Motorcycles	S10_1678	7737.93	1547.586	Low Sales	Average Performance			
22	12/17/2004 0:00	APAC	Motorcycles	Motorcycles	S10_1678	1451	290.2	Low Sales	Average Performance			

Sheet1 Basic_Analysis

READY News for you Q3 results 2026:... Search 8:37 PM 1/11/2026

Microsoft Excel

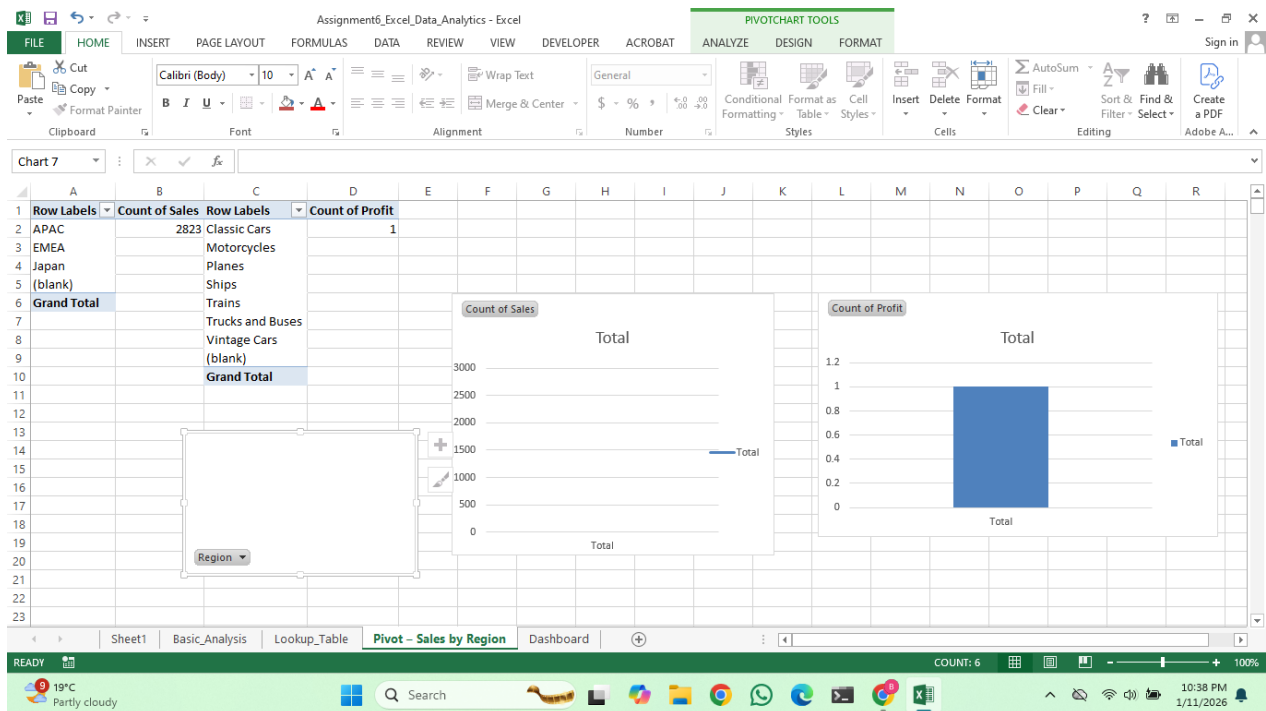
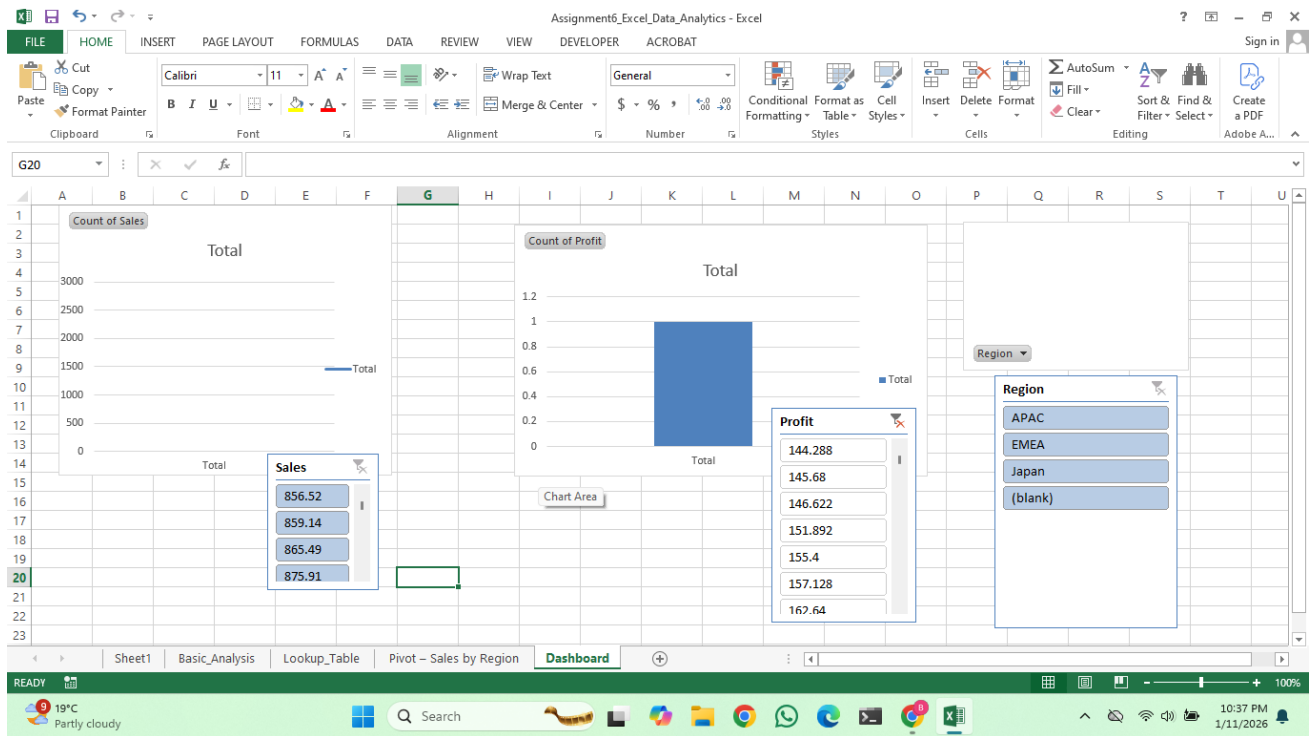
We couldn't find anything to replace. Click Options for more ways to search.

Find what: region

Replace with: region

Options >>

Replace All Replace Find All Find Next Close



Assignment6_Excel_Data_Analytics - Excel

FILE HOME INSERT PAGE LAYOUT FORMULAS DATA REVIEW VIEW DEVELOPER ACROBAT

Clipboard Font Alignment Number Styles Cells Editing Adobe A...

C1 Category_Lookup

Product ID	Category	Category_Lookup
S10_1678	Motorcycles	#NAME?
S10_1678	Motorcycles	
S10_1678	Motorcycles	
S10_1678	Motorcycles	
S10_1678	Motorcycles	
S10_1678	Motorcycles	
S10_1678	Motorcycles	
S10_1678	Motorcycles	
S10_1678	Motorcycles	
S10_1678	Motorcycles	
S10_1678	Motorcycles	
S10_1678	Motorcycles	
S10_1678	Motorcycles	
S10_1678	Motorcycles	
S10_1678	Motorcycles	
S10_1678	Motorcycles	
S10_1678	Motorcycles	
S10_1678	Motorcycles	
S10_1678	Motorcycles	
S10_1678	Motorcycles	
S10_1678	Motorcycles	
S10_1678	Motorcycles	
S10_1678	Motorcycles	
S10_1678	Motorcycles	
S10_1678	Motorcycles	
S10_1678	Motorcycles	

Sheet1 Basic_Analysis Lookup_Table Pivot - Sales by Region Dashboard

19°C Partly cloudy

Assignment6_Excel_Data_Analytics - Excel

FILE HOME INSERT PAGE LAYOUT FORMULAS DATA REVIEW VIEW DEVELOPER ACROBAT

Clipboard Font Alignment Number Styles Cells Editing Adobe A...

G1 Profit

Order Date	Region	Category	Clean Product	Product ID	Sales	Profit	Category_Lookup	Sales Category (IF Function)	Performance	Year
2/24/2003 0:00		Motorcycles	Motorcycles	S10_1678	2871	574.2	#NAME?	Low Sales	Average Performance	2003 F
5/7/2003 0:00	EMEA	Motorcycles	Motorcycles	S10_1678	2765.9	553.18		Low Sales	Average Performance	2003 M
7/1/2003 0:00	EMEA	Motorcycles	Motorcycles	S10_1678	3884.34	776.868		Low Sales	Average Performance	2003 J
8/25/2003 0:00		Motorcycles	Motorcycles	S10_1678	3746.7	749.34		Low Sales	Average Performance	2003 A
10/10/2003 0:00		Motorcycles	Motorcycles	S10_1678	5205.27	1041.054		Low Sales	Average Performance	2003 O
10/28/2003 0:00		Motorcycles	Motorcycles	S10_1678	3479.76	695.952		Low Sales	Average Performance	2003 O
11/11/2003 0:00	EMEA	Motorcycles	Motorcycles	S10_1678	2497.77	499.554		Low Sales	Average Performance	2003 N
11/18/2003 0:00	EMEA	Motorcycles	Motorcycles	S10_1678	5512.32	1102.464		Low Sales	Average Performance	2003 N
12/1/2003 0:00		Motorcycles	Motorcycles	S10_1678	2168.54	433.708		Low Sales	Average Performance	2003 D
11/15/2004 0:00	EMEA	Motorcycles	Motorcycles	S10_1678	4708.44	941.688		Low Sales	Average Performance	2004 J
2/20/2004 0:00	APAC	Motorcycles	Motorcycles	S10_1678	3965.66	793.132		Low Sales	Average Performance	2004 F
4/5/2004 0:00		Motorcycles	Motorcycles	S10_1678	2333.12	466.624		Low Sales	Average Performance	2004 A
5/18/2004 0:00		Motorcycles	Motorcycles	S10_1678	3188.64	637.728		Low Sales	Average Performance	2004 M
6/28/2004 0:00		Motorcycles	Motorcycles	S10_1678	3676.76	735.352		Low Sales	Average Performance	2004 J
7/23/2004 0:00	EMEA	Motorcycles	Motorcycles	S10_1678	4177.35	835.47		Low Sales	Average Performance	2004 J
8/27/2004 0:00		Motorcycles	Motorcycles	S10_1678	4099.68	819.936		Low Sales	Average Performance	2004 A
9/30/2004 0:00	EMEA	Motorcycles	Motorcycles	S10_1678	2597.39	519.478		Low Sales	Average Performance	2004 S
10/15/2004 0:00	EMEA	Motorcycles	Motorcycles	S10_1678	4394.38	878.876		Low Sales	Average Performance	2004 O
20/11/2004 0:00		Motorcycles	Motorcycles	S10_1678	4358.04	871.608		Low Sales	Average Performance	2004 N
11/15/2004 0:00		Motorcycles	Motorcycles	S10_1678	4396.14	879.228		Low Sales	Average Performance	2004 N
11/24/2004 0:00	EMEA	Motorcycles	Motorcycles	S10_1678	7737.93	1547.586		Low Sales	Average Performance	2004 N
12/17/2004 0:00	APAC	Motorcycles	Motorcycles	S10_1678	1451	290.2		Low Sales	Average Performance	2004 D

Sheet1 Basic_Analysis Lookup_Table Pivot - Sales by Region Dashboard

AVERAGE: 710.7778144 COUNT: 2824 SUM: 2006525.77

19°C Partly cloudy

Assignment6_Excel_Data_Analytics - Excel

FILE HOME INSERT PAGE LAYOUT FORMULAS DATA REVIEW VIEW DEVELOPER ACROBAT

Clipboard Font Alignment Number Styles Cells Editing Adobe A...

G22 1547.586

Region	Category	Clean Product	Product ID	Sales	Profit	Category_Lookup	Sales Category(IF Function)	Performance	Year	Month
EMEA	Motorcycles	Motorcycles	S10_1678	2871	574.2	#NAME?	Low Sales	Average Performance	2003	February
EMEA	Motorcycles	Motorcycles	S10_1678	2765.9	553.18		Low Sales	Average Performance	2003	May
EMEA	Motorcycles	Motorcycles	S10_1678	3884.34	776.868		Low Sales	Average Performance	2003	July
	Motorcycles	Motorcycles	S10_1678	3746.7	749.34		Low Sales	Average Performance	2003	August
	Motorcycles	Motorcycles	S10_1678	5205.27	1041.054		Low Sales	Average Performance	2003	October
	Motorcycles	Motorcycles	S10_1678	3479.76	695.952		Low Sales	Average Performance	2003	October
EMEA	Motorcycles	Motorcycles	S10_1678	2497.77	499.554		Low Sales	Average Performance	2003	November
EMEA	Motorcycles	Motorcycles	S10_1678	5512.32	1102.464		Low Sales	Average Performance	2003	November
	Motorcycles	Motorcycles	S10_1678	2168.54	433.708		Low Sales	Average Performance	2003	December
EMEA	Motorcycles	Motorcycles	S10_1678	4708.44	941.688		Low Sales	Average Performance	2004	January
APAC	Motorcycles	Motorcycles	S10_1678	3965.66	793.132		Low Sales	Average Performance	2004	February
	Motorcycles	Motorcycles	S10_1678	2333.12	466.624		Low Sales	Average Performance	2004	April
	Motorcycles	Motorcycles	S10_1678	3188.64	637.728		Low Sales	Average Performance	2004	May
	Motorcycles	Motorcycles	S10_1678	3676.76	735.352		Low Sales	Average Performance	2004	June
EMEA	Motorcycles	Motorcycles	S10_1678	4177.35	835.47		Low Sales	Average Performance	2004	July
	Motorcycles	Motorcycles	S10_1678	4099.68	819.936		Low Sales	Average Performance	2004	August
EMEA	Motorcycles	Motorcycles	S10_1678	2597.39	519.478		Low Sales	Average Performance	2004	September
EMEA	Motorcycles	Motorcycles	S10_1678	4394.38	878.876		Low Sales	Average Performance	2004	October
	Motorcycles	Motorcycles	S10_1678	4358.04	871.608		Low Sales	Average Performance	2004	November
	Motorcycles	Motorcycles	S10_1678	4396.14	879.228		Low Sales	Average Performance	2004	November
EMEA	Motorcycles	Motorcycles	S10_1678	7737.93	1547.586		Low Sales	Average Performance	2004	November
APAC	Motorcycles	Motorcycles	S10_1678	1451	290.2		Low Sales	Average Performance	2004	December

Sheet1 Basic_Analysis Lookup_Table Pivot - Sales by Region Dashboard

READY 19°C Partly cloudy Search 10:38 PM 1/11/2026

Assignment6_Excel_Data_Analytics - Excel

FILE HOME INSERT PAGE LAYOUT FORMULAS DATA REVIEW VIEW DEVELOPER ACROBAT

Clipboard Font Alignment Number Styles Cells Editing Adobe A...

D9

Metric	Value
Total Sales	10032628.85
Average Sales	3553.889072
Highest Sales	14082.8
Lowest Sales	482.13
Sales Count (COUNT)	2823
Total Records (COUNTA)	2824

Vertical (Value) Axis Major Gridlines

Sheet1 Basic_Analysis Lookup_Table Pivot - Sales by Region Dashboard

READY 19°C Partly cloudy Search 10:38 PM 1/11/2026

Assignment6_Excel_Data_Analytics - Excel

FILE HOME INSERT PAGE LAYOUT FORMULAS DATA REVIEW VIEW DEVELOPER ACROBAT

Clipboard Font Alignment Number Styles Cells Editing Adobe...

Category_Lookup

	A	B	C	D	E	F	G	H	I	J	K	L	M	N	O	P	Q
1	Product ID	Category	Category_Lookup														
2	S10_1678	Motorcycles	#NAME?														
3	S10_1678	Motorcycles															
4	S10_1678	Motorcycles															
5	S10_1678	Motorcycles															
6	S10_1678	Motorcycles															
7	S10_1678	Motorcycles															
8	S10_1678	Motorcycles															
9	S10_1678	Motorcycles															
10	S10_1678	Motorcycles															
11	S10_1678	Motorcycles															
12	S10_1678	Motorcycles															
13	S10_1678	Motorcycles															
14	S10_1678	Motorcycles															
15	S10_1678	Motorcycles															
16	S10_1678	Motorcycles															
17	S10_1678	Motorcycles															
18	S10_1678	Motorcycles															
19	S10_1678	Motorcycles															
20	S10_1678	Motorcycles															
21	S10_1678	Motorcycles															
22	S10_1678	Motorcycles															
23	S10_1678	Motorcycles															

Sheet1 Basic_Analysis Lookup_Table Pivot - Sales by Region Dashboard

19°C Partly cloudy 10:38 PM 1/11/2026

Assignment6_Excel_Data_Analytics - Excel

FILE HOME INSERT PAGE LAYOUT FORMULAS DATA REVIEW VIEW DEVELOPER ACROBAT

PIVOTCHART TOOLS ANALYZE DESIGN FORMAT

Clipboard Font Alignment Number Styles Cells Editing Adobe...

Chart 7

	A	B	C	D	E	F	G	H	I	J	K	L	M	N	O	P	Q	R
1	Row Labels	Count of Sales	Row Labels	Count of Profit														
2	APAC	2823	Classic Cars	1														
3	EMEA		Motorcycles															
4	Japan		Planes															
5	(blank)		Ships															
6	Grand Total		Trains															
7			Trucks and Buses															
8			Vintage Cars															
9			(blank)															
10			Grand Total															

Region

Count of Sales

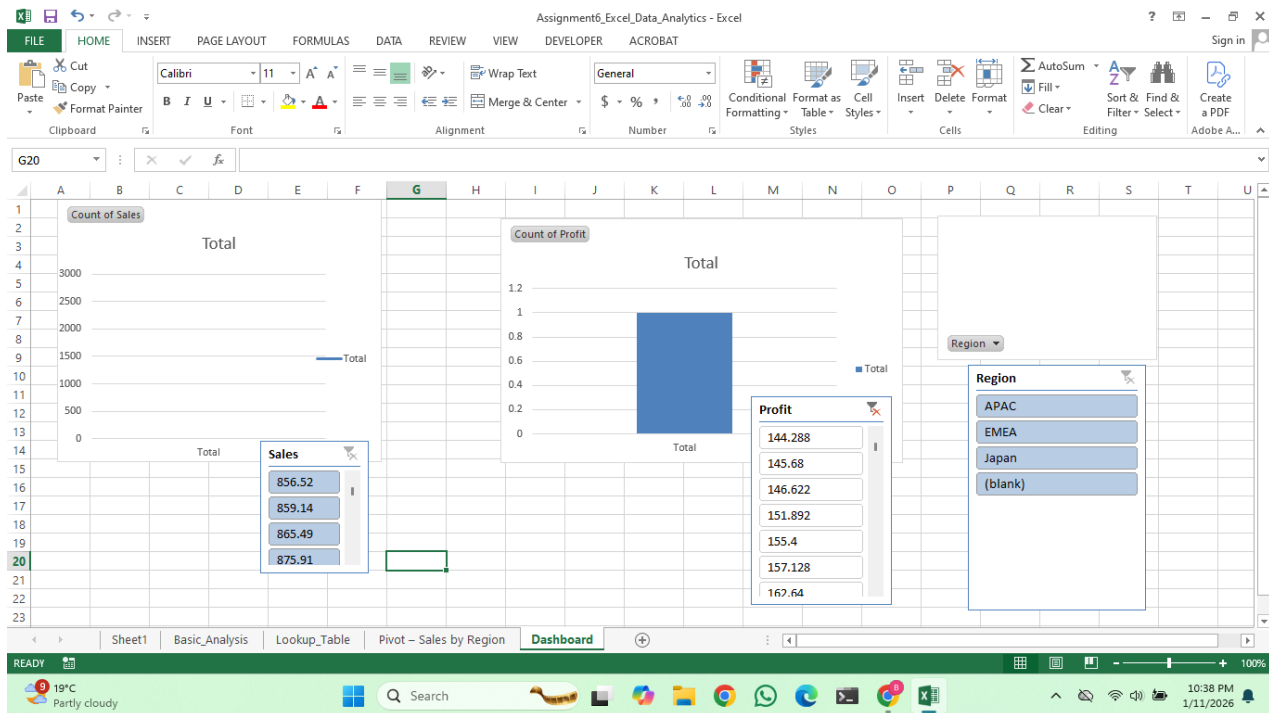
Total

Count of Profit

Total

Sheet1 Basic_Analysis Lookup_Table Pivot - Sales by Region Dashboard

COUNT: 6 10:38 PM 1/11/2026



TASK 7: Conceptual Questions

18. Why is Excel still widely used in Data Analytics?

Excel is widely used in data analytics because it is easy to learn, flexible, and powerful. It allows users to clean data, apply formulas, create pivot tables, and build dashboards without coding. Excel is commonly used in companies for reporting, quick analysis, and decision-making, making it an essential tool for data analysts.

19. What is the difference between COUNT() and COUNTA()?

- **COUNT()** counts only cells that contain numeric values.
- **COUNTA()** counts all non-empty cells, including text, numbers, and symbols.

Example:

If a column has numbers and text, COUNT() will count only numbers, while COUNTA() will count both numbers and text.

20. What is a Pivot Table and why is it important?

A Pivot Table is a powerful Excel tool used to summarize and analyze large datasets quickly. It helps in grouping data, calculating totals, averages, and comparing values across categories. Pivot tables are important because they allow fast analysis without changing the original data.

21. What are slicers and how do they help in dashboards?

Slicers are visual filtering tools used in Excel dashboards. They allow users to filter data by clicking buttons such as Region, Category, or Year. Slicers make dashboards interactive and user-friendly by enabling quick and dynamic data analysis.

22. Why is data cleaning important before analysis?

Data cleaning is important because raw data often contains errors, duplicates, missing values, and inconsistent formatting. Cleaning data improves accuracy, reliability, and quality of analysis. Proper data cleaning ensures correct insights and better decision-making.