

# Telangana Weather Data Analysis(Rainfall Analysis)

527.26K

Average Annual Rainfall

2.11M

TotalRainfall

690K

Total Records

0.22

AverageRainyDay

TotalRainfall by Year

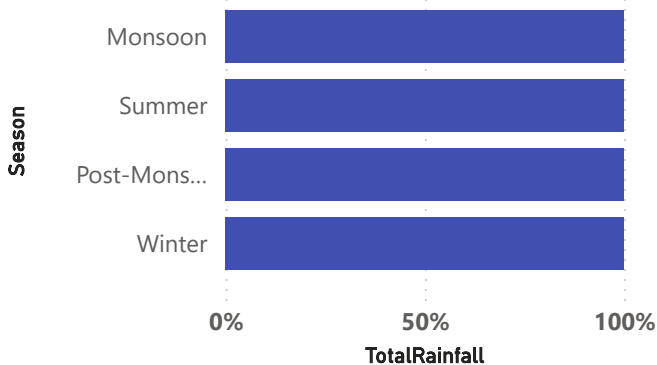


Date

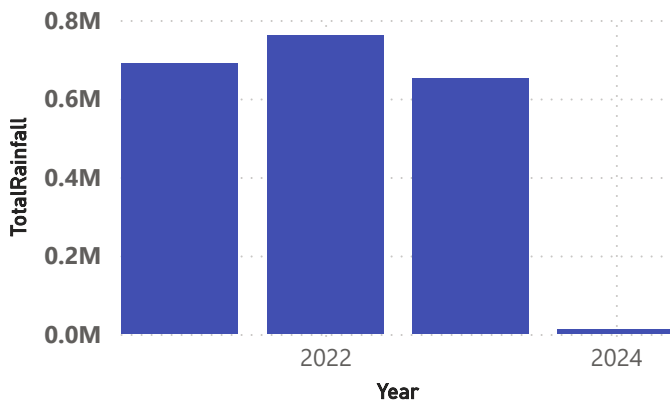
01-04-2021

30-04-2024

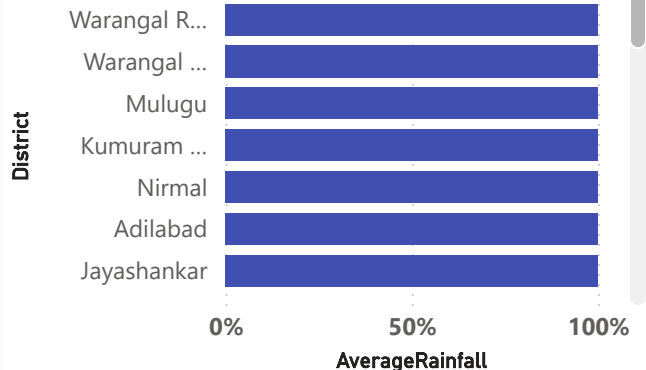
TotalRainfall by Season



TotalRainfall by Year



AverageRainfall by District



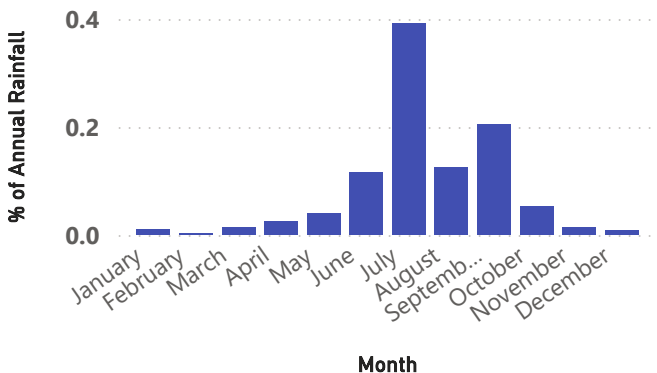
Season

- ☐ Monsoon
- ☐ Post-Monsoon
- ☐ Summer
- ☐ Winter

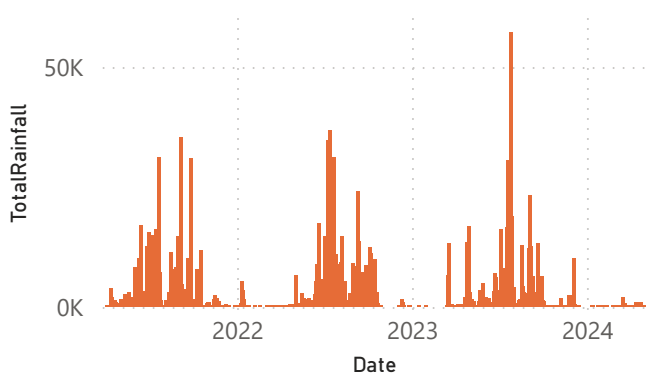
District

- ☐ (Blank)
- ☐ Adilabad
- ☐ Bhadradi Kotha...
- ☐ Hanumakkonda
- ☐ Hanumakonda

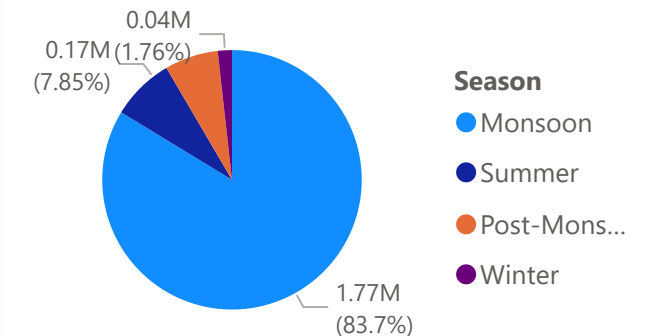
% of Annual Rainfall by Month



TotalRainfall by Date



Total Annual Rainfall by Season



# Telangana Weather Data Analysis(Temperature Insights)

21.77

Avg Min Temp

33.97

Avg Max Temp

22.68M

Sum of Max Temp (°C)

14.53M

Sum of Min Temp (°C)

Sum of Temperature by Date

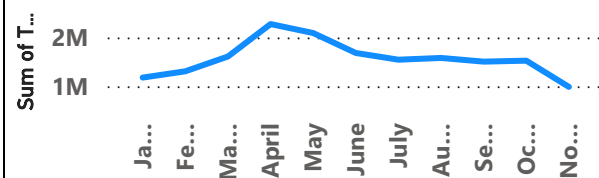
21.05K

Year

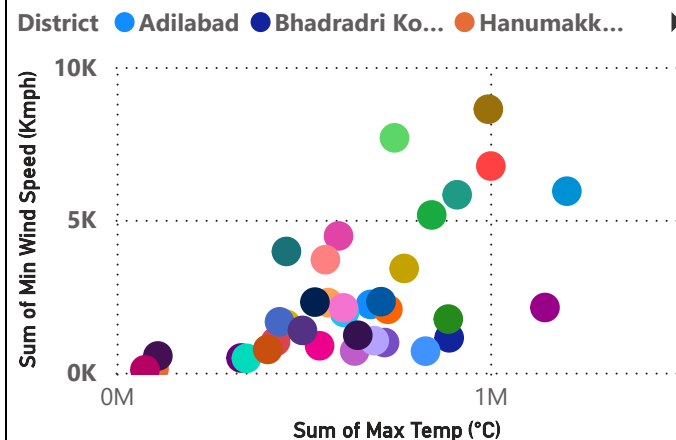
2021

2024

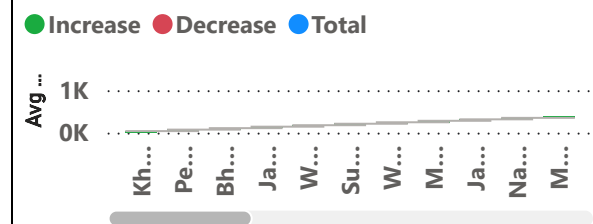
Sum of Temperature by Month



Sum of Max Temp (°C) and Sum of Min Wind Speed (Kmph) by District



Avg Max Temp by District



Season

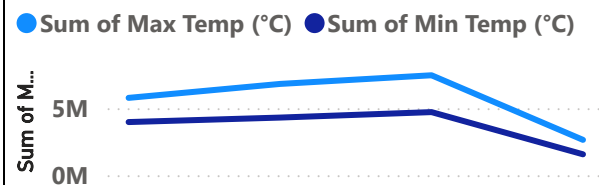
☐ Monsoon

☐ Post-Monsoon

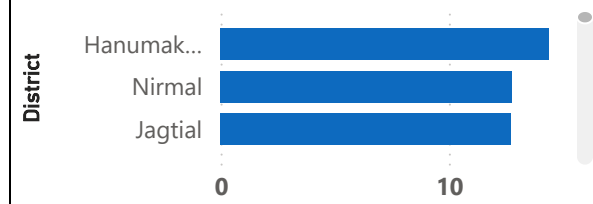
☐ Summer

☐ Winter

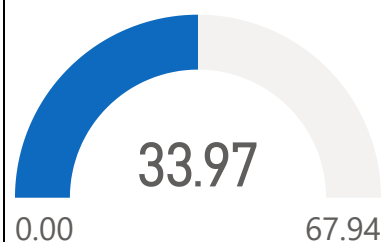
Sum of Max Temp (°C) and Sum of Min Temp (°C) by Year



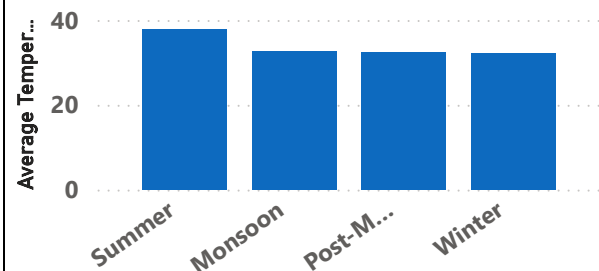
TempRange by District



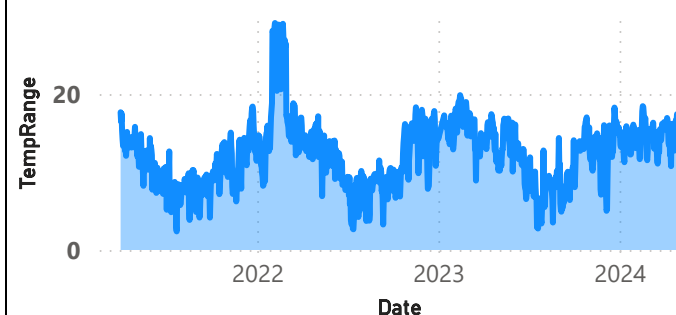
Average Temperature



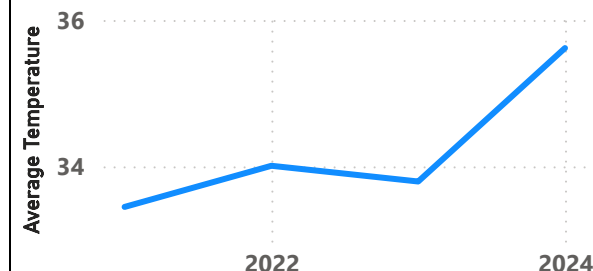
Average Temperature by Season



TempRange by Date



Average Temperature by Year



# Telangana Weather Data Analysis(Humidity Patterns)

89.18

Ava Humidity

59.53M

Sum of Max Humidity (%)

31.09M

Sum of Min Humidity (%)

101.00

Humidity Range

Avg Humidity by Season



Daily Humidity Range by District



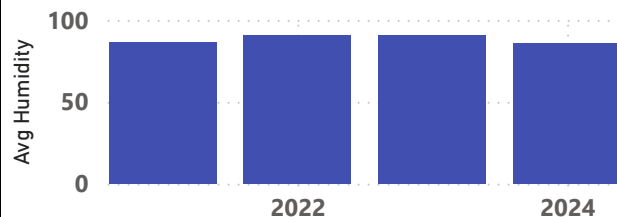
Month Name Humidity Range Avg Humidity

Month Name	Humidity Range	Avg Humidity
April	101.00	66.44
April	101.00	80.12
April	101.00	86.42
Total	101.00	89.18

Year



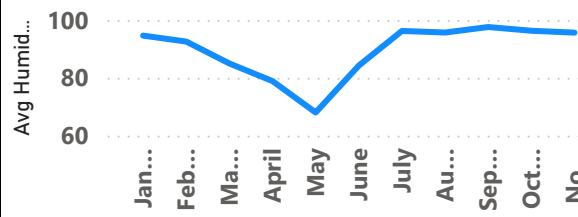
Avg Humidity by Year



Extreme Humidity Days by District



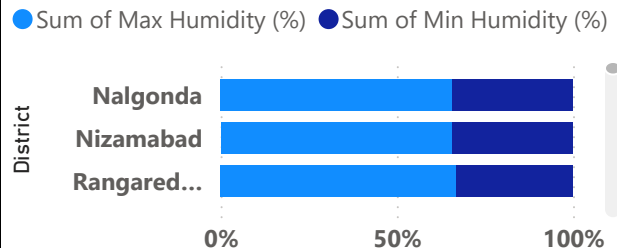
Avg Humidity by Month



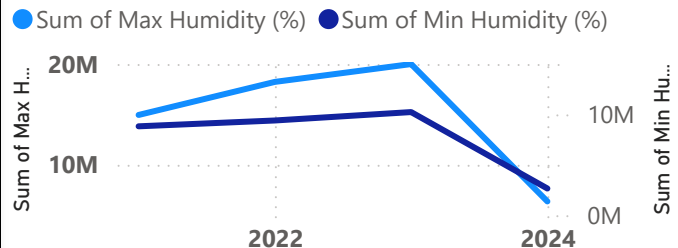
Season

- ☐ Monsoon
- ☐ Post-Monsoon
- ☐ Summer
- ☐ Winter

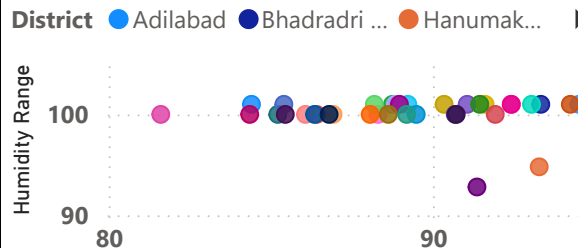
Sum of Max Humidity (%) and Sum of Min Humidity (%) by District



Sum of Max Humidity (%) and Sum of Min Humidity (%) by Year



Avg Humidity and Humidity Range by District



District

- ☐ (Blank)
- ☐ Adilabad
- ☐ Bhadrachalam
- ☐ Hanumakkonda
- ☐ Hanumakkonda

# Telangana Weather Data Analysis(Wind Speed Analysis)

13.18

Avg Wind Speed

39.11K

Sum of Max Wind Speed (Kmph)

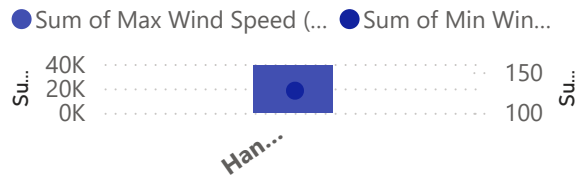
127.20

Sum of Min Wind Speed (Kmph)

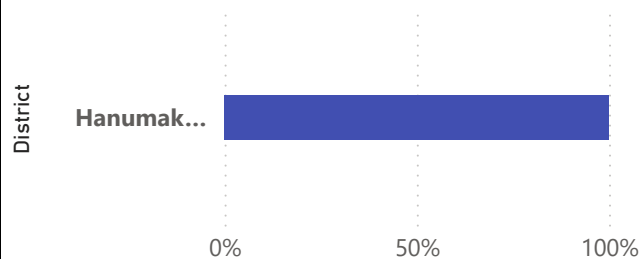
13.14

Daily Wind Range

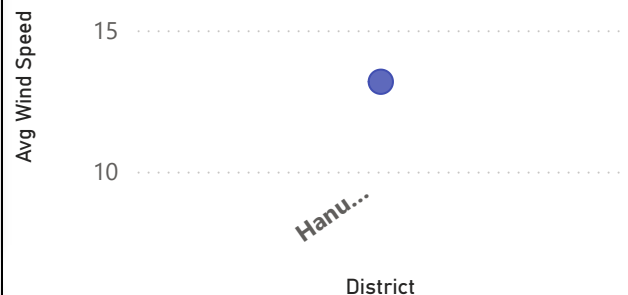
Sum of Max Wind Speed (Kmph) and Sum of Min Wind Speed (Kmph) by District



Daily Wind Range by District



Avg Wind Speed and Sum of Max Wind Speed (Kmph) by District



Year

2021

2024



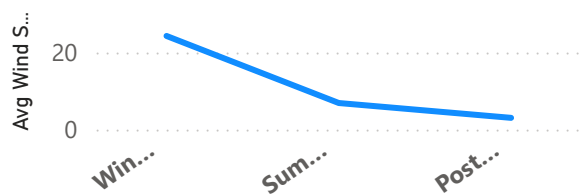
Season

☐ Post-Monsoon


☐ Summer

☐ Winter

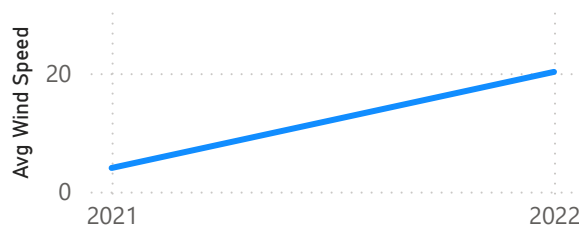
Avg Wind Speed by Season



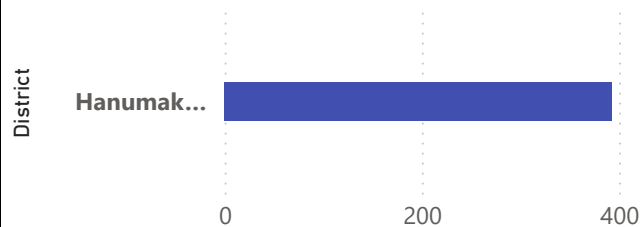
Sum of Max Wind Speed (Kmph) and Sum of Min Wind Speed (Kmph) by Year



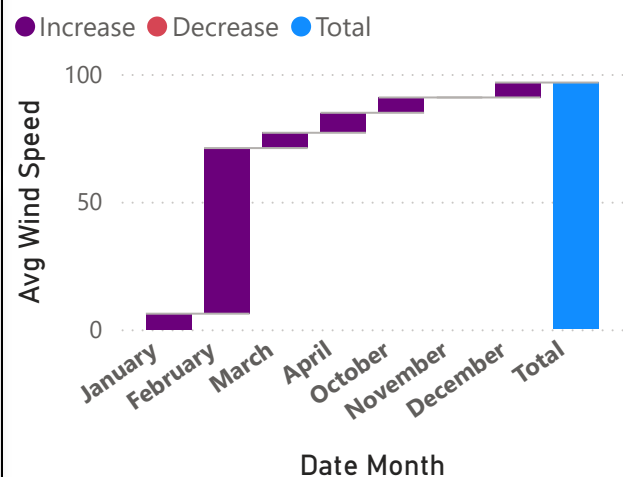
Avg Wind Speed by Year



Extreme Wind Days by District



Avg Wind Speed by Month



District

☐ (Blank)

☐ Adilabad

☐ Bhadradi Kothagudem

☒ Hanumakkonda

☐ Hanumakkonda

# Telangana Weather Data Analysis (Comprehensive Weather) Insights

33.91

Average Temperature

84.41

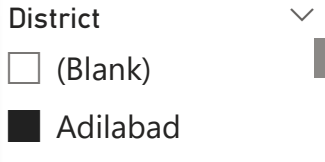
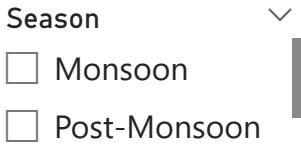
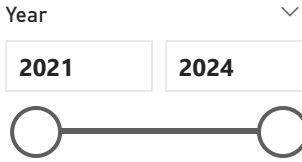
Ava Humidity

8.55

Avg Wind Speed

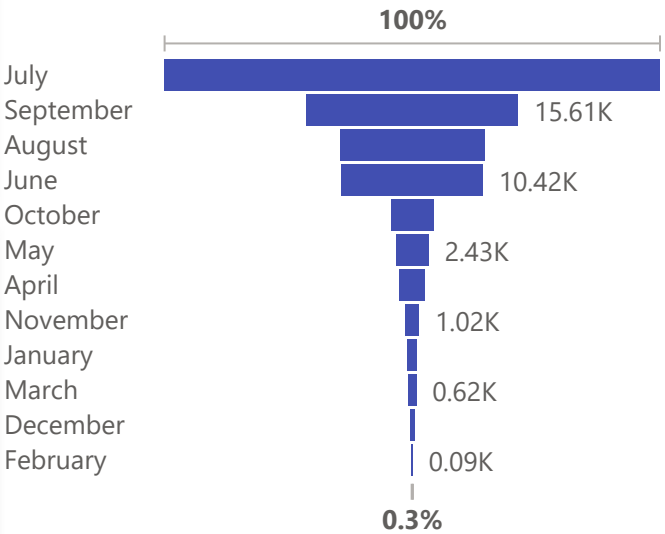
83.4...

TotalRainfall

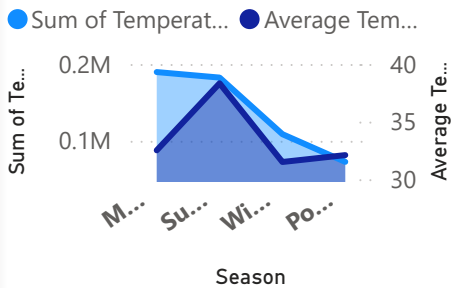


District	TotalRainfall	Average Temperature	Avg Humidity	Avg Wind Speed
Adilabad	83,472.00	33.91	84.41	8.55
Total	83,472.00	33.91	84.41	8.55

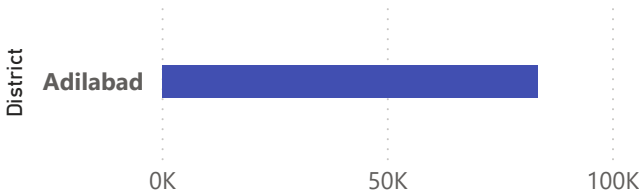
TotalRainfall, Avg Humidity and Avg Wind Speed by Month Name



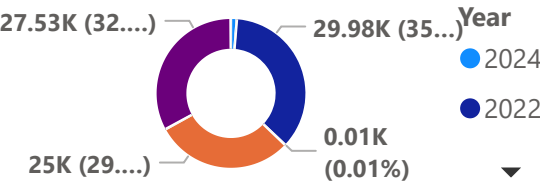
Sum of Temperature and Average Temperature by Season



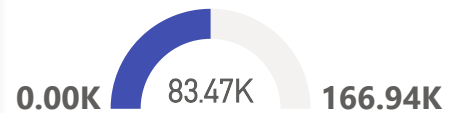
TotalRainfall and Average Temperature by District



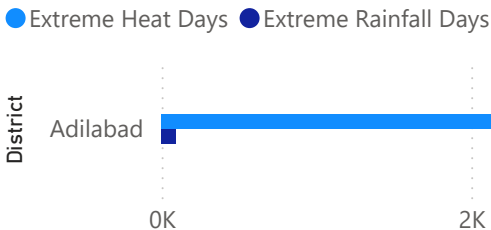
Average Temperature, TotalRainfall, Avg Wind Speed and Avg Humidity by Year



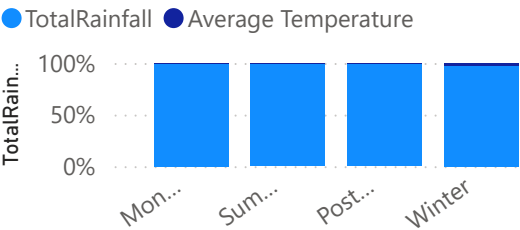
TotalRainfall



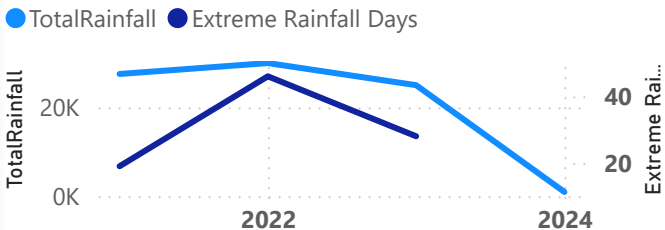
Extreme Heat Days and Extreme Rainfall Days by District



TotalRainfall and Average Temperature by Season



TotalRainfall and Extreme Rainfall Days by Year



% of Annual Rainfall by Month

