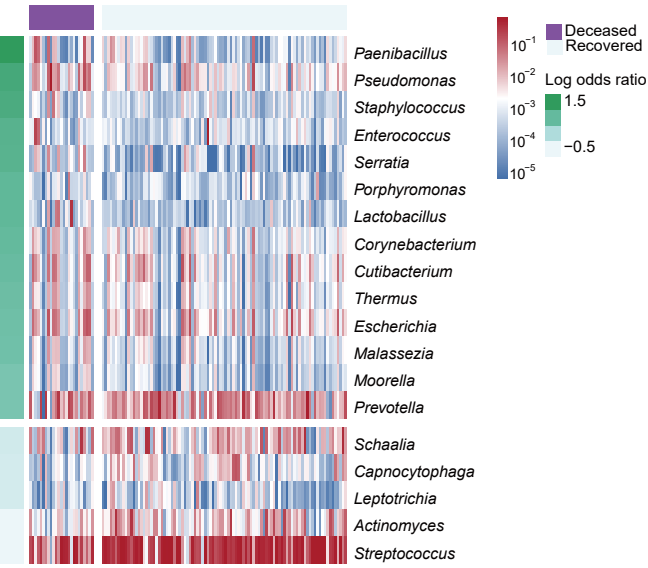
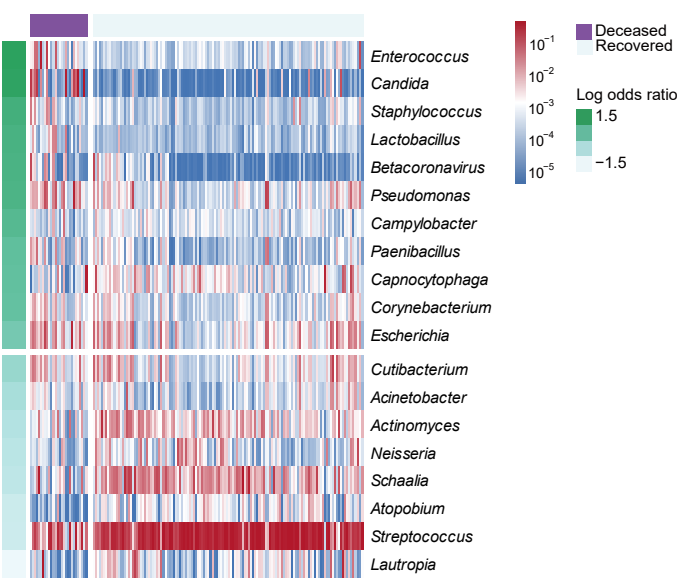


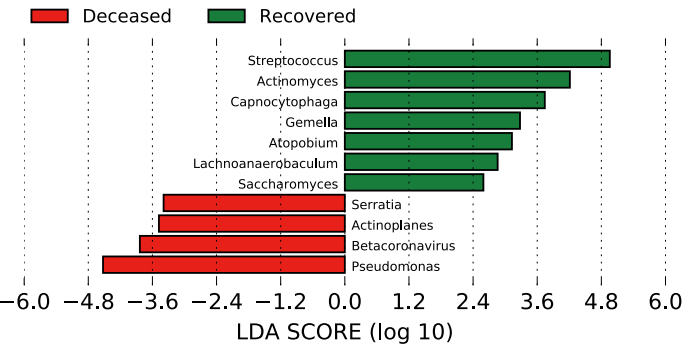
A



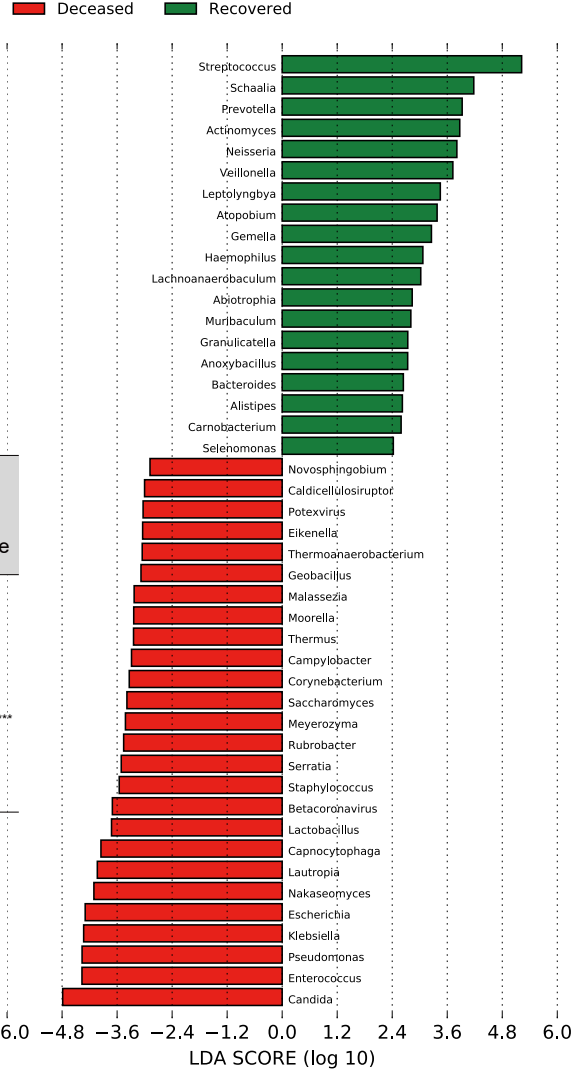
B



C



D



E

Predictor	Univariate		Multivariate	
	Hazard ratio (CI)	P value	Hazard ratio (CI)	P value
<i>Streptococcus</i>	0.68 (0.48-0.97)	0.035*	0.78 (0.48 – 1.28)	0.323
<i>Serratia</i>	1.85 (1.25-2.73)	0.002**	1.49 (0.96 – 2.33)	0.078
Age	1.07 (1.03-1.11)	0.001**	1.07 (1.03 – 1.11)	<0.001***
High-grade antibiotic	6.66 (1.95-22.72)	0.002**	3.06 (0.67 – 14.00)	0.150

CI = Confidence interval (95%).