

Welcome to the Austin Real Estate Insights Tool Page!

In this tool, you will find a variety of views to help you evaluate current listings in Austin, Texas. Please use the buttons to the right to navigate these views and have fun exploring!



Summary View



Location View



School View



Feature View

Austin Housing Data Insights: **Summary**

Views



Filter Panel

Property Count

15,171

Median Home Price

\$340K

Median Lot Size(SqFt)

7,840

Median Living Size(SqFt)

1698

Avg. Home Price: \$382,371

Most Expensive House: \$13,500,000

Least Expensive Price: \$5,500

Avg. Lot Size (SqFt): 15.18K

Largest Lot (SqFt): 1,508,482,800


Smallest Lot (SqFt): 100

Avg. Living Area (SqFt): 1.86K --

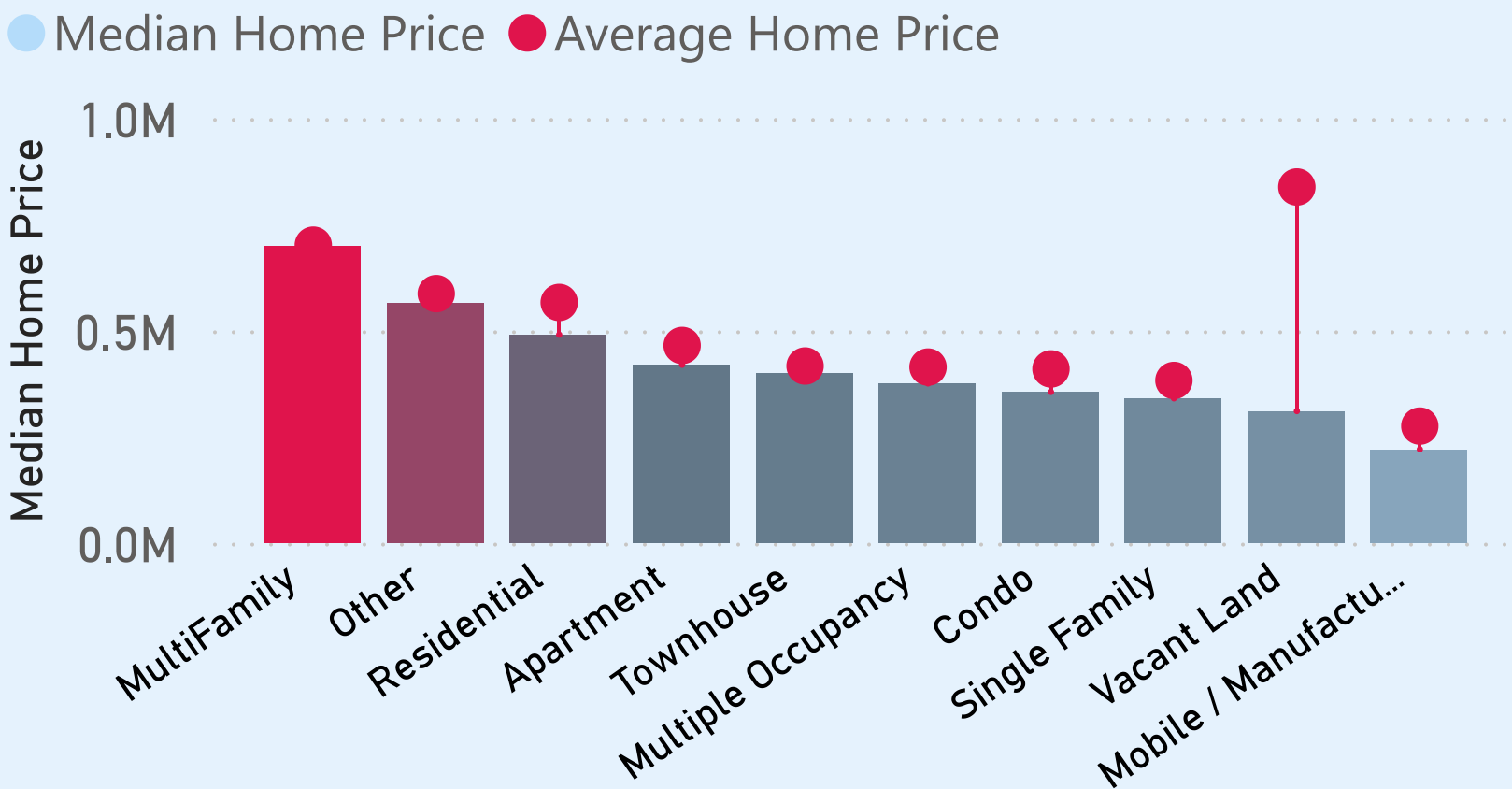
Largest living Area (SqFt): 109K

Smallest Living Area (SqFt): 300

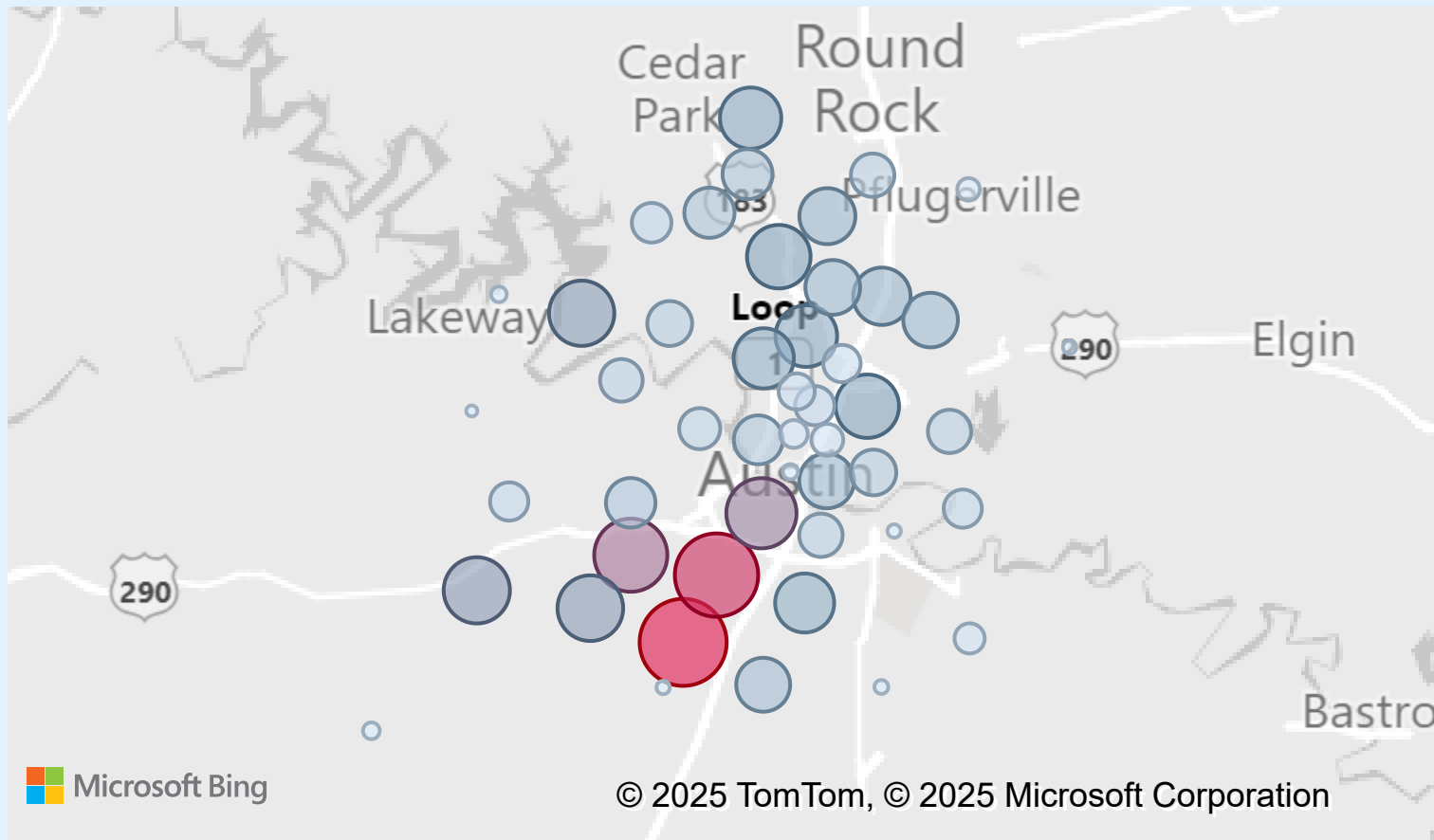
Number of Properties of Home Type



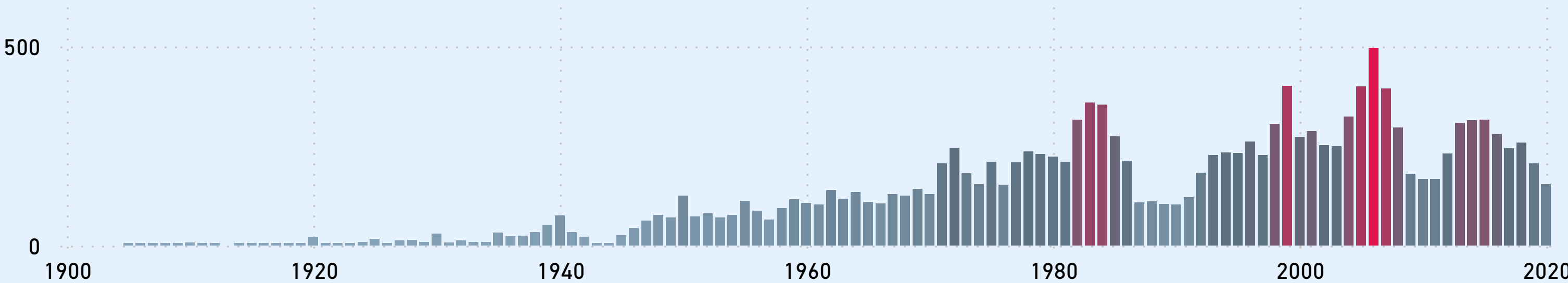
Difference Between Median & AVG Home Price by Type



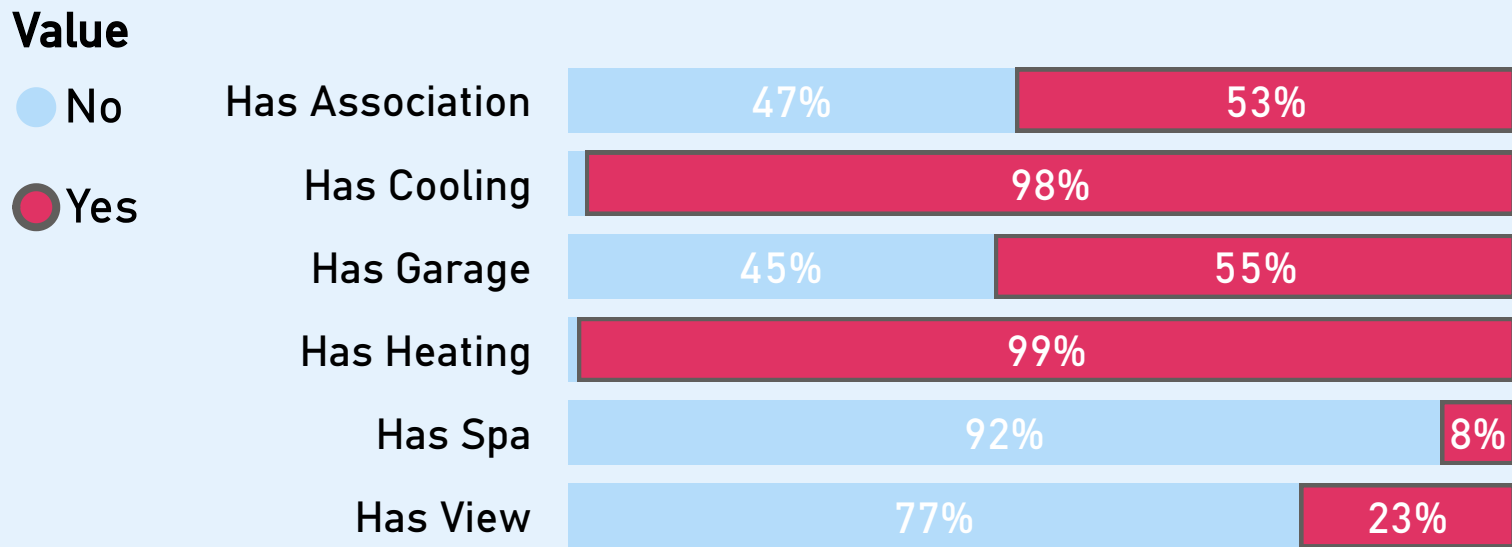
Number of Properties by Zip Code



Number of Properties Available by Build Year



Percentage of Properties by Feature



Address Current Viewing:
▼

Wickersham Ln

City

Austin

Zipcode

78741

\$171,018,7...

Listing Price

832529687

Living Area (SqFt)

6,790,356,...

Lot Size (SqFt)

Home Type	# of Stories	# of Bathrooms	# of Bedrooms	# of Parking Spaces	GarageSpace
Apartment	1	0.0	0	0	0
Single Family	1	0.0	0	0	0
Vacant Land	1	0.0	0	0	0
Apartment	2	0.0	0	0	0

# of Appliances	# of Accessibility Features	# of Community Features	# of Patio & Porch Features	# of Waterfront Features	# of Window Features
0	0	0	0	0	0
0	0	0	0	0	1
0	0	1	0	0	0