

Hotel Trends

02/01/2018

14/09/2020

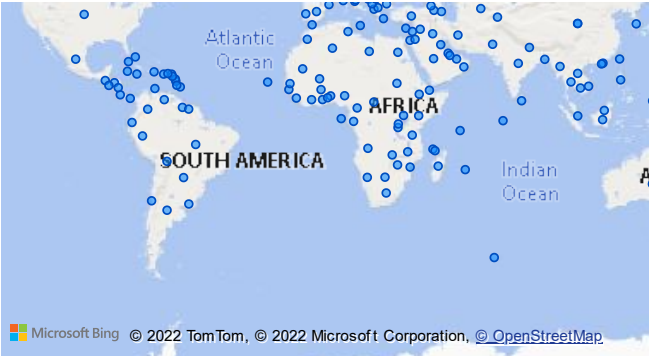
Hotel T...

All

Country

All

Country



\$29.12M

Revenue

\$104.47

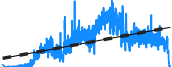
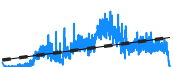
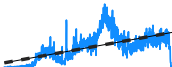
Average of Daily Rate

367.78K

Total nights

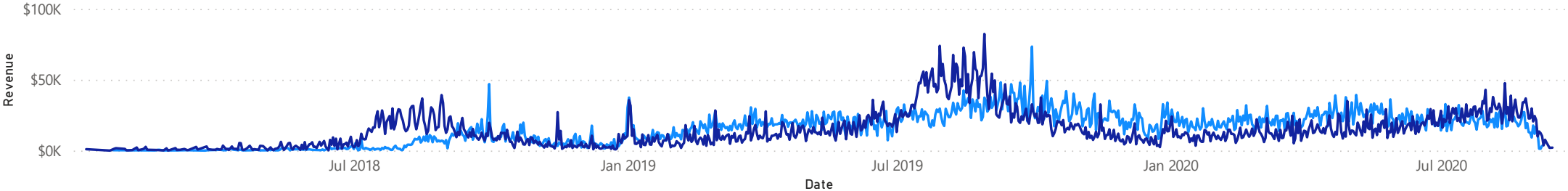
25.81%

Average of Discount



Revenue by Date and Hotel Type

Hotel Type ● City Hotel ● Resort Hotel



Year	Revenue	Repeat Guests	Cancellations	Required Parking Spaces
2018	\$3,725,019.5485000405	367.00	3,190.00	1,283.00
2019	\$15,497,129.454499731	2,010.00	15,512.00	5,161.00
2020	\$9,896,131.0544999056	1,381.00	8,005.00	2,248.00
Total	\$29,118,280.057499677	3,758.00	26,707.00	8,692.00

Revenue by Hotel Type

