

Overview

Dataset info

Number of variables	17
Number of observations	14236
Missing cells	0 (0.0%)
Duplicate rows	0 (0.0%)
Total size in memory	1.8 MiB
Average record size in memory	136.0 B

Variables types

Numeric	4
Categorical	12
Boolean	0
Date	0
URL	0
Text (Unique)	0
Rejected	1
Unsupported	0

Warnings

Amendment_Value is highly skewed ($\gamma_1 = 28.90404923$)

Amendment_Value has 13950 (98.0%) zeros

Commodity has a high cardinality: 538 distinct values

Estimated_Trade_Coverage has constant value "No"

Limited_Tendering_Reason has 12556 (88.2%) zeros

Original_Value is highly skewed ($\gamma_1 = 39.28075032$)

Skewed

Zeros

Warning

Rejected


Zeros

Skewed

Variables

Amendment_... Numeric	Distinct count	70	Mean	3418.978056
	Unique (%)	0.5%	Minimum	-70070.46
	Missing (%)	0.0%	Maximum	2282859.52
	Missing (n)	0	Zeros (%)	98.0%

Infinite (%) 0.0%
Infinite (n) 0



Toggle details

Commodity
Categorical
Distinct count 538
Unique (%) 3.8%
Missing (%) 0.0%
Missing (n) 0

Toggle details

Common values

Composition

Value	Count	Frequency (%)
PRINTING, DUPLICATING AND BO...	1691	11.9%
Informatics Professional Services	1139	8.0%
Passenger Motor Vehicles	492	3.5%
Services of Individuals - Except Con...	441	3.1%
Consulting Services	385	2.7%
ADP Software	369	2.6%
Office Furniture	310	2.2%
Automatic Data Processing Equipme...	298	2.1%
Harassment (Investigative Services)	292	2.1%
Meat, Poultry and Fish (replaced by ...	270	1.9%
Other values (528)	8549	60.1%

Commodity_R...
Categorical
Distinct count 3
Unique (%) < 0.1%
Yes 10044
No 2519
Unknown 1673

Missing (%)

0.0%

Missing (n)

0

Toggle details

Commodity_T...

Categorical

Distinct count

3

Unique (%)

< 0.1%

Missing (%)

0.0%

Missing (n)

0

Services

9211

Goods

4606

Construction

419

Toggle details

Country_of_O...

Categorical

Distinct count

25

Unique (%)

0.2%

Missing (%)

0.0%

Missing (n)

0

CA

13712

US

320

GB

40

Other values (22)

164

Toggle details

Entities_Rule

Categorical

Distinct count

3

Unique (%)

< 0.1%

Missing (%)

0.0%

Missing (n)

0

Yes

11990

Unknown

1852

No

394

Toggle details

Entity

Categorical

Distinct count

46

Unique (%)

0.3%

Missing (%)

0.0%

Missing (n)

0

Toggle details

Common values

Composition

Value

Count

Frequency (%)

CSC

5483

38.5%

Value	Count	Frequency (%)
DND	2976	20.9%
CBSA	1899	13.3%
VAC	936	6.6%
ATSSC	379	2.7%
CEO	331	2.3%
StatCan	225	1.6%
CRCC	210	1.5%
HC	207	1.5%
GAC	193	1.4%
Other values (36)	1397	9.8%

Estimated_Tra...
Constant

*This variable is constant
and should be ignored
for analysis*

Constant value No

Exemption
Categorical

**Distinct
count** 3
Unique (%) <
0.1%
Missing (%) 0.0%
Missing (n) 0

Toggle details

Common values

Composition

Value	Count	Frequency (%)
0	14191	99.7%
1	37	0.3%
3	8	0.1%

Exemptions_R... Categorical	Distinct count	2	Yes 14191	
			Unknown 45	
	Unique (%)	< 0.1%		
	Missing (%)	0.0%		
	Missing (n)	0		
Toggle details				

Limited_Tende... Numeric	Distinct count	9	Mean	9.105858387
			Minimum	0
	Unique (%)	0.1%	Maximum	87
	Missing (%)	0.0%	Zeros (%)	88.2%
	Missing (n)	0		
	Infinite (%)	0.0%		
	Infinite (n)	0		
Toggle details				

Statistics	Histogram	Common values	Extreme values
------------	-----------	---------------	----------------

Value	Count	Frequency (%)
0	12556	88.2%
71	673	4.7%
85	531	3.7%
87	232	1.6%
86	111	0.8%
74	83	0.6%
23	27	0.2%
5	16	0.1%
20	7	< 0.1%

Limited_Tende... Categorical	Distinct count	2	Yes 12556	
			Unknown 1680	
	Unique (%)	< 0.1%		

Missing (%) 0.0%**Missing (n)** 0[Toggle details](#)**Original_Value**

Numeric

**Distinct
count** 2748**Unique (%)** 19.3%**Missing (%)** 0.0%**Missing (n)** 0**Infinite (%)** 0.0%**Infinite (n)** 0**Mean** 178557.8704**Minimum** 0**Maximum** 119063654.1**Zeros (%)** 0.1%[Toggle details](#)[Statistics](#)[Histogram](#)[Common values](#)[Extreme values](#)

Quantile statistics

Minimum	0
5-th percentile	10685.28
Q1	14670.31
Median	24885
Q3	55147.05
95-th percentile	303862.5
Maximum	119063654.1
Range	119063654.1
Interquartile range	40476.74

Descriptive statistics

Standard deviation	1916025.891
Coef of variation	10.73055972
Kurtosis	2034.762819
Mean	178557.8704
MAD	265500.3547
Skewness	39.28075032
Sum	2541949843
Variance	3.671155216e+12
Memory size	111.3 KiB

Thresholds_R...

Categorical

**Distinct
count** 3**Unique (%)** < 0.1%**Missing (%)** 0.0%**Missing (n)** 0

No	12911
Yes	1017
Unknown	308

[Toggle details](#)**Trade_Agree...**

Categorical

**Distinct
count** 11**Unique (%)** 0.1%**Missing (%)** 0.0%

Missing (n) 0[Toggle details](#)

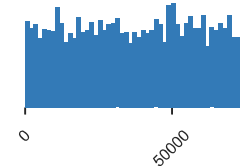
Common values

Composition

Value	Count	Frequency (%)
CFTA	1892	13.3%
NAFTA	1687	11.9%
WTO-AGP	1636	11.5%
CKFTA	1580	11.1%
CPFTA	1545	10.9%
CCFTA	1461	10.3%
CHFTA	1409	9.9%
CPaFTA	1382	9.7%
CCoFTA	1382	9.7%
CETA	251	1.8%

Unnamed_0
Numeric

Distinct count	14236	Mean	36630.87005
Unique (%)	100.0%	Minimum	8
Missing (%)	0.0%	Maximum	73082
Missing (n)	0	Zeros (%)	0.0%
Infinite (%)	0.0%		
Infinite (n)	0		

[Toggle details](#)Year
Categorical

Distinct count	3	2018	7700
Unique (%)	< 0.1%	2017	4635
Missing (%)	0.0%	2019	1901

Missing (n) 0

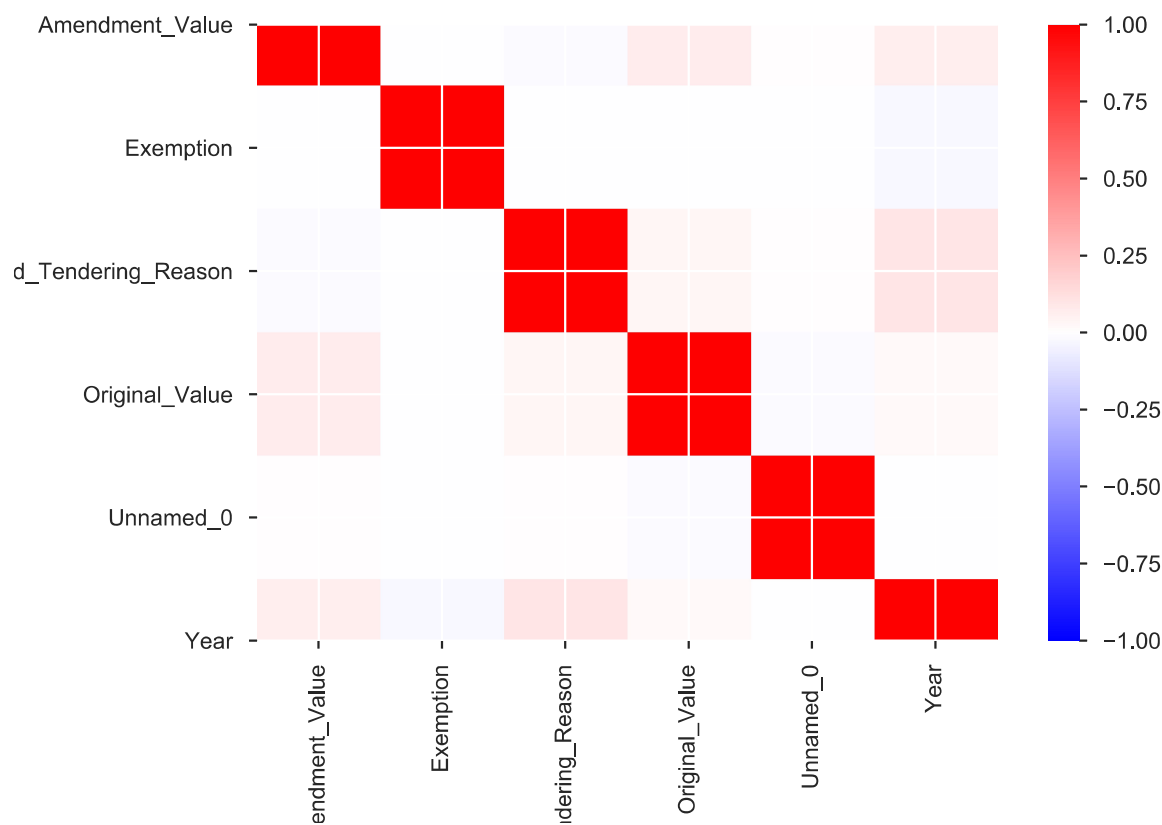
[Toggle details](#)

Correlations

Pearson's r

Spearman's ρ Kendall's τ Cramér's V (ϕ_c)

Recoded

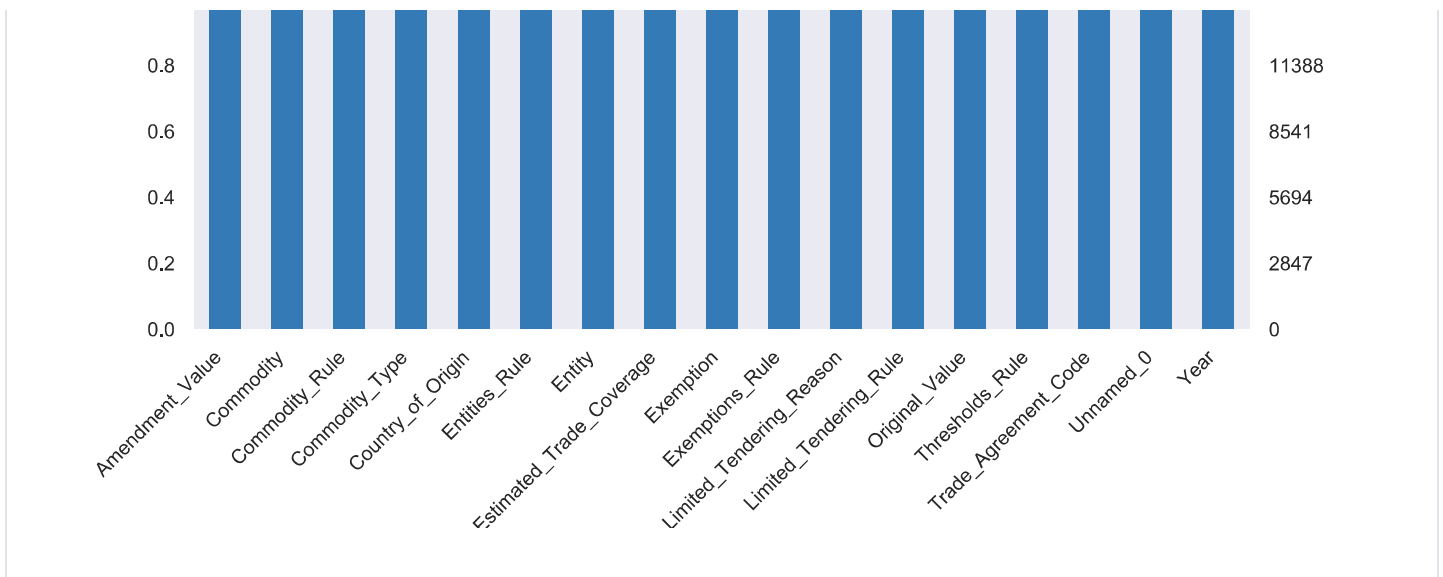


Missing values

Count

Matrix





Sample

First rows

	Amendment_Value	Commodity	Com
0	0.0	Grounds Maintenance	Unkr
1	0.0	Heating, Ventilation and Air Conditioning Maintenance & Inspection Services	Yes
2	0.0	Heating, Ventilation and Air Conditioning Maintenance & Inspection Services	Unkr
3	0.0	Marine Hardware and Hull Items	Unkr
4	0.0	Tableware	Yes
5	0.0	Tableware	Yes
6	0.0	Tableware	Yes
7	0.0	Tableware	Yes
8	0.0	Tableware	Yes
9	0.0	Tableware	Yes

Last rows

	Amendment_Value	Commodity
14226	0.0	Laboratory Equipment and Supplies
14227	0.0	Laboratory Equipment and Supplies
14228	0.0	Laboratory Equipment and Supplies
14229	0.0	Laboratory Equipment and Supplies
14230	0.0	Laboratory Equipment and Supplies
14231	0.0	Laboratory Equipment and Supplies
14232	0.0	Specialized Shipping and Storage Containers
14233	0.0	Specialized Shipping and Storage Containers
14234	0.0	Heating, Ventilation and Air Conditioning Maintenance & Inspection Services
14235	0.0	Heating, Ventilation and Air Conditioning Maintenance & Inspection Services

Report generated with pandas-profiling (<https://github.com/pandas-profiling/pandas-profiling>).