



Formação Power BI Analyst

Desafio de Projeto DIO

Sales Report

Selecione a data:

01/09/2013

01/12/2014



118,73 Mi

Total de Vendas

1,13 Mi

Unidades Vendidas

9,21 Mi

Descontos

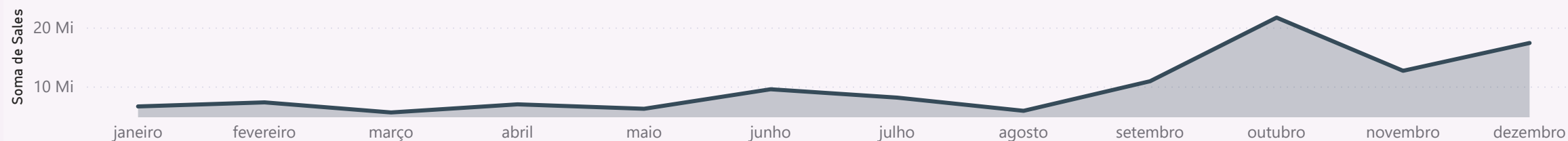
16,89 Mi

Profit

101,83 Mi

COGS

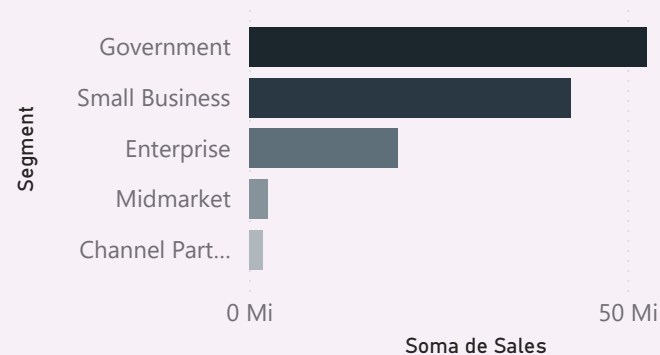
Vendas por Mês



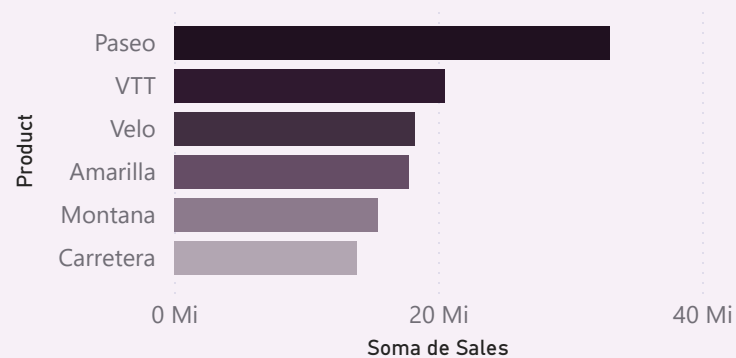
Sales x Segment

Bar Chart

Pie Chart



Sales x Product



Sales x Country

Treemap

Map Chart





Report de Lucro Detalhado

2013

2014

Ano



2013

Country



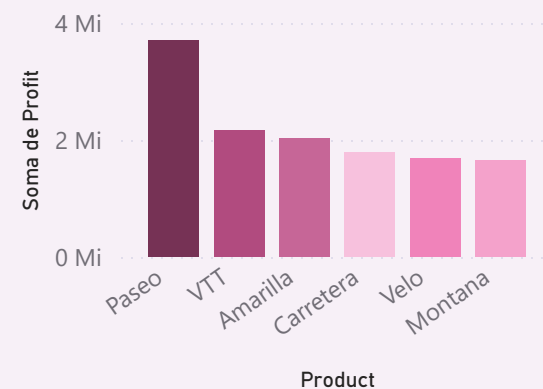
Soma de Profit

13.015.237,75


2014

13.015.237,75

Profit x Product



Profit x Segment



Profit por Trimestre

