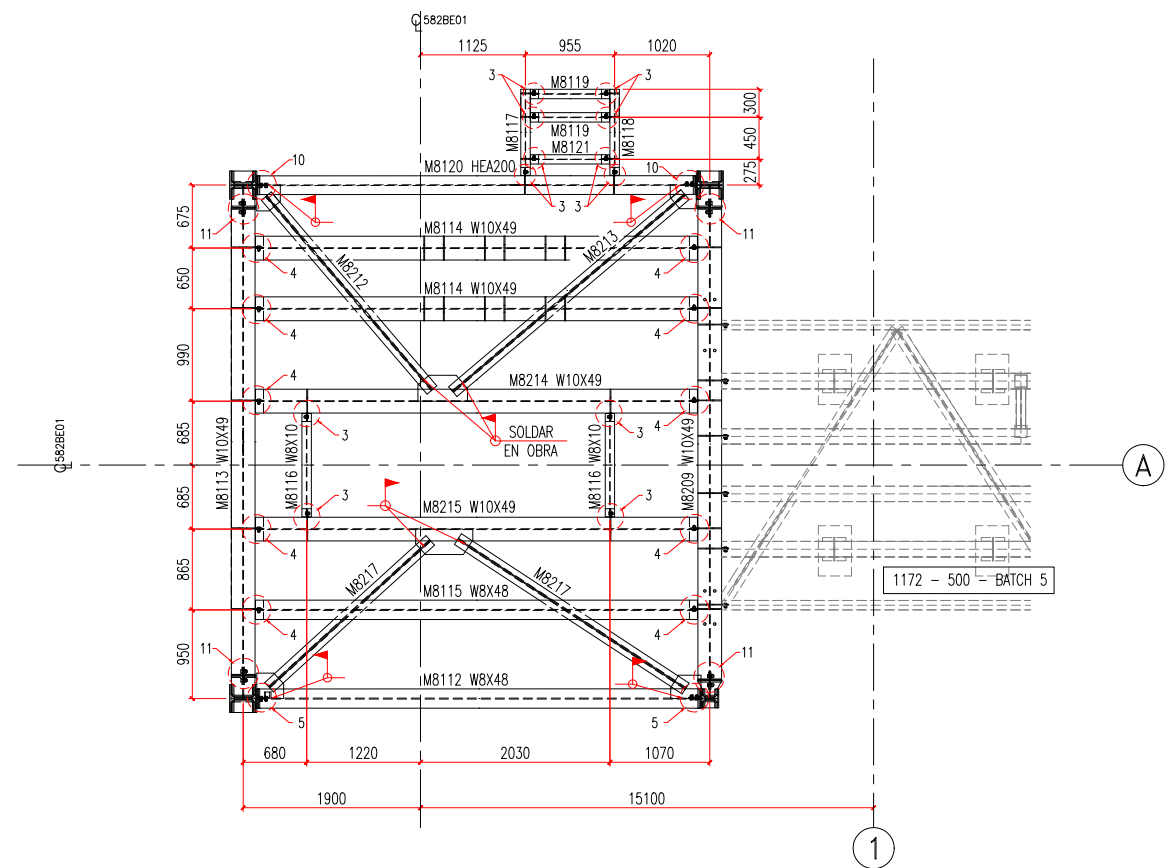
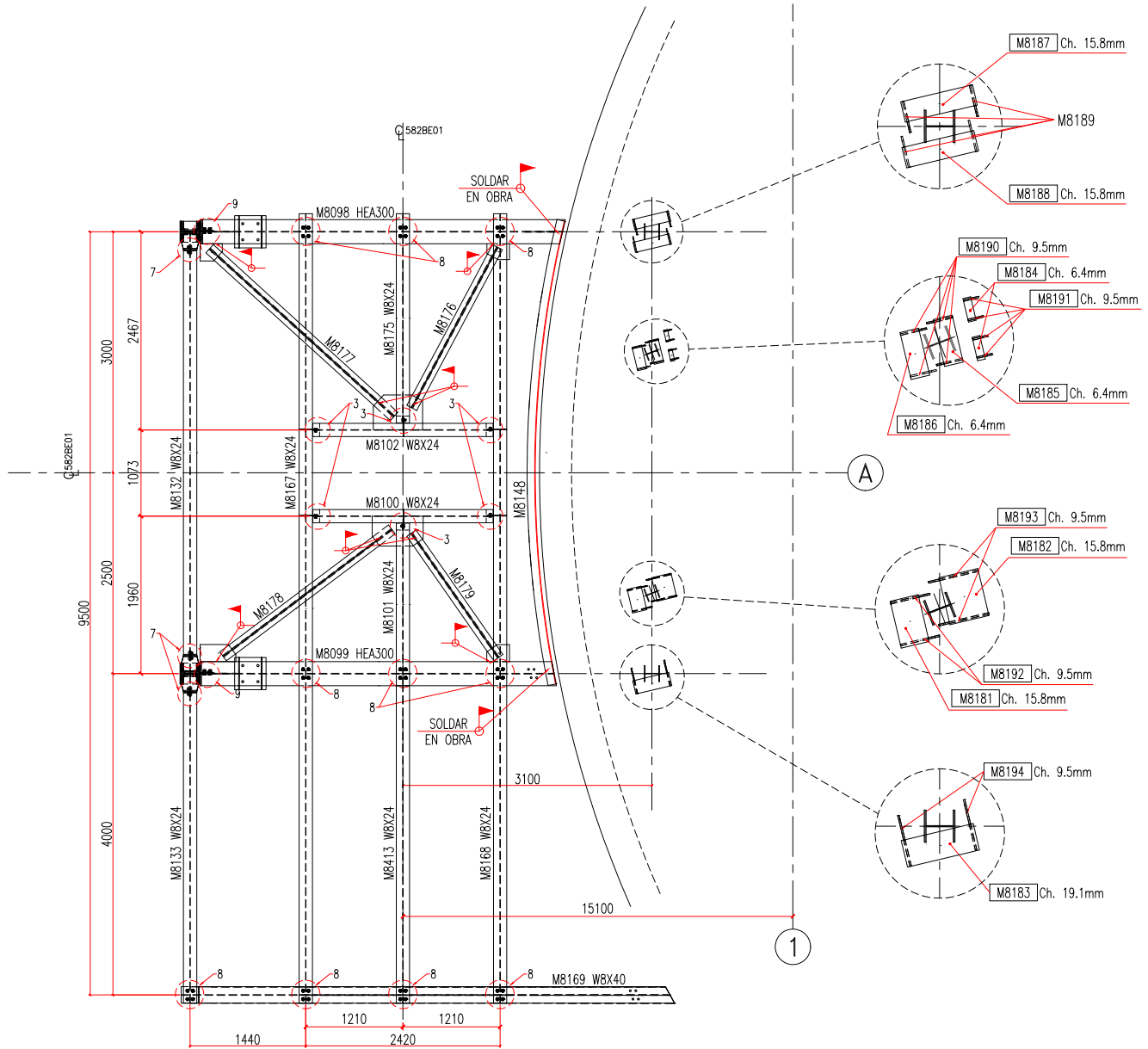


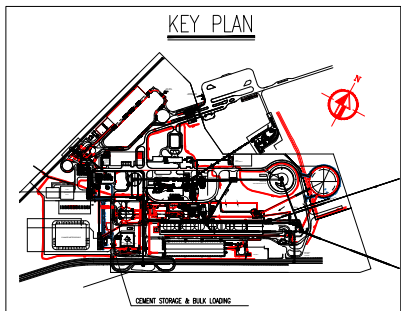
PLANTA N.S.P./PLAN VIEW T.O.S. EL.+75.000
ESC: 1:80



PLANTA N.S.P./PLAN VIEW T.O.S. EL.+78.000
ESC: 1:80



PLANTA N.S.P./PLAN VIEW T.O.S. EL.+72.968
ESC: 1:80



0	06-23-2020	ENG	ENG	ENG	Issued for erection	
REVISION N°	DATE	APPROVER	REVISER	DRAFT	MODIFICATIONS	
					DRW.TITLE BATCH 8 - PLANTAS	
					DRW. NO. F112-581,621-B8-002-00	0
					DATE 06-23-2020	SCALE INDICADAS REVISION
REVISION N°	DATE	APPROVER	REVISER	DRAFT	MODIFICATIONS	
					PROJECT L'Amal Line 2 - EPC Project	
					DEPT. RAW MATERIAL PROPORTIONING STATION	
					DRW.TITLE BATCH 8 - PLANTAS	
					DRW. NO. F112-581,621-B8-002-00	REVISION 0
					DATE 06-23-2020	SCALE INDICATED TOTAL