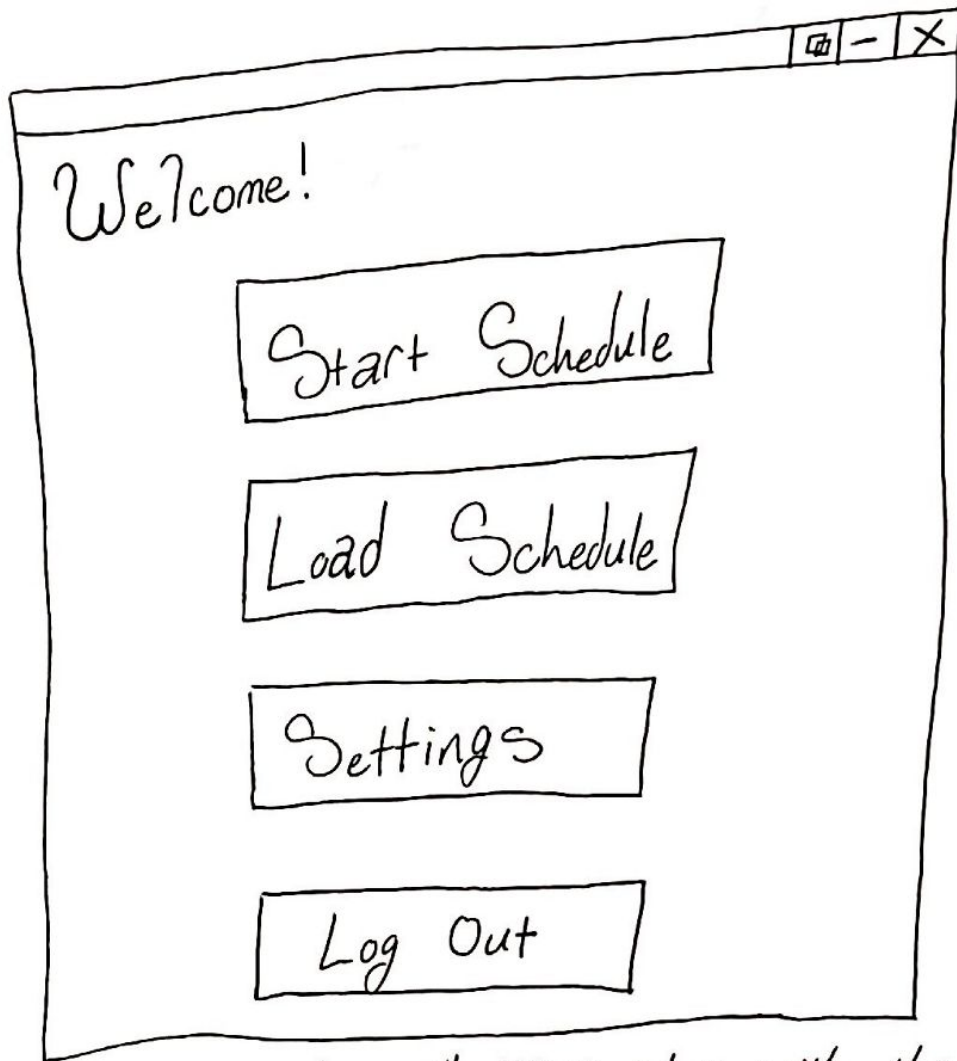


Start-Up / Welcome Screen



Welcome!

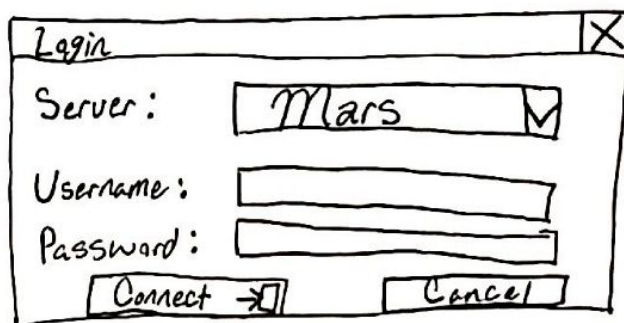
Start Schedule

Load Schedule

Settings

Log Out

* On start up, this window will appear, along with the pop-up window pictured below. The administrator will be able to select the server that they would like to work from, and log in with their credentials.



Login

Server: Mars

Username:

Password:

Connect Cancel

Once they have logged in, the pop-up will go away, and they will be presented with multiple options.

DB Maint

Click "Add Class" →

Add Class
Edit Class
Remove Class

Add Teacher
Edit Teacher
Remove Teacher

Type in class info →

Add Class

Name

Teacher

Course Num

Length

Section

Save Clear Cancel

Each button will show different input fields.

①

Class List

Spring 15

Number of Classes/sections

Teacher

Num Online Classes

CSCI 150

CSCI 190

Input number of classes needed for the semester

Input the number of online classes as these will appear diff.

Cancel

Next

* Teacher input is optional, and could be pre-populated.

②

CSCI150.01
CSCI150.02

(Four wavy lines representing a list)

Select ~ teacher

Gunnnett	V
Samimi	
Ringenberg	
<hr/>	
<hr/>	

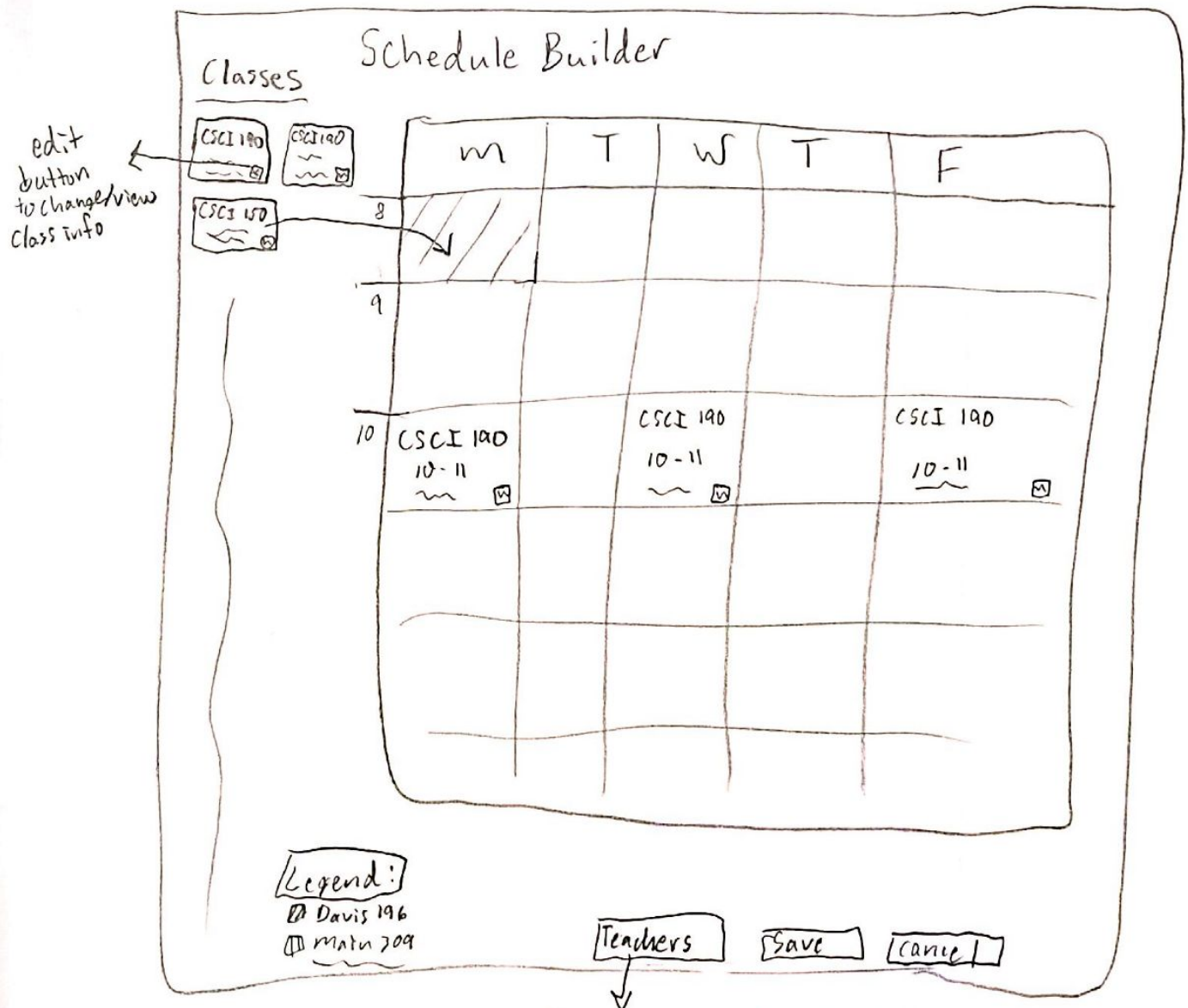
	V
--	---

	V
--	---

Next.

forgot a class option

2



View a quick teacher schedule based on what's currently on the weekly schedule

* Drag a class to a time spot and it will allow to specialize in a pop-up screen.

③ Pop-up

Can be pre-populated
if updated

Class : CSCI 150

Name

CourseNum:

Start:

End:

Repeating:

☐ ☐ ☐ ☐ ☐
M T W H F

Faculty Hours Tab

Week	M	T	W	H	F
Bennett					
Ringgold					

pop up

Gunnett

Start:

End:

Reports

Print to Excel

M	T	W	Th	F

Week

Mon

Tues

Wed

Thurs

Fri

Gunnnett

Mingenberg

③

4-year Projections

Spring 2016 - 20183

course	Spring 16	Fall 16	Spring 17	~~~~~
CSCI 150	1D	1N		
CSCI 190				
~				
~				
~				