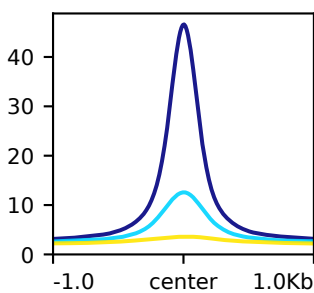
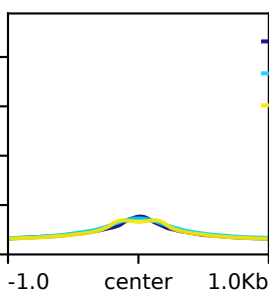


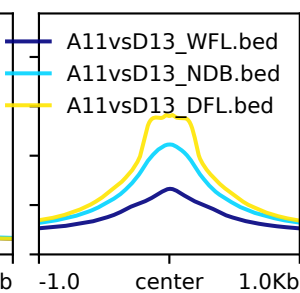
HOXA11 PFL wt



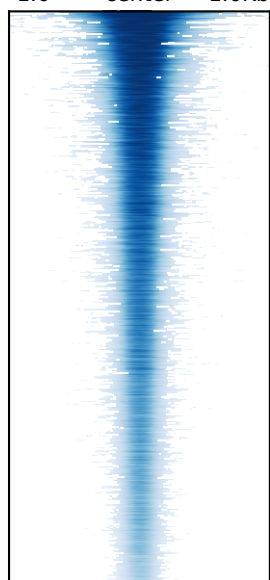
HOXD13 PFL inv2



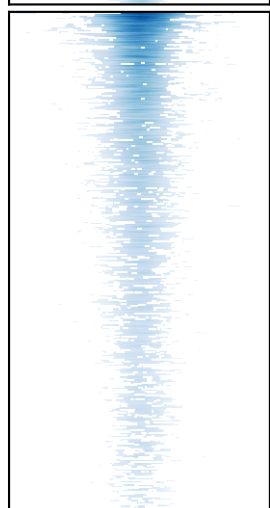
HOXD13 DFL wt




A11vsD13_WFL.bed






A11vsD13_NDB.bed



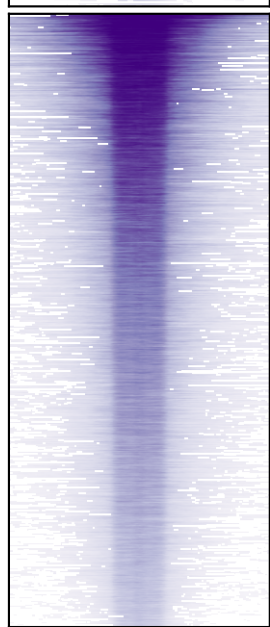
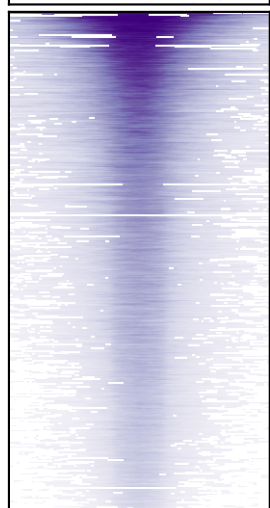

A11vsD13_DFL.bed



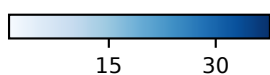
-1.0 center 1.0Kb
gene distance (bp)



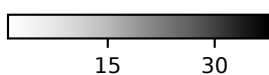
-1.0 center 1.0Kb
gene distance (bp)



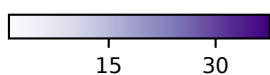
-1.0 center 1.0Kb
gene distance (bp)



15 30



15 30



15 30