



Visio NoBounds_{Beta}

Quem somos?

VisioLab - UFPB

Iron Araújo | João Janduy | José Alves





























A solução

Data Analysis 

Machine Learning 

Matching 



1º Nível

- Recomendação de compra
- Alto grau de ubiquidade

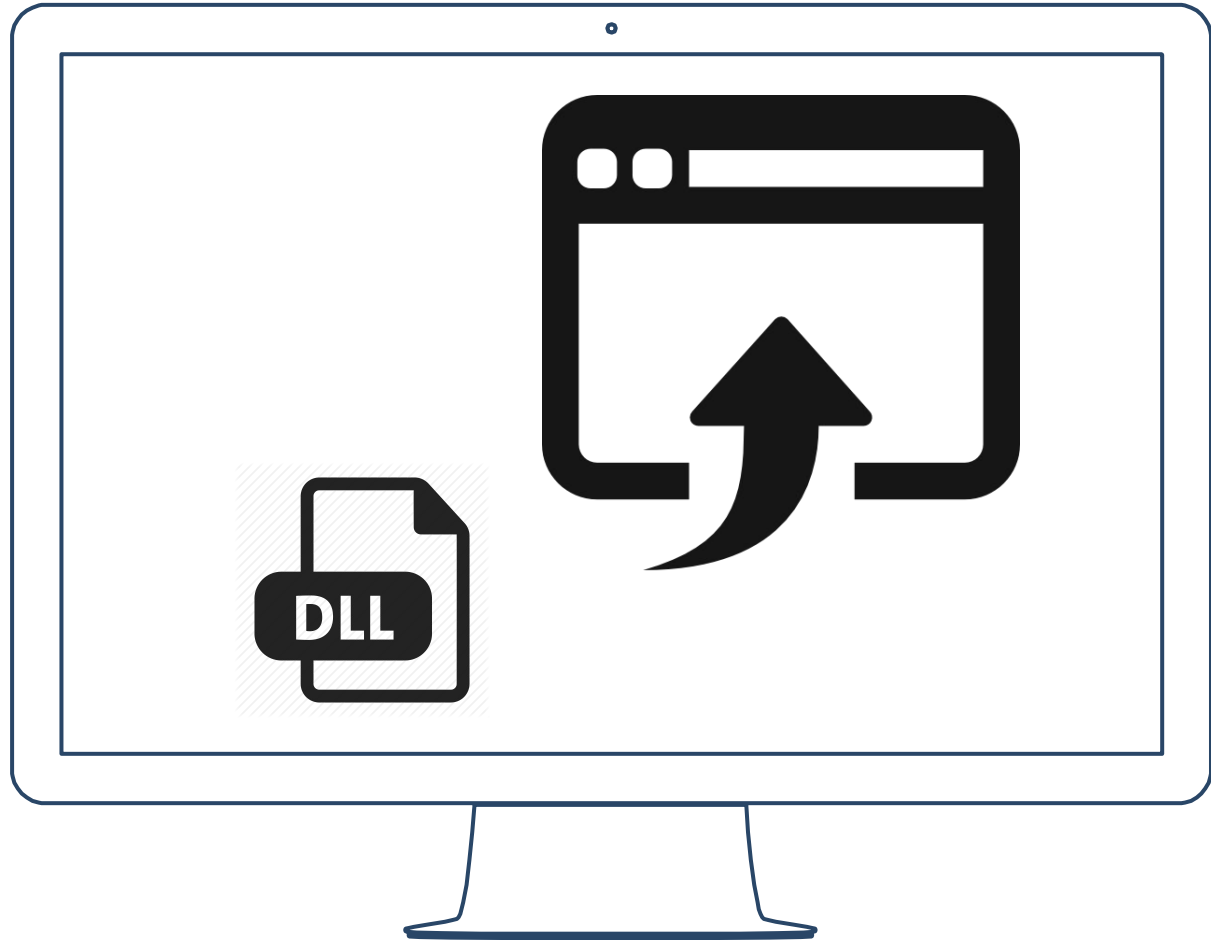


2º Nível

- Promove o “meeting” entre pessoas com perfil de compra semelhante
- Quebra de paredes socioculturais

Aplicação Desktop

C#.Net



Aberto a melhorias!

Algoritmos mais preciso
Novos atributos na classificação
Multiplataforma
Distribuida

A complex network diagram with numerous blue circular nodes of varying sizes connected by thin, light blue lines. The nodes are distributed across the entire slide, with a higher density in the center. The overall background is a solid blue color.

Obrigado!

Perguntas?

<https://github.com/Ilxeroxll/HackathonVisioLab>