

# SUPERMARKET SALES DASHBOARD

Avg Satisfaction Level

6.97



## Filters

Date

01/01/2019

30/03/2019

Branch

All

Gender

All

Payment

All

## Cust. Type

Member

Normal

MTD Total Sales

▲ \$12.24K

\$109.46K

▲ 12.59%

MTD Products Sold

▲ 0.24K

1.89K

▲ 14.33%

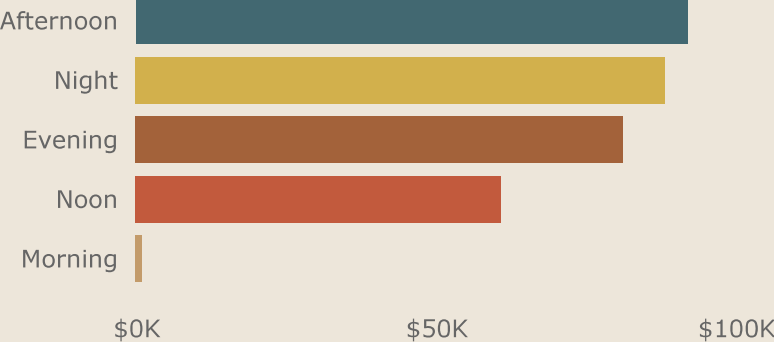
MTD Gross Income

▲ \$0.58K

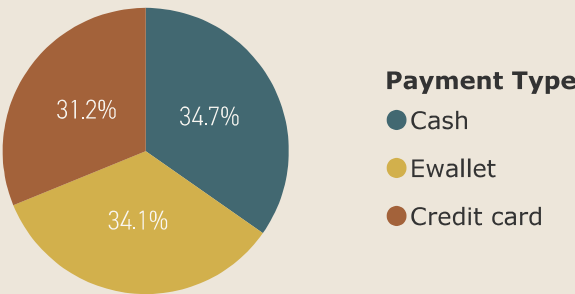
\$5.21K

▲ 12.59%

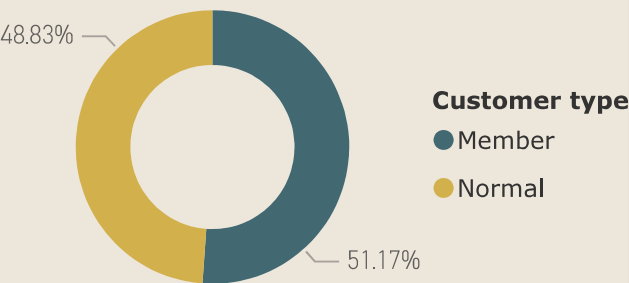
## Total Sales by Time of Day



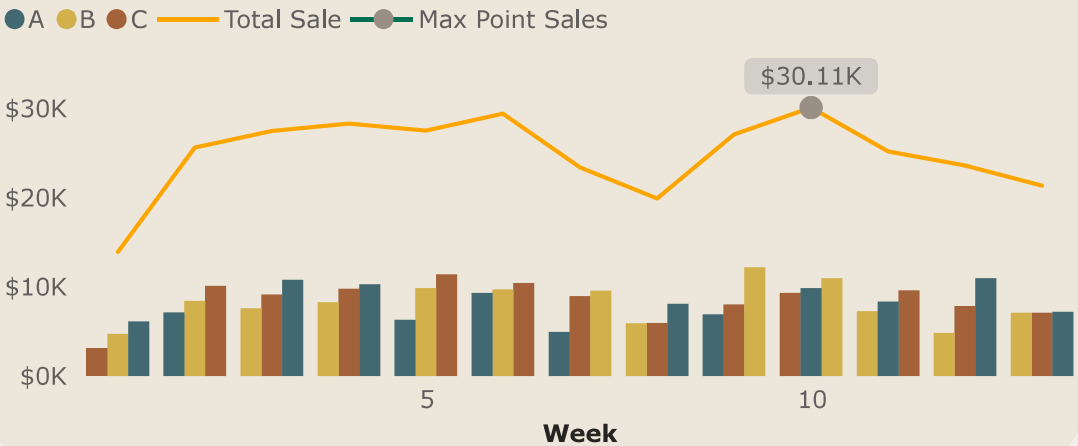
## MTD Total Sales by Payment Type



## MTD Total Sales by Customer type



## Weekly Total Sales by Branch



## Distribution of Product Line per Branch

