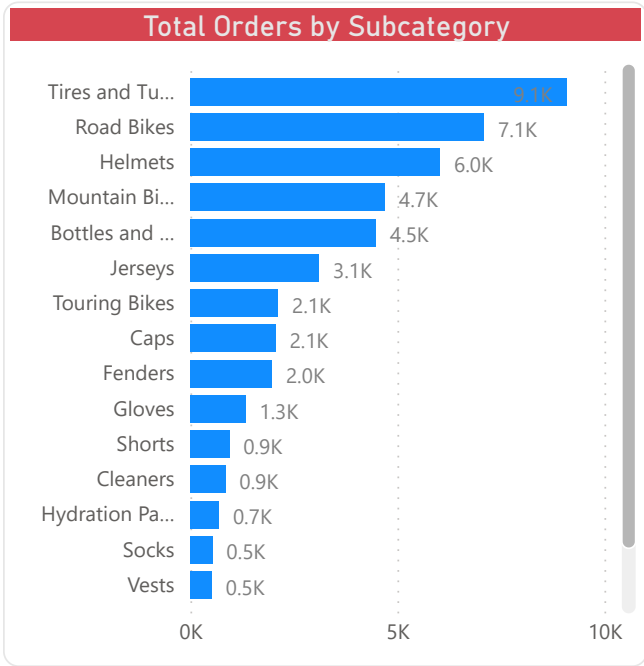
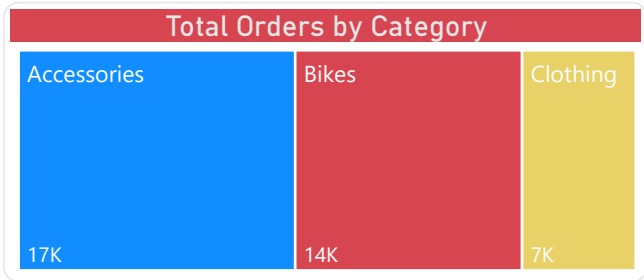


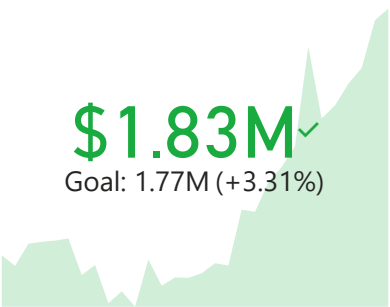
Executive Summary



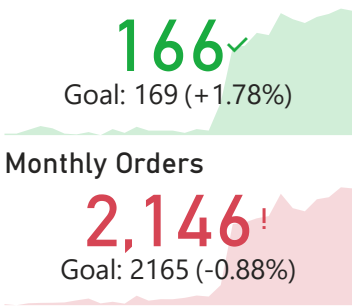
ProductName	Total Orders	Return Rate
Water Bottle - 30 oz.	3,983	1.95 %
Patch Kit/8 Patches	2,952	1.61 %
Mountain Tire Tube	2,846	1.64 %
Road Tire Tube	2,173	1.55 %
Sport-100 Helmet, Red	2,099	3.33 %
AWC Logo Cap	2,062	1.11 %
Sport-100 Helmet, Blue	1,995	3.31 %
Fender Set - Mountain	1,975	1.36 %
Sport-100 Helmet, Black	1,940	2.68 %
Mountain Bottle Cage	1,896	2.02 %
Road Bottle Cage	1,668	1.68 %
Touring Tire Tube	1,364	1.64 %
HL Mountain Tire	1,305	3.75 %
ML Mountain Tire	1,059	1.32 %
LL Road Tire	957	2.26 %
ML Road Tire	868	1.51 %
Touring Tire	863	1.22 %
Bike Wash - Dissolver	850	1.47 %
HL Road Tire	795	3.52 %
LL Mountain Tire	788	2.50 %
Hydration Pack - 70 oz.	695	3.60 %
Mountain-200 Black, 46	606	2.97 %
Mountain-200 Black, 42	602	3.49 %
Total	25,164	2.17 %

View Product Detail ⓘ

Monthly Revenue



Monthly Returns



Top Product (Orders)

Water Bottle - 30 oz.

Top Product (Profit)

Mountain-200 Black, 46

Select all Europe North America Pacific



Product Details

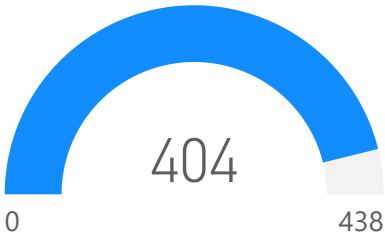


Water Bottle - 30 oz.

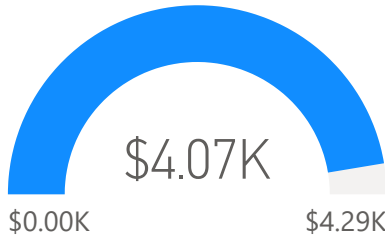
Price Adjustment(%)
0.20

\$4.99
Avg Retail Price
\$5.99
Adjusted Price

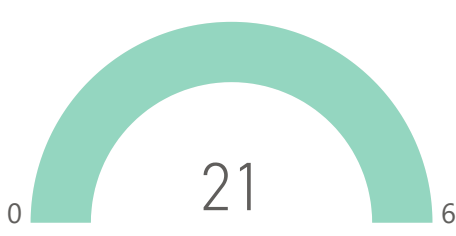
Current Month Orders vs Target



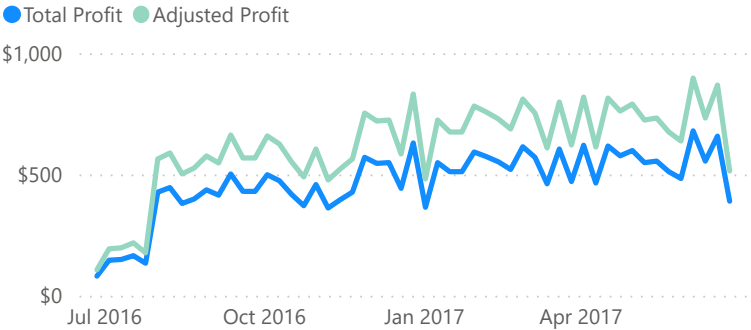
Current Month Revenue vs Target



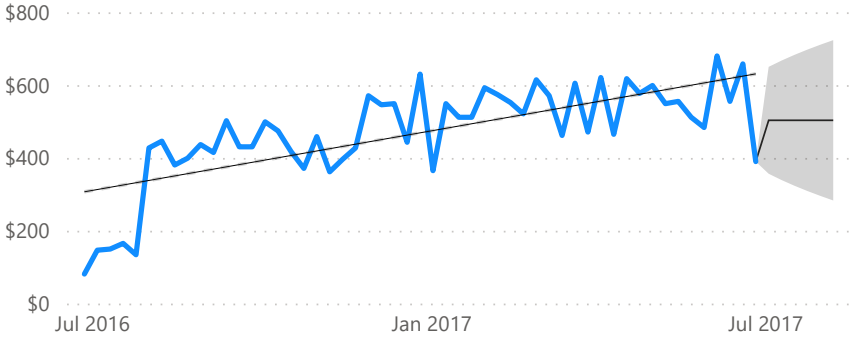
Current Month Returns vs Prev Month



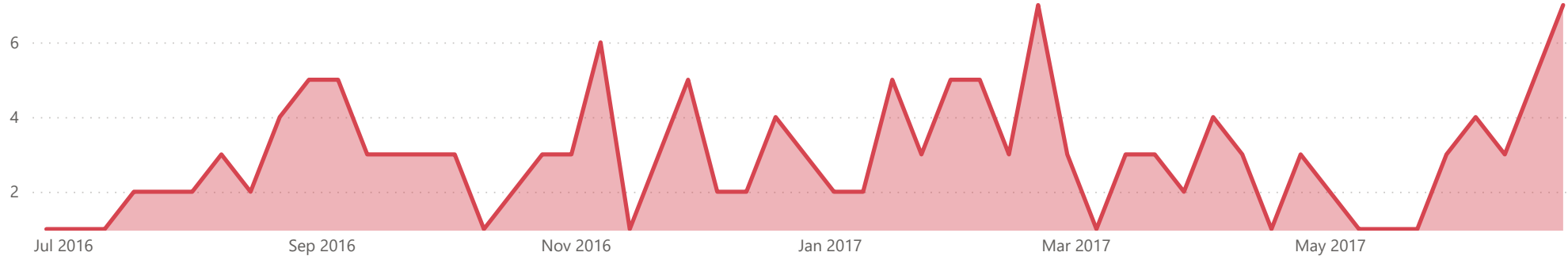
Weekly Profit



Weekly Profit



Weekly Return Volume



Customer Details



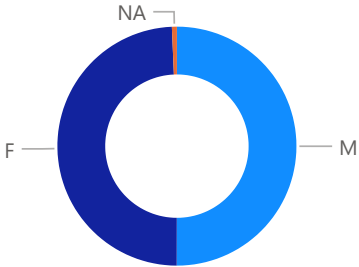
FullName_CC

Total Orders

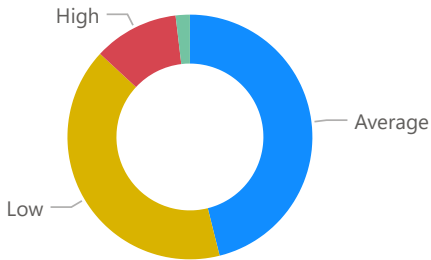
Total Revenue

Mr. Maurice Shan	6	\$12,407.95
Mrs. Janet Munoz	6	\$12,015.39
Mrs. Lisa Cai	7	\$11,330.44
Mrs. Lacey Zheng	7	\$11,085.74
Mr. Jordan Turner	7	\$11,022.38
Mr. Franklin Xu	6	\$10,863.44
Mr. Larry Munoz	7	\$10,852.04
Mrs. Kate Anand	4	\$10,436.51
Mr. Larry Vazquez	4	\$10,394.98
Mrs. Ariana Gray	6	\$10,391.42
Mr. Clarence Gao	4	\$10,331.73
Mr. Aaron Wright	4	\$10,329.22
Mr. Ethan Bryant	4	\$10,308.52
Mr. Marco Lopez	6	\$10,289.68
Mrs. Bonnie Nath	4	\$10,282.91
Mr. Ricky Vazquez	4	\$10,165.92
Mr. Clarence Anand	4	\$10,065.01
Mrs. Deanna Perez	4	\$9,761.59
Mrs. Desiree Dominguez	4	\$9,717.63
Mrs. Jasmine Stewart	4	\$9,716.98
Mrs. Sydney Bryant	4	\$9,706.89
Mr. Bryant Garcia	4	\$9,687.36
Mrs. Cindy Patel	4	\$9,668.02
Mrs. Amy Sun	4	\$9,534.15
Mr. Willie Xu	5	\$9,424.97
Mrs. Katrina Tang	4	\$9,302.58
Mrs. Margaret He	4	\$9,266.74
Mrs. Kaitlyn Henderson	4	\$9,258.92
Mrs. Nichole Nara	4	\$9,234.66
Mr. Randall Dominguez	4	\$9,210.36
Mrs. Rosa Hu	4	\$9,201.20
Adriana Gonzalez	4	\$9,195.69
Mrs. Gabriella Collins	4	\$9,184.02
Total	373	\$885,306.56

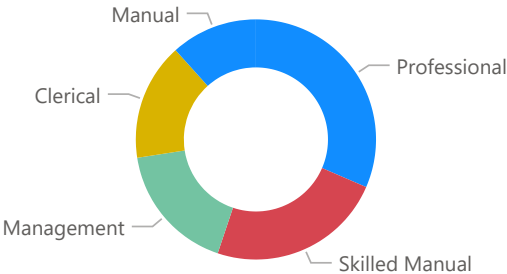
Orders by Gender



Orders by Income Level



Orders by Occupation



Top Customer

Mr. Maurice Shan

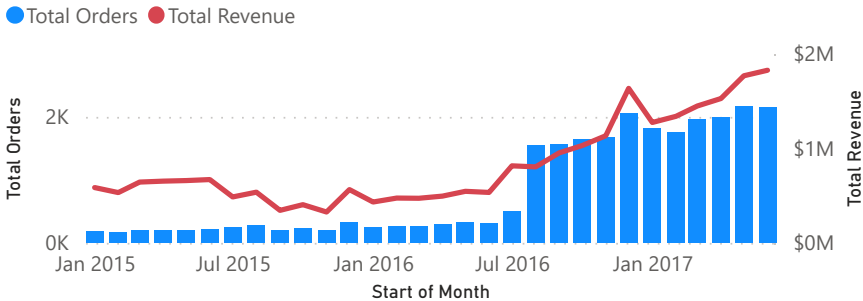
Customer Orders

6

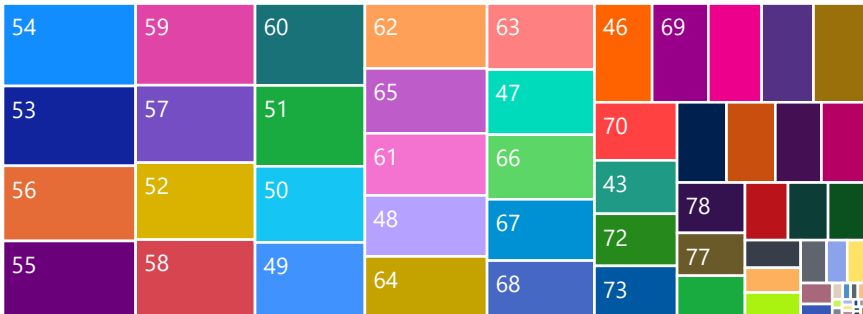
Customer Revenue

\$12.41K

Orders & Revenue by Month



Orders by Age



Executive Summary



Q&A Visual Tool

 Ask a question about your data



Try one of these to get started

- what is the total cost by SKU category
- what is the total orders by SKU category
- what is the total profit by SKU category
- what is the total revenue by SKU category
- top genders by total cost
- what is the total revenue by price point

Show all suggestions

AI Driven Q&A Visual Tool