

Sales Performance Dashboard

Product

All

City

All

Months

All

Day

All

Profit Margin

58.83%

Sales Quantity

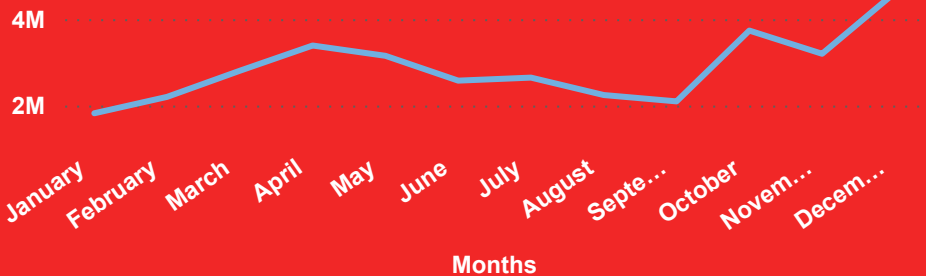
209K

Revenue

34.49M

Total Sales Revenue By Month

Sales Revenue

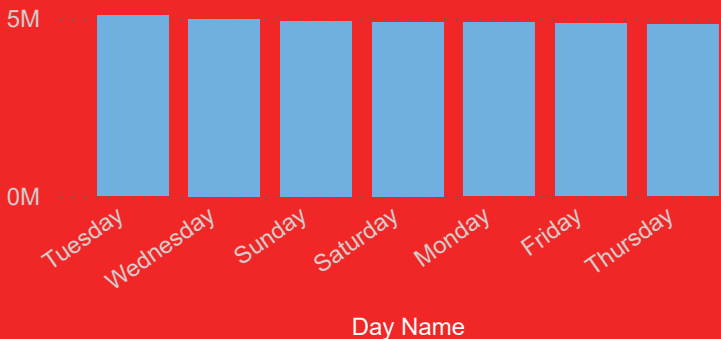


Top 5 Cities by Sales




Sales Revenue Weekly

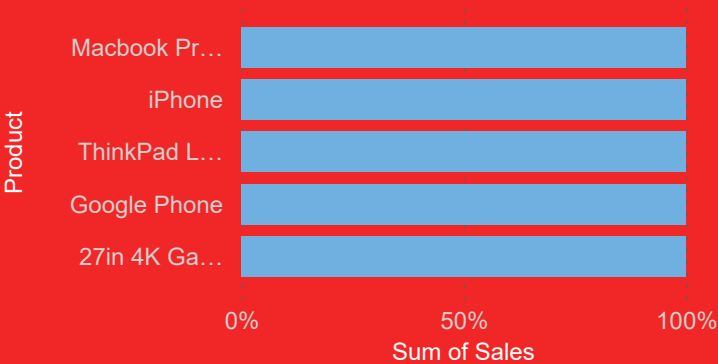
Sum of Sales



Top 5 Products by Sales Count



Top 5 Bestselling Products



Key influencers

Top segments



What influences Sales to Increase ?

When...

...the average of Sales increases by

Product is Macbook Pro Laptop

1.56K

Product is ThinkPad Laptop

836.6

Product is iPhone

537.3

Product is Google Phone

431.2

Product is LG Washing Machine

420.1

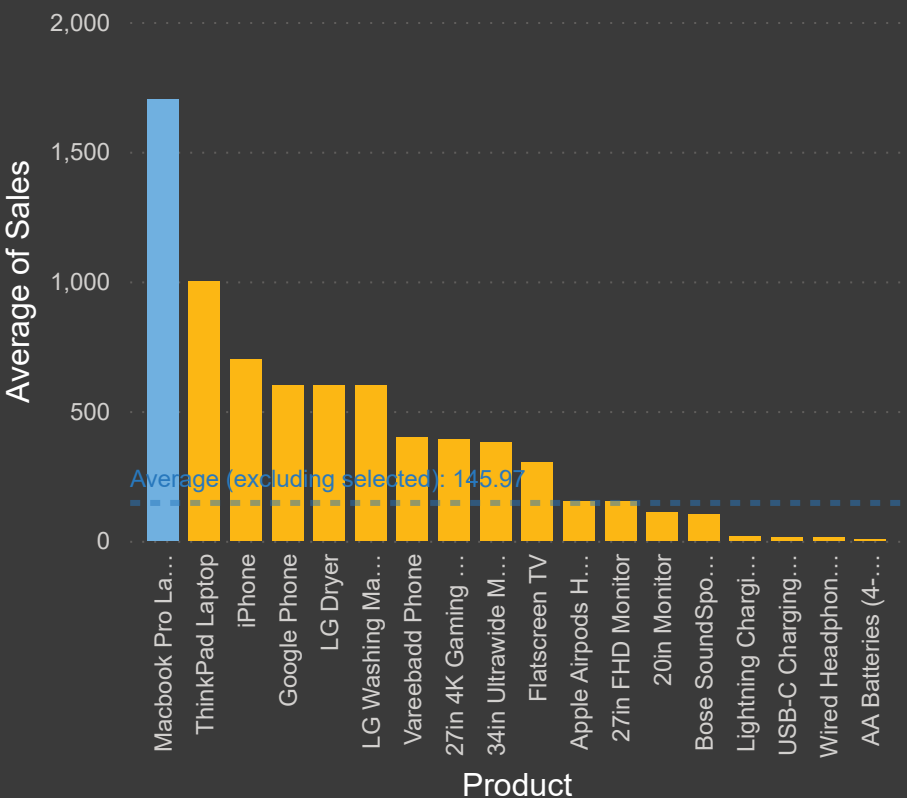
Product is LG Dryer

419.6

Product is Vareebadd Phone

221

← Sales is more likely to increase when Product is Macbook Pro Laptop than otherwise (on average).



☐ Only show values that are influencers