



SUPERMARKET SALES INSIGHTS

TOTAL PROFIT

\$93K

14% Y o Y

TOTAL SALES

\$733K

20% Y o Y

TOTAL CUSTOMERS

693

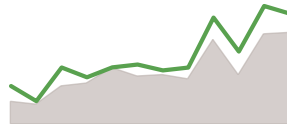
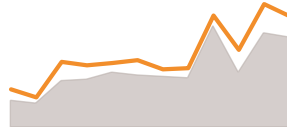
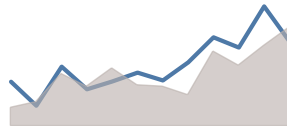
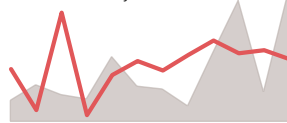
8% Y o Y

TOTAL QUANTITY

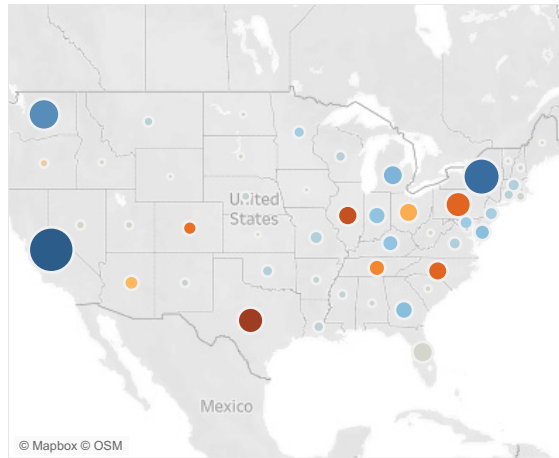
12K

27% Y o Y

0000 current year 0 previous year



SALES & PROFIT BY STATES



PROFITABLE
-\$9K \$29K

SALES
\$0K
\$50K
\$100K
\$146K

Region

Central : \$147K

East : \$213K

South : \$123K

West : \$250K

Segment

Consumer: \$332K

Corporate: \$242K

Home Office: \$159K

Category

Furniture: \$215K

Office Supplies: \$246K

Technology: \$272K