

# Diversity and Inclusion Efforts in the Julia Community

**Logan Kilpatrick**  
Julia Language Community Manager

## Agenda:




- What we have done in the last year
- Background info on Google Analytics
- JuliaLang Website
- Discourse
- The Docs
- Julia Academy
- YouTube
- Takeaways & Next Steps

## What we have done:

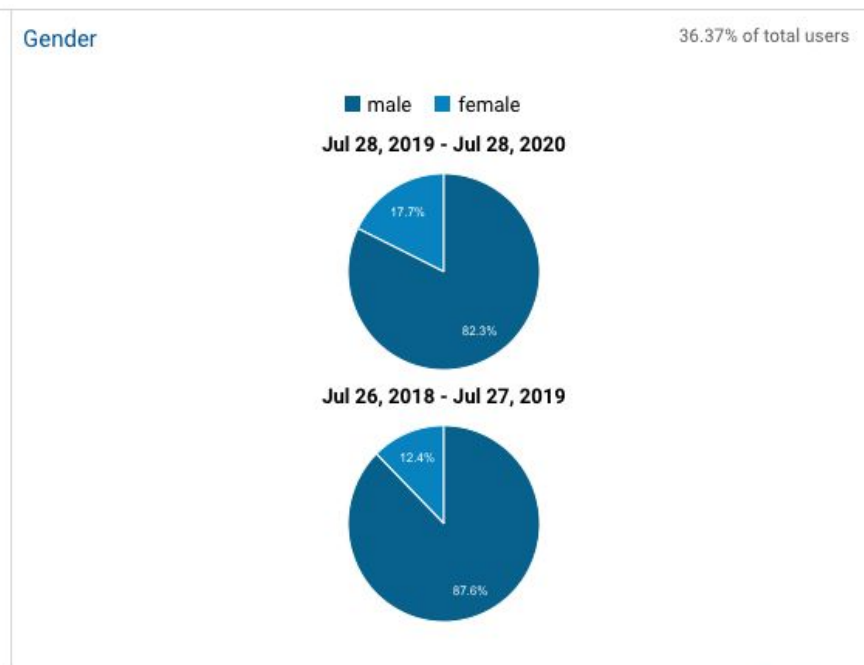
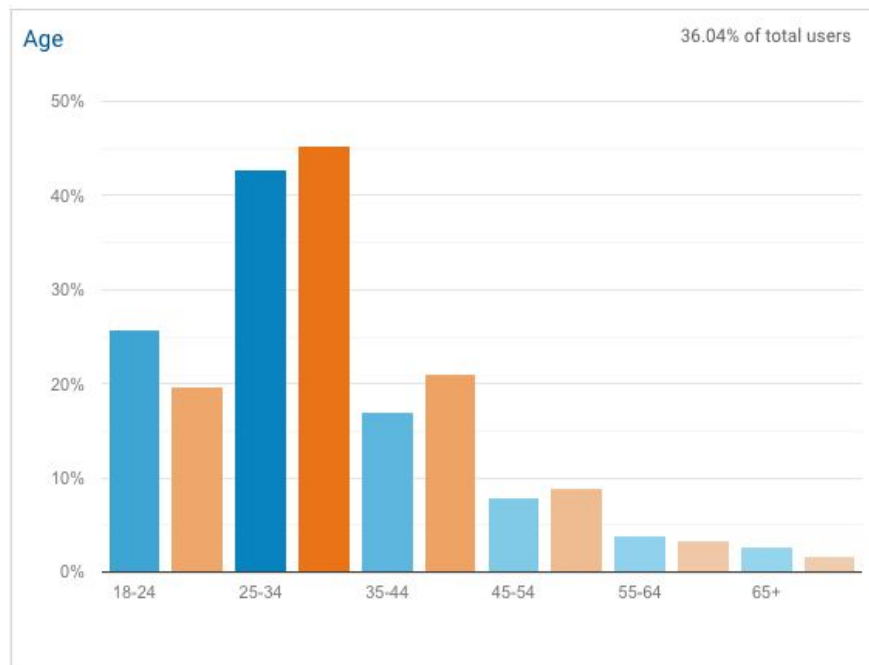


- Launched 3 new Julia Academy courses
- Supported 212 Students in GCI
- Currently mentoring 25 students through JSoC/GSoC
- Participating in our inaugural year of GSoD/JSoD
- Partnered w/ MLH for the inaugural year of the MLH Fellowship
- Made Julia events global

## Important Notes:

- 
- A horizontal bar composed of four colored segments: red, green, purple, and blue.
- Most of these stats come from Google Analytics. You can read more about Google Analytics here: [About Demographics and Interests - Analytics Help](#)
  - While Google does have a lot of data, it is not calculating all of the metrics about our users 100% correctly. Google does not provide a standard margin of error so please take all of these numbers with a healthy dose of skepticism.
  - (Jul 28, 2019 - Jul 28, 2020 ) vs (Jul 26, 2018 - Jul 27, 2019)

# JuliaLang.org



This report was generated on 7/28/20 at 9:40:59 PM - [Refresh Report](#)

How Google defines a user: <https://support.google.com/analytics/answer/2992042?hl=en&authuser=2>

# JuliaLang.org

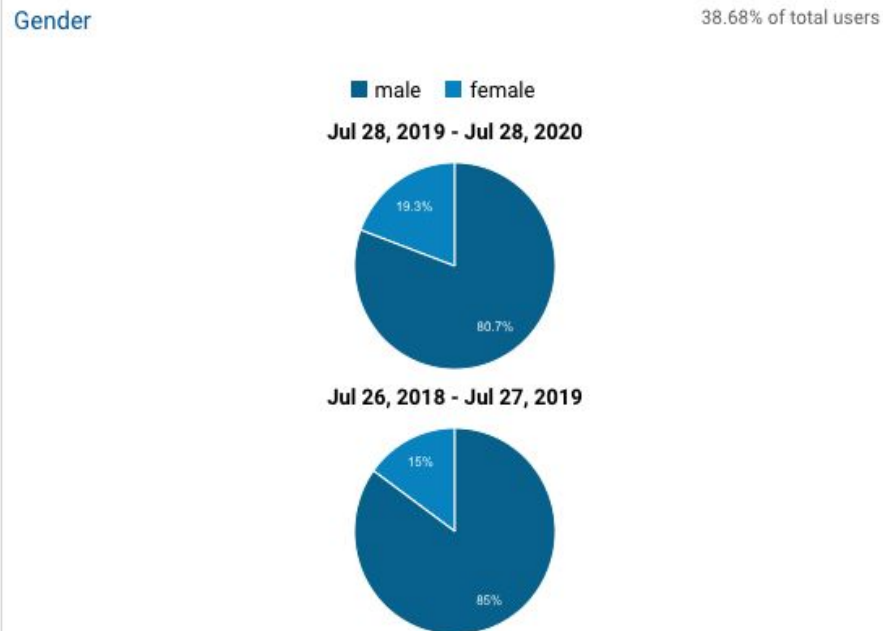
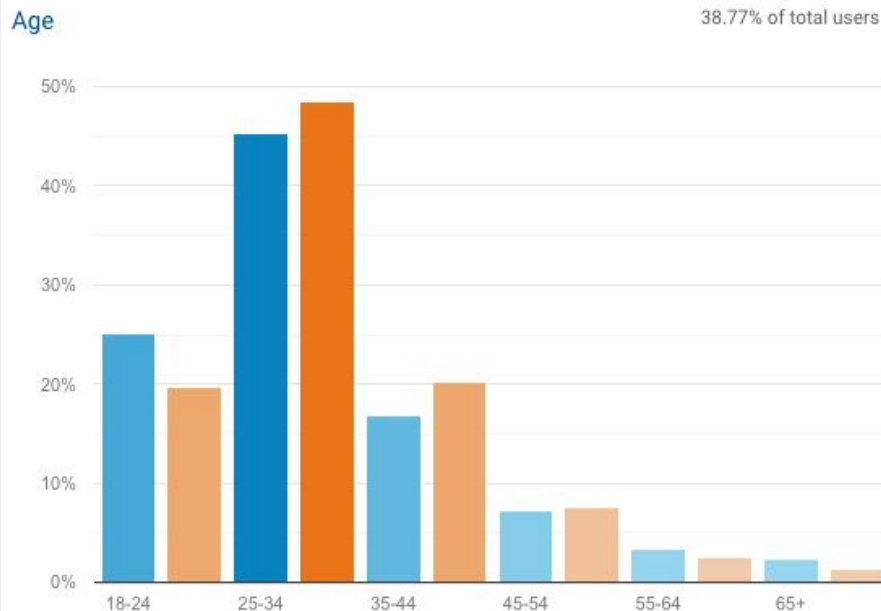


	<b>792,765</b> <small>% of Total: 100.00% (792,765)</small>
1.  United States	<b>195,254</b> (24.23%)
2.  China	<b>67,140</b> (8.33%)
3.  India	<b>58,545</b> (7.26%)
4.  Germany	<b>47,760</b> (5.93%)
5.  Japan	<b>34,843</b> (4.32%)
6.  United Kingdom	<b>34,314</b> (4.26%)
7.  Brazil	<b>27,185</b> (3.37%)
8.  France	<b>25,548</b> (3.17%)
9.  Canada	<b>24,378</b> (3.02%)
10.  Russia	<b>14,082</b> (1.75%)
11.  Italy	<b>13,922</b> (1.73%)
12.  Australia	<b>13,548</b> (1.68%)
13.  Netherlands	<b>12,274</b> (1.52%)
14.  Taiwan	<b>11,747</b> (1.46%)
15.  Mexico	<b>11,721</b> (1.45%)
16.  Spain	<b>11,699</b> (1.45%)
17.  Poland	<b>9,452</b> (1.17%)

17.  Poland	<b>9,452</b> (1.17%)
18.  South Korea	<b>9,229</b> (1.15%)
19.  Switzerland	<b>9,166</b> (1.14%)
20.  Sweden	<b>8,586</b> (1.07%)
21.  Hong Kong	<b>7,972</b> (0.99%)
22.  Turkey	<b>7,413</b> (0.92%)
23.  Singapore	<b>6,673</b> (0.83%)
24.  Indonesia	<b>5,846</b> (0.73%)
25.  Belgium	<b>5,828</b> (0.72%)
26.  Norway	<b>5,682</b> (0.70%)
27.  Austria	<b>5,330</b> (0.66%)
28.  Denmark	<b>4,884</b> (0.61%)
29.  Colombia	<b>4,683</b> (0.58%)
30.  Ukraine	<b>4,340</b> (0.54%)
31.  Chile	<b>4,295</b> (0.53%)
32.  Israel	<b>4,288</b> (0.53%)
33.  Finland	<b>4,059</b> (0.50%)
34.  South Africa	<b>3,999</b> (0.50%)
35.  Czechia	<b>3,988</b> (0.49%)

How Google defines a user: <https://support.google.com/analytics/answer/2992042?hl=en&authuser=2>

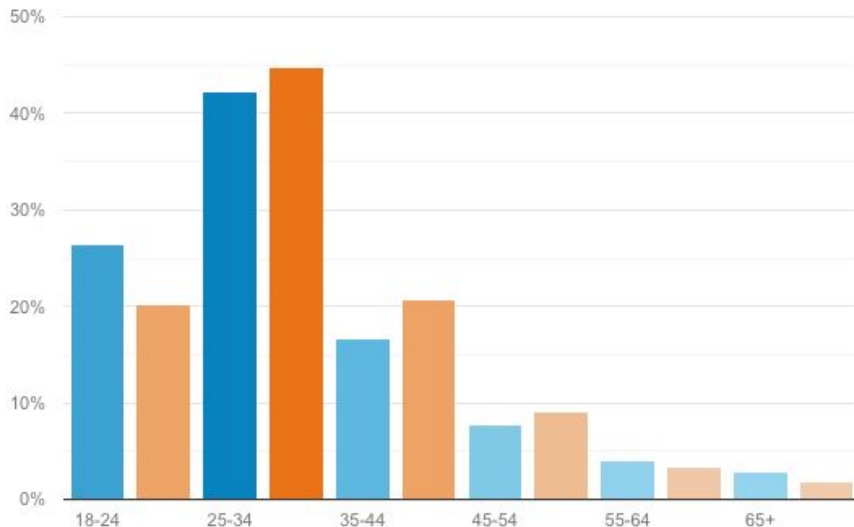
# Discourse.JuliaLang.org



# Docs.JuliaLang.org

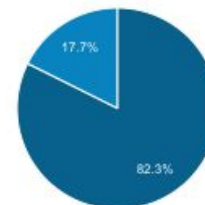


Age 33.05% of total users

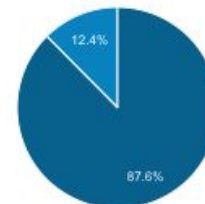


Gender 32.99% of total users

■ male ■ female  
Jul 28, 2019 - Jul 28, 2020

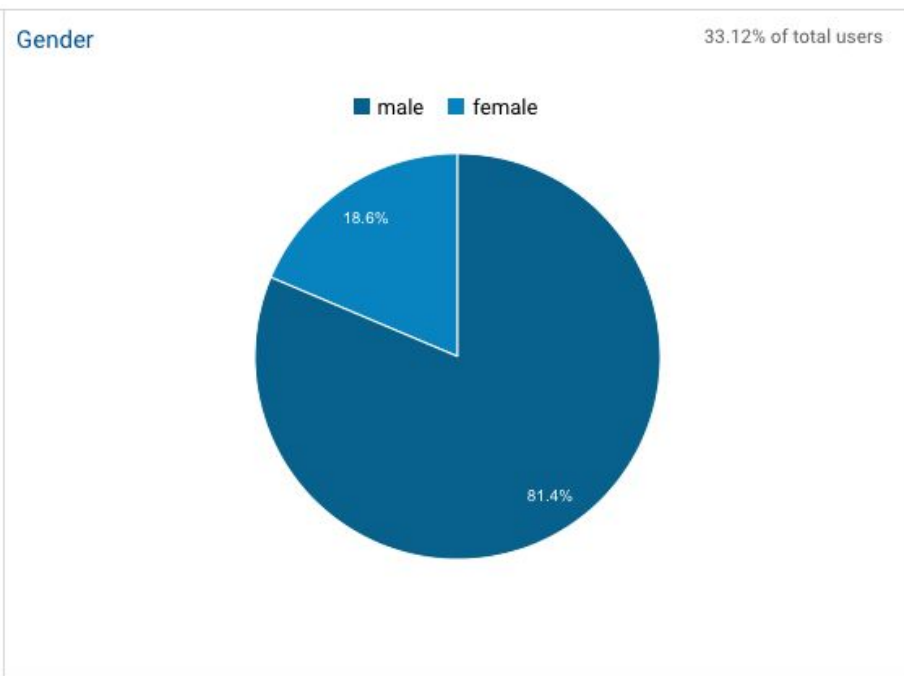
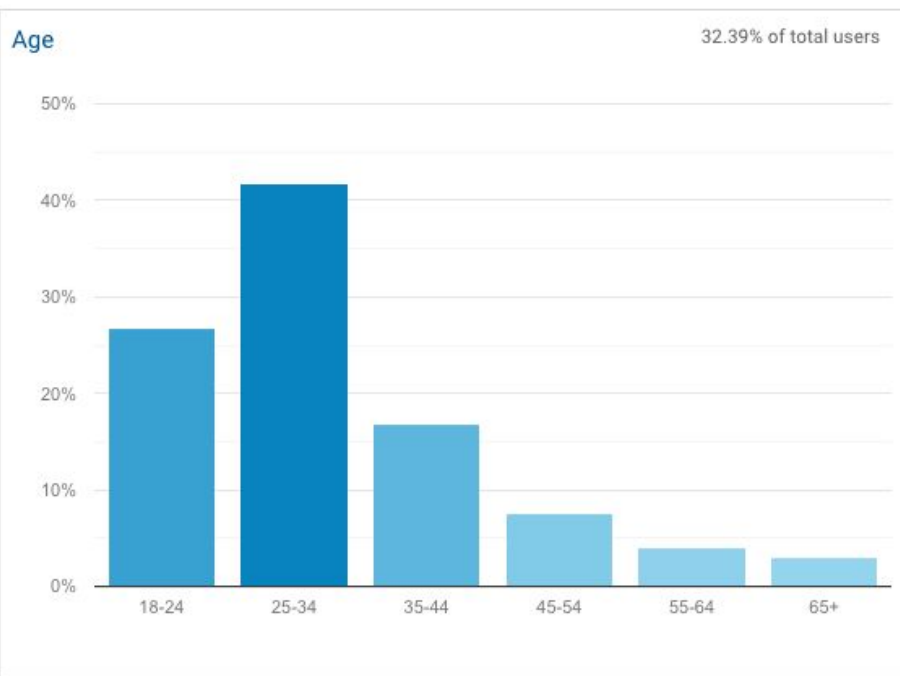


Jul 26, 2018 - Jul 27, 2019

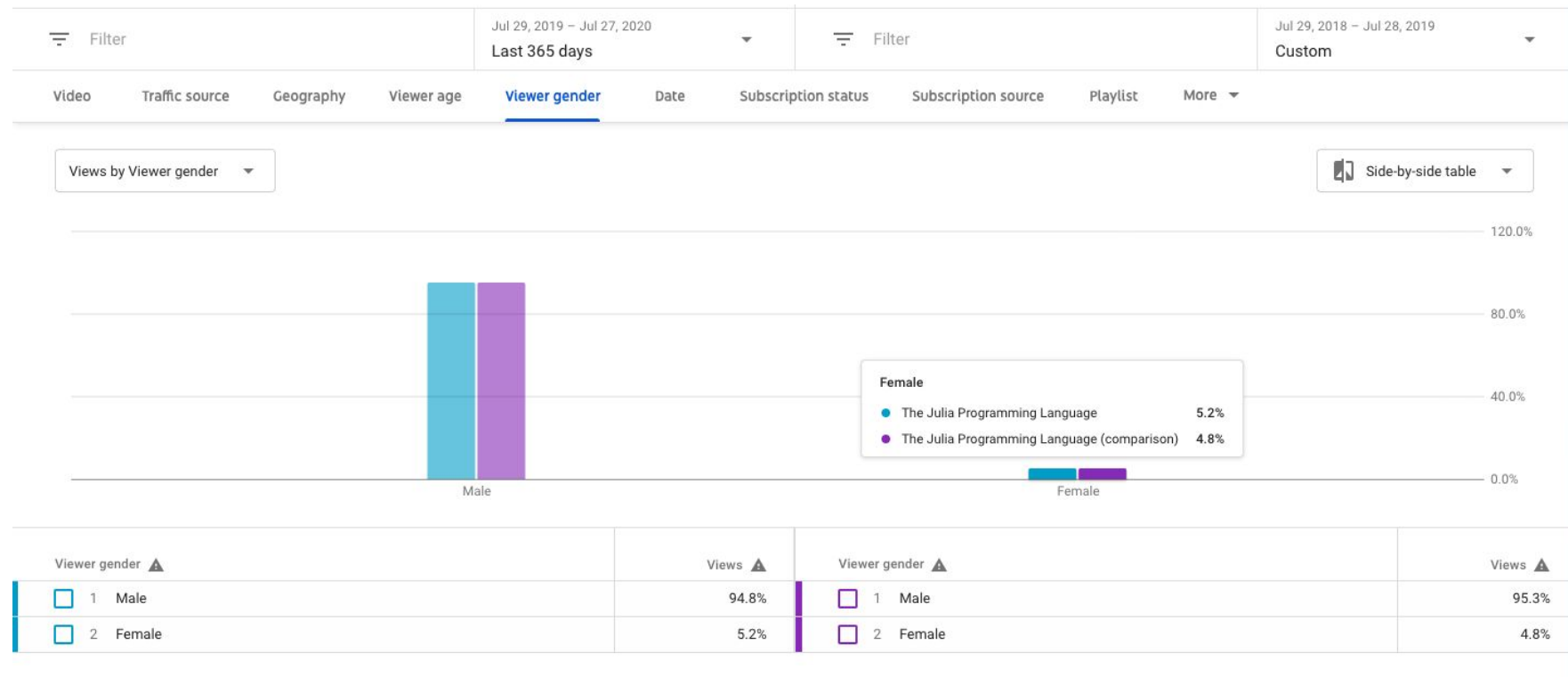




# JuliaAcademy.com



# The Julia Languages YouTube



## Takeaways:

A horizontal bar composed of four equal segments of color: red, green, purple, and blue.

- The Julia Community is becoming more diverse.
- We still have a lot of work to do and room to improve.

## Next Steps:

- Come to the “[Moving forward on diversity & inclusion in the Julia community](#)” BoF today 16:55 –17:40 on [Discord](#)!
- Send any suggestions or the like to [diversity@julialang.org](mailto:diversity@julialang.org) or join the #diversity channel on Slack.



# Thank you!

Questions? Ping me on Discord in the Red Track chat, on Slack, or via email at [logan@julialang.org](mailto:logan@julialang.org)

# JuliaLang.org



1. female	
Jul 28, 2019 - Jul 28, 2020	<b>51,089</b> (17.72%)
Jul 26, 2018 - Jul 27, 2019	<b>54,859</b> (12.43%)
<b>% Change</b>	<b>-6.87%</b>
2. male	
Jul 28, 2019 - Jul 28, 2020	<b>237,215</b> (82.28%)
Jul 26, 2018 - Jul 27, 2019	<b>386,649</b> (87.57%)
<b>% Change</b>	<b>-38.65%</b>

How Google defines a user: <https://support.google.com/analytics/answer/2992042?hl=en&authuser=2>