

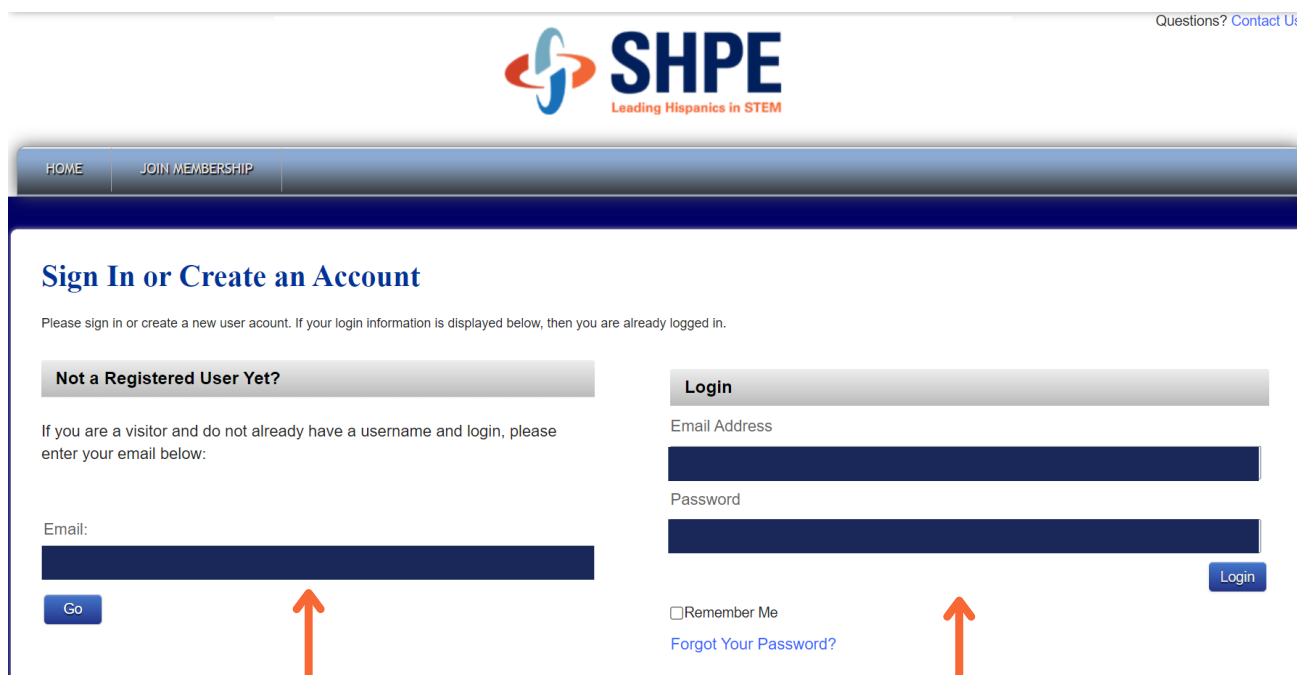
SHPE Connect

101

What is SHPE Connect?

SHPE Connect is the member portal for all nationally recognized members of SHPE. Through SHPE Connect, members can register for the National Convention, RLDC (if part of the leadership board), access the SHPE Career Center, directories, scholarships, and so much more!

To become an official SHPE SMU member, we require that our members create their SHPE Connect account and pay their \$10 National fee. If you have any issues related to the payment of the fee, please reach out to our team through our email: shpe@smu.edu



Questions? [Contact Us](#)

SHPE
Leading Hispanics in STEM

HOME JOIN MEMBERSHIP

Sign In or Create an Account

Please sign in or create a new user account. If your login information is displayed below, then you are already logged in.

Not a Registered User Yet?

If you are a visitor and do not already have a username and login, please enter your email below:

Email:

Go

Login

Email Address

Password

☐ Remember Me

[Forgot Your Password?](#)

Login

New Members

Returning Members

New Members

1. Click 'Register Now!'

Account Search Result

No matching result was found. [Register Now!](#)



If you think you entered your email address incorrectly, please [try again](#).

2. Fill Out Fields Listed

New Visitor Registration | [Create an Account](#)

Personal Information

individual registration type: Required

Prefix:

First name: Required

Middle name:

Last name: Required

Organization:

Title:

gender: Required

ethnicity: Required

highest degree earned: Required

date of birth: Required

☐ I Agree to Terms and Conditions

[Terms and Conditions](#)

Address Information

Mailing address: Required

City: Required

State:

Postal code: Required

Country: Required

Province:

New Members

3. Click 'Continue'

[Contact Information](#)

Phone: UNITED STATES
Ext.:
Fax: UNITED STATES Required
Ext.:
Email: Required
Contact by: E-Mail
include in external mailing lists? ☒
include in member directory? ☒

4. Create Your Password

[New Visitor Registration](#) | [Create Web Login](#)

[Web Login Information](#)

Enter a unique password in the fields below. Your email address will be your username.

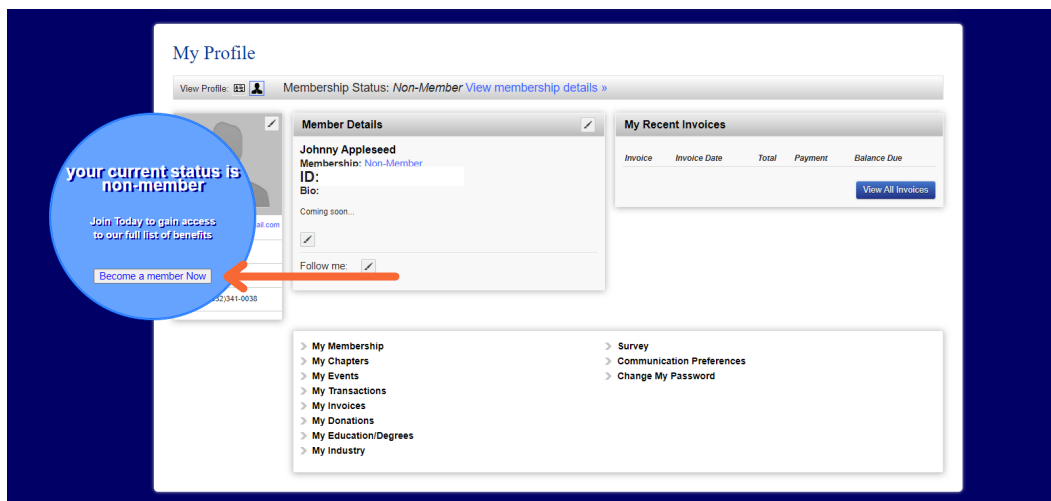
Email address: mapisaperocks@gmail.com

I will use this email address to log in. I will use this password and confirm.

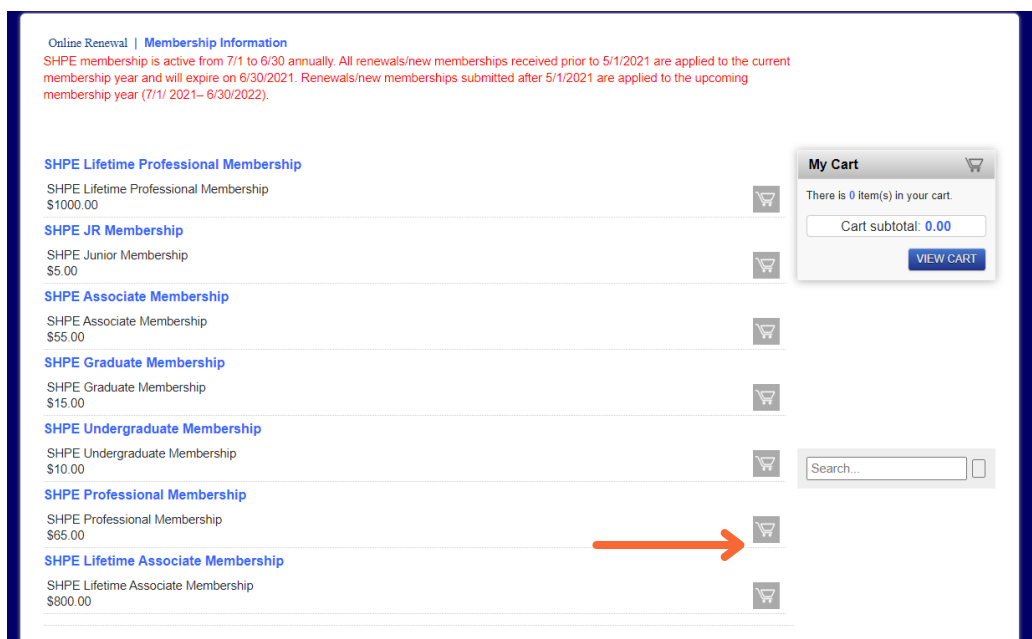
New password: Required
Confirm password: Required

New Members

5. Click 'Become a Member Now'




6. Add 'SHPE Undergraduate Membership' to Cart



7. Follow Returning Members Steps 2-8

Returning Members

1. Click 'Renew Membership'



Welcome back! MY CART Log out My Account Questions? Contact Us

SHPE
Leading Hispanics in STEM

HOME MY ACCOUNT REGISTER FOR ROLC REGISTER FOR CONVENTION **RENEW MEMBERSHIP** RESOURCES DIRECTORIES SCHOLARSHIPS

My Profile

View Profile: SHPE Membership: Undergraduate, Expires: 6/30/2022

Member Details

Ms. Sofia Murillo Sanchez
Membership: SMU-Regular
(SHPE Member for 1 year(s))
ID: 1545822
Bio:
Coming soon...

My Recent Invoices

Invoice	Invoice Date	Total	Payment	Balance Due
801987	07/20/2021	\$10.00	\$10.00	\$0.00
656892	07/09/2020	\$10.00	\$10.00	\$0.00

[View All Invoices](#)

2. Select Undergraduate & Region 5

Online Renewal | [Membership Information](#)

SHPE membership is active from 7/1 to 6/30 annually. All renewals/new memberships received prior to 5/1/2021 are applied to the current membership year (7/1/2020 – 6/30/2021). Renewals/new memberships submitted after 5/1/2021 are applied to the upcoming membership year (7/1/2021 – 6/30/2022).



Undergraduate: \$10.00
Please select
Undergraduate: \$10.00
Recent Graduate: \$0.00
Professional: \$65.00
Lifetime Professional: \$1000.00
Lifetime Associate: \$800.00
Graduate: \$15.00
Associate: \$55.00

Current Membership: Undergraduate (joined: 07/09/2020 expiration: 06/30/2022)

Renew to Membership: Please select

Current Chapter: Southern Methodist U (SMU-Regular joined: 07/09/2020 expiration: 06/30/2022)


Renew to Chapter Region: Region 5

Renew to Chapter

Select	Region	Chapter	Chapter Member Type
<input type="radio"/>	Region 5	Auburn University	AU-Regular
<input type="radio"/>	Region 5	Austin Community College	ACC-Regular
<input type="radio"/>	Region 5	Delgado Community College	DCC-Regular
<input type="radio"/>	Region 5	DeVry University Irving	DVUI-Regular
<input type="radio"/>	Region 5	El Paso Community College	EPCC-Regular
<input type="radio"/>	Region 5	Houston Community College	HCC-Regular
<input type="radio"/>	Region 5	Lamar University	LU-Regular
<input type="radio"/>	Region 5	Laredo Community College	LCC-Regular
<input type="radio"/>	Region 5	Louisiana State University	LSU-Regular

Returning Members


3. Select 'Southern Methodist University'



<input type="radio"/>	Region 5	Rice University	RU-Regular
<input type="radio"/>	Region 5	SHPE Region 5 at Large, Student	SR5LRG-Regular
<input type="radio"/>	Region 5	South Texas Community College	STCC-Regular
<input checked="" type="radio"/>	Region 5	Southern Methodist University	SMU-Regular
<input type="radio"/>	Region 5	Southwest Texas Junior College	STJC-Regular
<input type="radio"/>	Region 5	St. Mary's University	StMU-Regular
<input type="radio"/>	Region 5	Tennessee Tech University	TTU-Regular
<input type="radio"/>	Region 5	Texas A&M International University	TA&MIU-Regular
<input type="radio"/>	Region 5	Texas A&M University, College Station	TA&MCS-Regular
<input type="radio"/>	Region 5	Texas A&M University, Corpus Christi	TAMUCC-Regular
<input type="radio"/>	Region 5	Texas A&M University, Kingsville	TA&MUK-Regular
<input type="radio"/>	Region 5	Texas State University	TXST-Regular
<input type="radio"/>	Region 5	Texas Tech University	TexTU-Regular
<input type="radio"/>	Region 5	Tulane University	TulU-Regular
<input type="radio"/>	Region 5	Tulsa Community College	TCC-Regular
<input type="radio"/>	Region 5	University of Alabama	UAAla-Regular

4. Click 'Continue'

<input type="radio"/>	Region 5	University of Texas, Austin	UTAU-Regular
<input type="radio"/>	Region 5	University of Texas, Dallas	UTD-Regular
<input type="radio"/>	Region 5	University of Texas, El Paso	UTEP-Regular
<input type="radio"/>	Region 5	University of Texas, Rio Grande Valley	UTRGV-Regular
<input type="radio"/>	Region 5	University of Texas, San Antonio	UTSA-Regular
<input type="radio"/>	Region 5	University of Tulsa	UTul-Regular
<input type="radio"/>	Region 5	Vanderbilt University	VanU-Regular



5. Agree to the Code of Ethics



Members of the **Society of Hispanic Professional Engineers** shall uphold and advance the **integrity, honor and dignity** of SHPE by: being honest and impartial and serving with fidelity our organization and our community; striving to **increase the development of Hispanics in engineering, math, science, and other technical professions**; and using their knowledge and skills for the advancement of Hispanics to **achieve educational excellence, economic opportunity and social equity**.

To achieve these goals, members shall:

1. Act in a professional manner maintaining integrity and truthfulness and avoiding conflicts of interest.
2. Respect and protect the privacy, rights and dignity of others and maintain confidentiality when required.
3. Issue statements or present information only in an objective and truthful manner.
4. Treat fairly all colleagues and co-members, recognizing their unique contributions and capabilities.
5. Present a professional image in dress as well as behavior at all SHPE functions or while wearing the SHPE name and/or logo.
6. Call attention to unprofessional, unethical or inappropriate behavior and notify the appropriate leadership or authority if such behavior continues or threatens the safety or welfare of others.
7. Accept responsibility for their actions and recognize the contributions of others; seek critical review of their work and offer objective criticism of the work of others.
8. Continue their professional development throughout their careers, and provide opportunities for the professional development of those that follow them.
9. Be fiscally responsible with SHPE funds by spending within approved budgets and following financial guidelines set by the SHPE Inc. National Board of Directors, Local Region, Local Chapter, etc., as appropriate.
10. Abide by the National Bylaws, policies, procedures and guidelines as established by SHPE Inc.

☒ I agree to abide by SHPE's Code of Ethics and fully understand the expectations of a SHPE Member.

Returning Members

7. Click 'Add to Cart'

Online Renewal | [Confirm and Proceed](#)

Membership Information

Member: Murillo Sanchez Sofia

Current package: SHPE Undergraduate Membership

Renewal package: SHPE Undergraduate Membership

Chapter: Southern Methodist University (Package Price: \$0.00 Region: Region 5)

*Auto-Pay Membership? ☐

total: 10.00

***Automatic Renewal/Recurring Billing:** By checking this box, you are opting for Automatic Renewal/Recurring billing. You agree to provide current, complete and accurate information for your billing account on your membership application and to promptly update all information to keep your billing account current complete and accurate (including change in billing address, credit card number or credit card expiration date) and promptly notify us if your payment method is canceled (e.g., for loss or theft) or if you become aware of a potential breach of security. You authorize SHPE to charge your billing account for your annual membership dues on May 1st so that your membership can be automatically renewed each year. You may resign your membership at any time or ask that your membership not be renewed after your then-current term expires June 30th. Please note, however, that if you resign your membership before your term expires, you will not be entitled to a prorated refund of any portion of your membership dues.

 [Add to Cart](#) [Close](#)

8. Check Out and You're Finished!

Cart Line Items				
net total	discount	quantity	price	item
Sub total: 0.00				
Total discount: 0.00				
Total tax: 0.00				
Total shipping: 0.00				
Total: 0.00				

Discount:	<input type="text"/>	apply
Source Code:	<input type="text"/>	apply
discounts applied:		

 [Check-Out](#)