

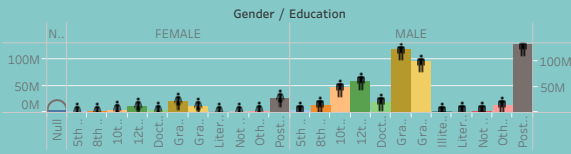
LOK SABHA ANALYSIS 2019

Total Winners
539

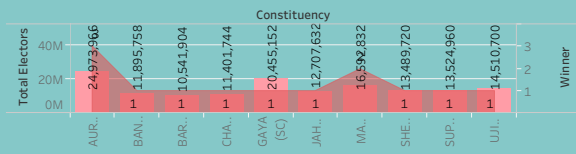
Total Criminal Cases
2,018

Total Votes
594,240,703

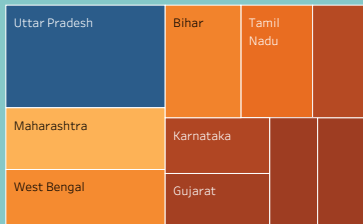
General Votes vs Gender & Education



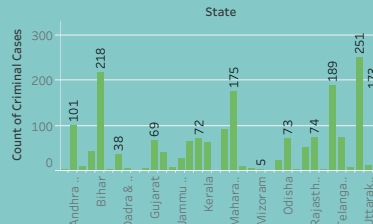
Total Electors & Winners in Each Constituency



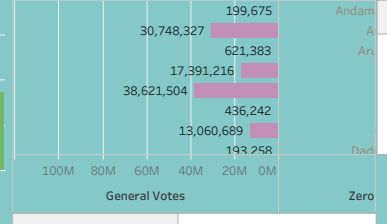
State wise Winners




State wise Criminal cases



State wise General & Postal Votes



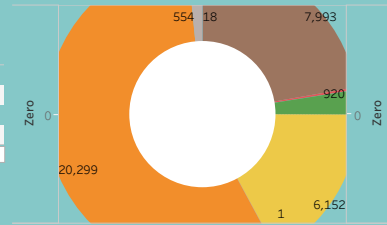
Party vs Winners



Winners by Category & Education

Category	Null	5th Pass	8th Pass	10th Pass	12th Pass
GENERAL	0	2	8	35	49
SC			2	1	10
ST	1	1	1	2	10

Party vs Postal votes



Education

- Null
- 5th Pass
- 8th Pass
- 10th Pass
- 12th Pass
- Doctorate
- Graduate
- Graduate Professio..
- Illiterate
- Literate
- Not Available
- Others
- Post Graduate

Gender

- Null
- FEMALE
- MALE

Measure Names

- Total Electors
- Winner

Top10 10

Winner 25 78

Party

- AAM
- AAP
- ABGP
- ABSPK
- ADAL
- AGP
- AHFBK
- AHNP
- AIADMK
- AIFB