

Education Hub



Helping International Students Decide their future

Problem

- 231,186 international students enrolled in the higher education sector.
- Dropout rates over 20%
- What could be the factors ?
 - **Accommodation Costs**
 - Tuition fees
 - Income
 - Net Debt
 - Employment
 - ...

Accommodation

Columns ▼

State 🔍 ⬆️ ⬆️

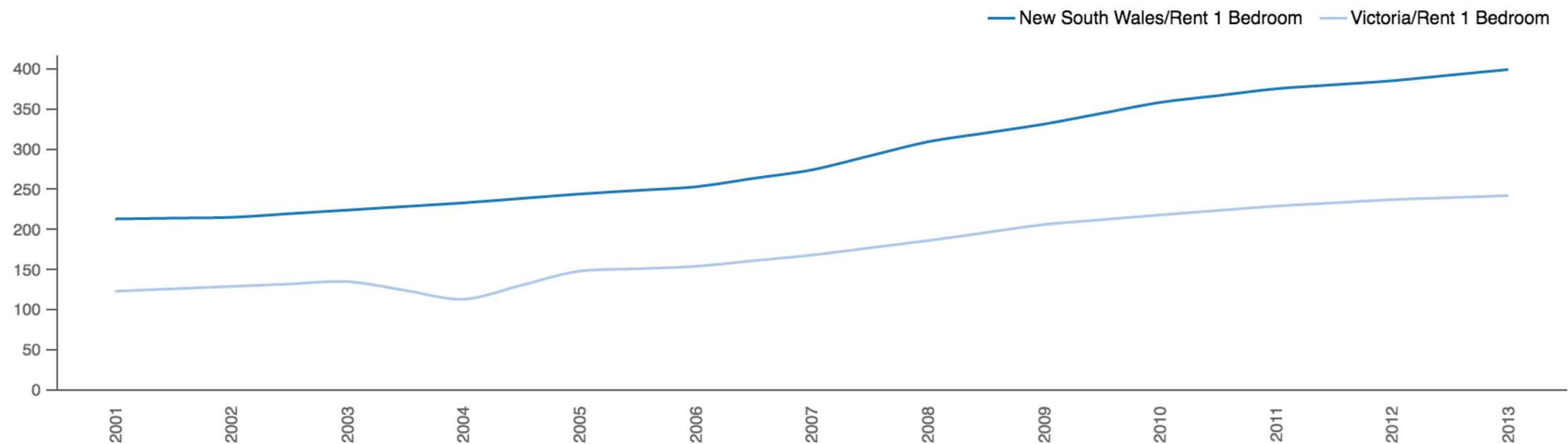
Rent 1 Bedroom ⬆️ ⬆️

Rows ▼

Year 🔍 ⬆️ ⬆️

Filter ▼

Info: 15:19 / 3 x 15 / 0.02s



NSW University

Columns ▼

Retention Rate ▲

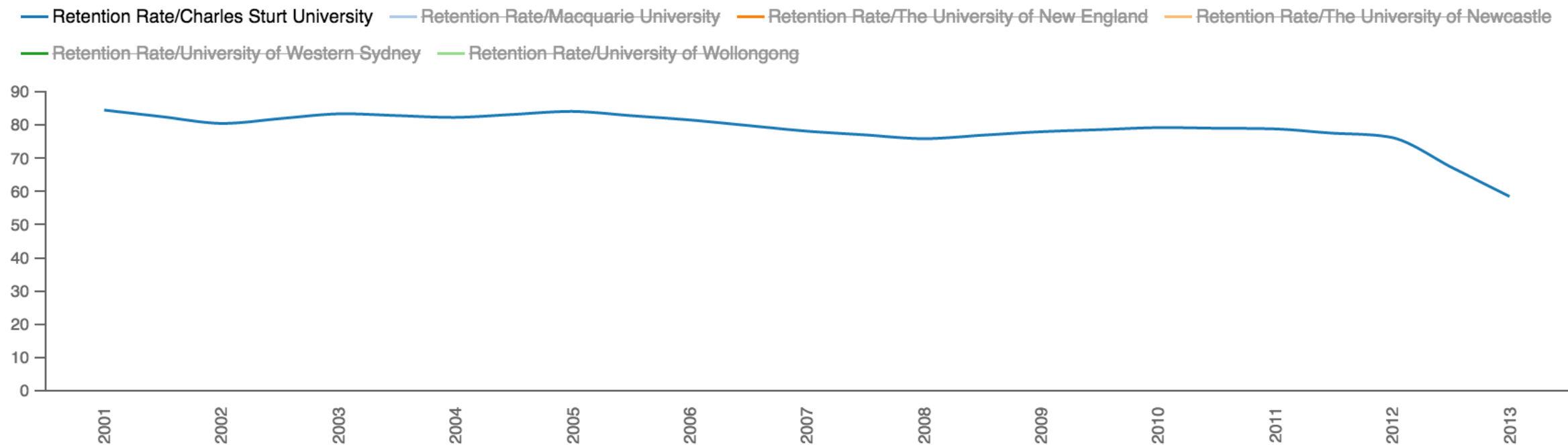
Institution 🔍 ▲

Rows ▼

Year 🔍 ▲

Filter ▼

Info: 15:34 / 7 x 15 / 0.04s



NSW University

Columns ▼

Retention Rate ◀▶

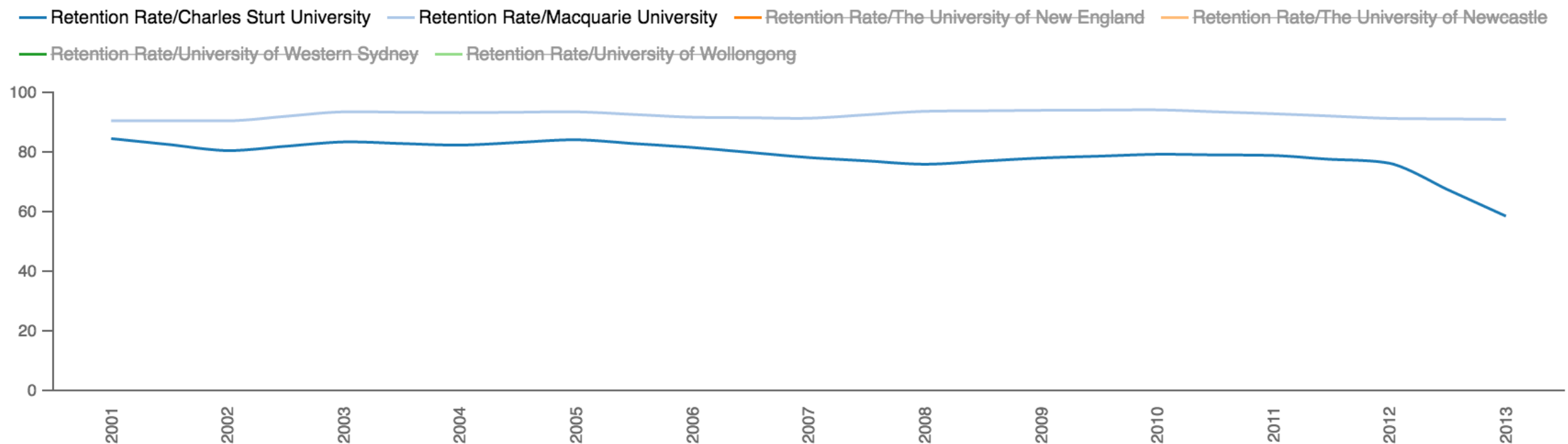
Institution 🔍 ◀▶

Rows ▼

Year 🔍 ◀▶

Filter ▼

Info: 15:34 / 7 x 15 / 0.04s



VIC University

Columns ▼

Retention Rate ▴ ▾

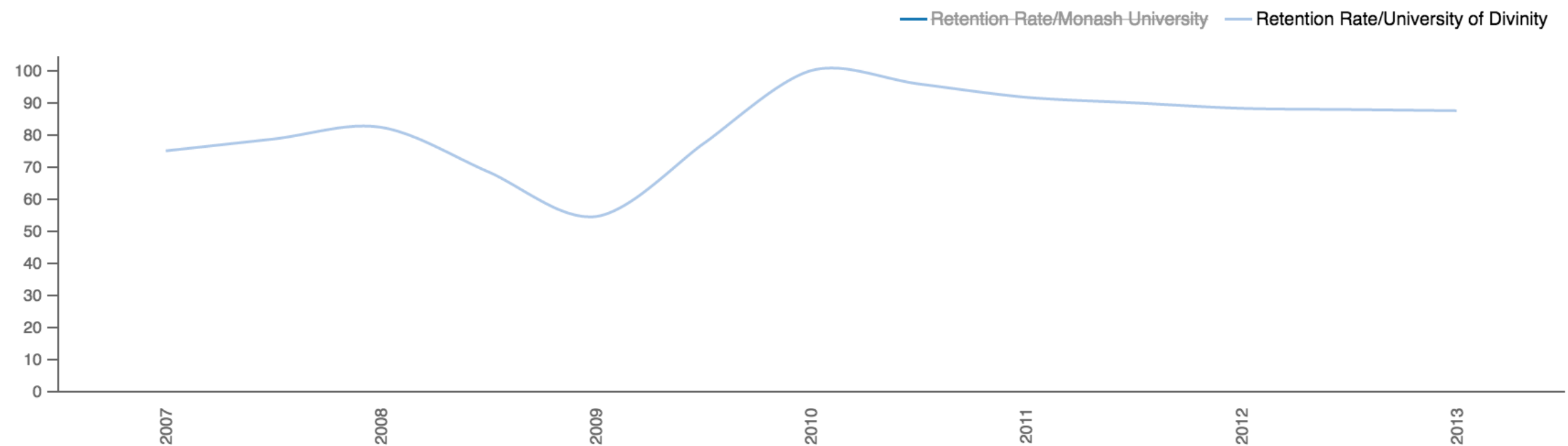
Institution 🔍 ▴ ▾

Rows ▼

Year 🔍 ▴ ▾

Filter ▼

Info: 15:37 / 3 x 9 / 0.02s



VIC University

Columns ▼

Retention Rate ▴ ▾

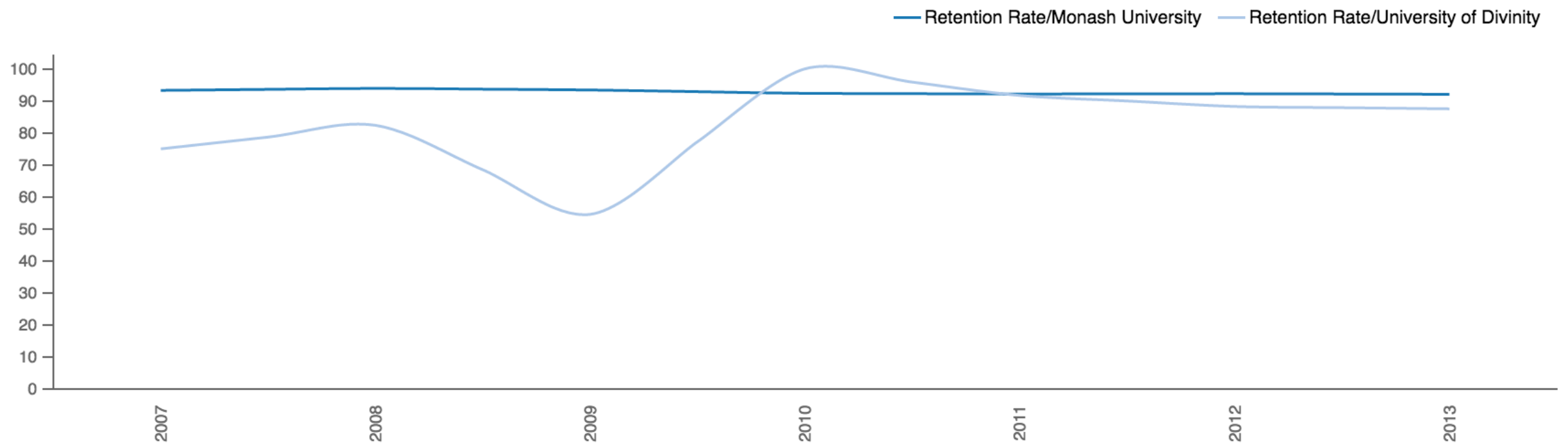
Institution 🔍 ▴ ▾

Rows ▼

Year 🔍 ▴ ▾

Filter ▼

Info: 15:37 / 3 x 9 / 0.02s



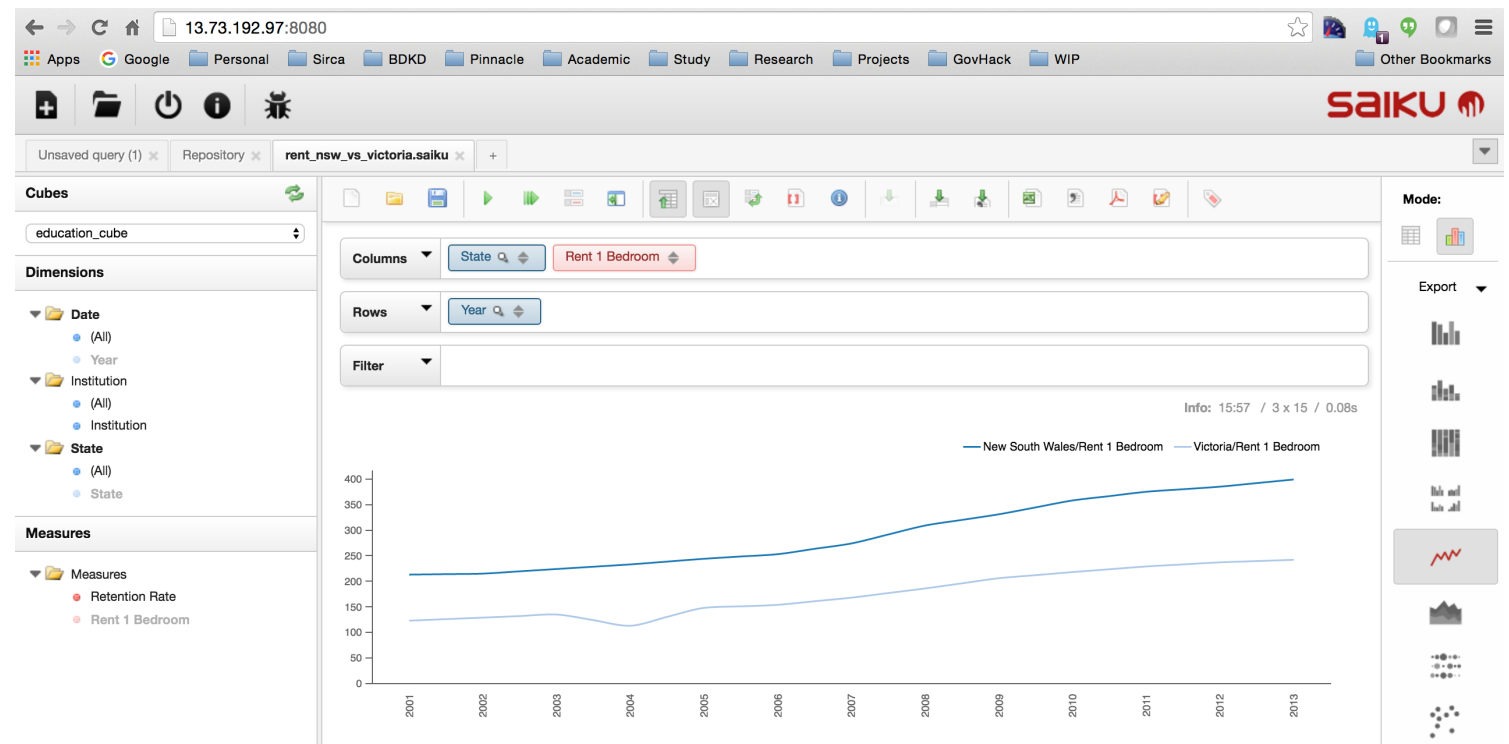
Solution Stack



Education Hub Platform

```
[ 55,  
  372,  
  "000372E",  
  "",  
  "No",  
  "09 - Society and Culture",  
  "0919 - Economics and Econometrics",  
  "091901 - Economics",  
  "Bachelor Degree",  
  "No",  
  "No",  
  "English",  
  "182.0000000000",  
  "94080.0000000000",  
  "00099F",  
  27,  
  "Bachelor of Property Economics"]
```

API



Dashboard

Next Steps

- Reusable Tech Stack
- Explore Other factors
- Enable App providing insights into the data (using the apis)

*Thank
you*

