

FANIMATION

Supervisor: *LE MONG THUY*

Semester: *01*

Batch No: *T1.2210.E1*

Group No: *06*

Order:	Full name	Roll No.
1.	Nguyen Ngoc Quy	Student1429105
2.	Tran Ngoc Anh	Student1429420
3.	Tran Nguyen Thanh Toan	Student1429538

Month: 01 Year: 2023

This is to certify that

Mr. NGUYEN NGOC QUY

Mr. TRAN NGOC ANH

Mr. TRAN NGUYEN THANH TOAN

Have successfully Designed & Developed

FANIMATION

Submitted by:

NGUYEN NGOC QUY

Date Of Issue:

23 January 2023

Authorized Signature:

Content

Content

Acknowledge

Synopsis

Review1(6-9)

Review2(10-11)

Review3(12-20)

Testting Document ()

Final Checklist ()

Tasksheet ()

Acknowledge

The eProject, as we understand it, is a step-by-step learning environment that intimately stimulates classroom and lab-based instructional practices into concise and precise implementation. It's project execution at your fingertips! An electronic, live junction on the device that allows you to

- Use a step-by-step methodology, i.e. a hierarchical management method.
- Create a larger, more dependable application.
- The use of specific utilities is a user-created application. - A single program to unified code leads to a complete application.

Implementation of learning concepts at various stages of the process.

- Enhance skills and add value.
- Participate in a real-world project - Provide a realistic scenario and assist in the development of more complex and useful applications.
- Mentoring via email support.

We would like to express our gratitude to our professor and other students for their valuable assistance throughout the project. Aside from the errors we made in the project, we believe we will have more opportunities to broaden our understanding of the field of web development. We also acknowledge your information and the "demo" project from India's APTECH, which would allow us to obtain more experience in the project. Since we have acquired more knowledge from the project, we will continue to learn as much as we can to achieve more extraordinary achievements in the long term.

Your Sincerely!

Team Group 6

Synopsis

Our goal is to give real project samples to consumers. Our applications are built with the aim of making things around more developed and able to reach consumers in the fastest and most convenient way.

The goal is not just to know about programming languages but to be able to handle real situations by creating apps, e-commerce sites, e-commerce sites. And maybe for users to be able to use them in the easiest, most efficient way.

This project is the first as well as the most basic project for our students to approach future work in the most practical way. The above projects are carried out with the participation of teachers to be able to provide us with necessary information as well as avoid unnecessary errors during project implementation.

Website (in this project) is a tool that can let users know the knowledge and materials that users need to find, as well as create the most effective and easy-to-access website for users. .

And finally, the most necessary thing is that we need to have a good understanding of this topic so that we can make the most accurate and easy-to-understand arguments. We will go through the project samples and the requirements are given.

And get back eprojects@aptech.ac.in as the assigned schedule.

Design Plan: Fanimation	Document Name: Problem Definition	SWD/Form No.01/FT/Ver1.0
Effective Date: 30-01-2023	Version 1.0	Page No: 1 of 20

Problem Definition

Fanimation is in the business of revolutionizing home appliances, by solving one problem at a time. Every household appliance we create blends mindful design, energy-efficiency and next-gen smart tech.

We think, dream and obsess over customer experience. We are Fanimation.

Fanimation is a global manufacturer of standard and custom fans and fan accessories. With over 40 years of experience, Fanimation has been supplying quality engineered cooling products and assemblies to a wide range of industries and applications. Fanimation has engineering, sales, and manufacturing facilities.

Fanimation strives hard to be environmentally friendly. We encourage you to browse our products online, which includes all the latest information on our great products and styles.

You are supposed to create a Single-Page-Application and responsive Website for them with the below mentioned requirement specifications.

The website is to be developed for the Windows Platform using HTML5, JSON, Angular JS, JavaScript and Geolocation. The site should work well in all leading browsers including Chrome, IE, Firefox etc.

Functional Requirement Specification:

The portal will be designed as a Single-Page-Application and responsive Website with a set of pages and menus that represent choice of activities to be performed. The pages, menus, and other visual elements must be designed in a visually appealing manner with attractive fonts, colors, and animations.

All of these should also be laid out in a responsive manner

The Web site is to be created based on the following requirements:

	Prepared by (Student)	Approved by (Faculty)
	Project Group No: 06	Le Mong Thuy
Signature		
Date	30-01-2023	

Design Plan: Fanimation	Document Name: Problem Definition	SWD/Form No.01/FT/Ver1.0
Effective Date: 30-01-2023	Version 1.0	Page No: 2 of 20

- 1) The top of the page should be presented with a suitable logo and images of special fans.
- 2) The site must contain various sections viz. Ceiling fans, Pedestal fans, Wall fans, Exhaust fans, Accessories with products listed in these categories.
- 3) Create a slide of images of special fans for each type in categories, on the right of menu.
- 4) Menu should be provided with the section names and should be linked to the sections.
- 5) Filters should be provided for Category, Type, Price Range, Colour, Brands etc.
- 6) Create a searching box for client, who want to search model.
- 7) Move pointer on any product should open pop-up window with images, description and price of the product.
- 8) Gallery should be added for viewing different images.
- 9) Product Review and Rating must be allowed to enter by the user.
- 10) Create many categories of sale product, top sales product etc...
- 11) Create a chatbox (with bot or admin) for client, who have questions or need help.
- 12) Site map, Gallery, about us, FAQ link, Contact us link must be added.
- 13) About Us and Contact Us: This menu option should display Email id, address, and contact number.
- 14) Section for various offers in the store should be provided with listing of offers with details.
- 15) Color combination must be uniform throughout the project.
- 16) Navigation must be smooth.

	Prepared by (Student)	Approved by (Faculty)
	Project Group No: 06	Le Mong Thuy
Signature		
Date	30-01-2023	

Design Plan: Fanimation	Document Name: Customer Requirements Specifications	SWD/Form No.02/FS/Ver1.0
Effective Date: 30-01-2023	Version 1.0	Page No: 3 of 20

Customer Requirements Specifications

User:

Input:

- Member registration data.
- Data information to choose.
- Suggestions for admins.

Process:

- Product information search.
- Find information about product designs.
- Check member registration information.
- Check comment information.

Output:

- Notification of successful/fail registration.
- Information about selected products.
- Information about product design
- Notice of success/failure feedback.

	Prepared by (Student)	Approved by (Faculty)
	Project Group No: 06	Le Mong Thuy
Signature		
Date	30-01-2023	

Design Plan: Fanimation	Document Name: Customer Requirements Specifications	SWD/Form No.02/FS/Ver1.0
Effective Date: 30-01-2023	Version 1.0	Page No: 4 of 20

Webmaster:

Input:

- Login information.
- Filter condition.
- Information about product design.
- Member information to be registered.
- Reply to member's comments.

Process:

- Check feedback information.
- Check comments.
- Check log in.

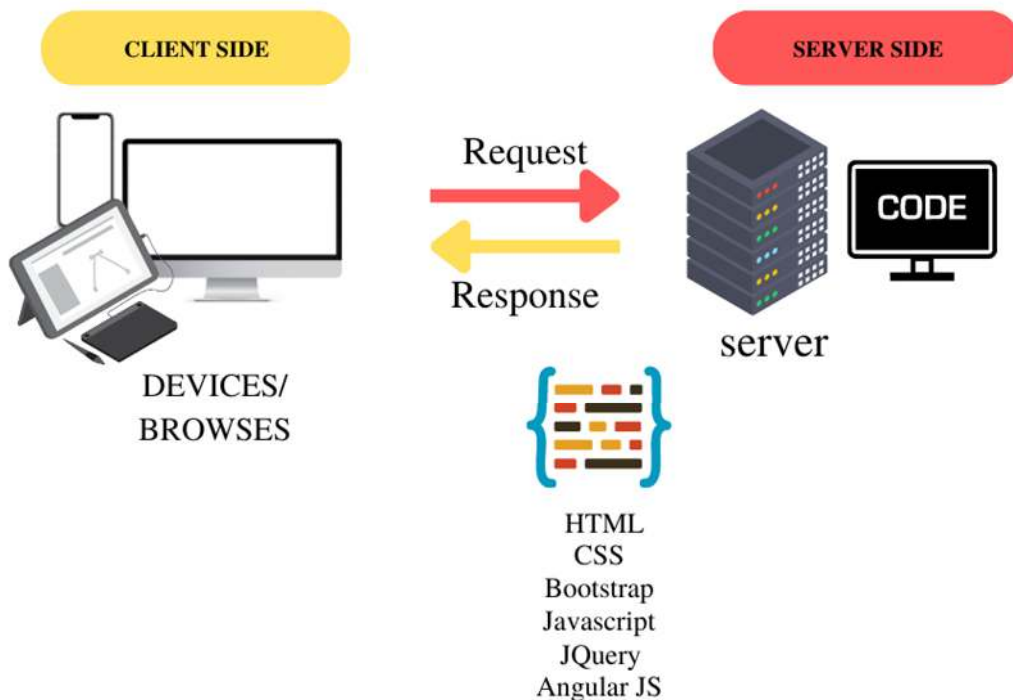
Output:

- Notification of login success/failure.
- Notification of successful/failed feedback response.
- Notice of successful/failed comment deletion.
- Result search, sort.
- FAQ.

	Prepared by (Student)	Approved by (Faculty)
	Project Group No: 06	Le Mong Thuy
Signature		
Date	30-01-2023	

Design Plan: Fanimation	Document Name: Architecture and design of the Fanimation	SWD/Form No.03/AF/Ver1.0
Effective Date: 01-01-2002	Version 1.0	Page No: 5 of 20

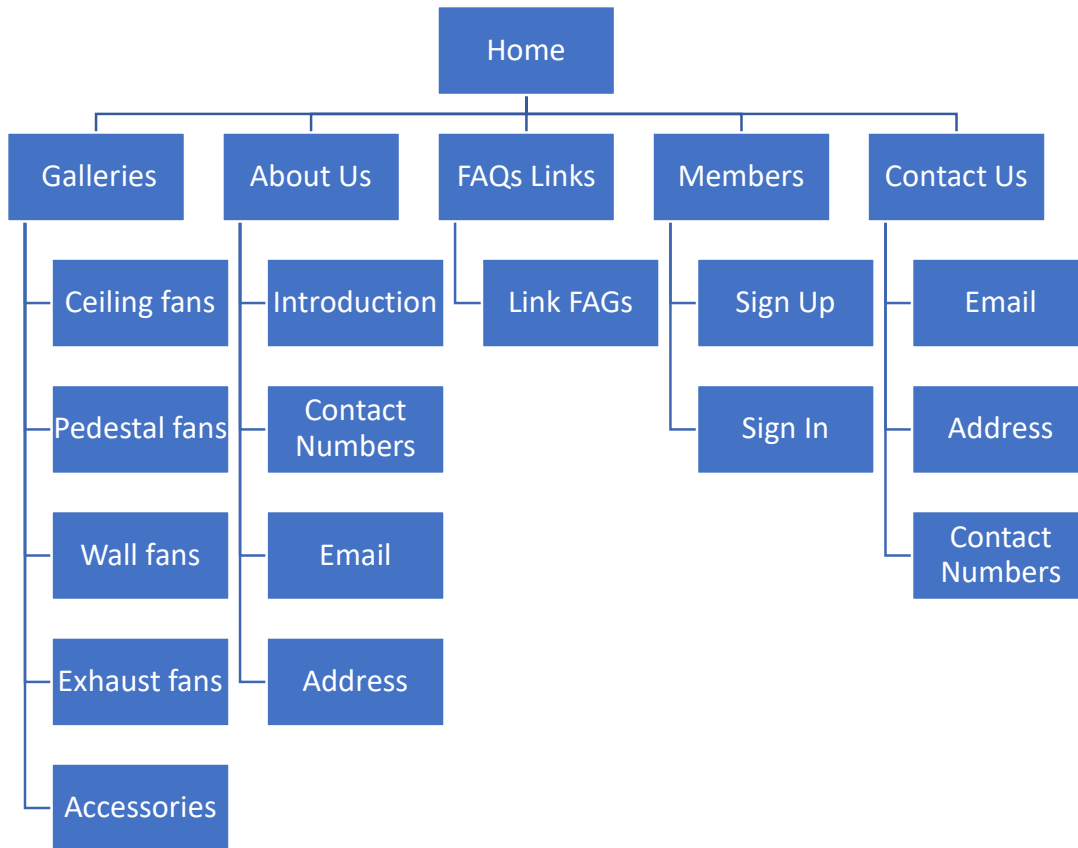
Architecture and design of the project



	Prepared by (Student)	Approved by (Faculty)
	Project Group No: 06	Le Mong Thuy
Signature		
Date	30-01-2023	

Design Plan: Doodle New Search Tool	Document Name: SiteMap	SWD/Form No.04/SM/Ver1.0
Effective Date: 01-01-2002	Version 1.0	Page No: 6 of 20

SiteMap

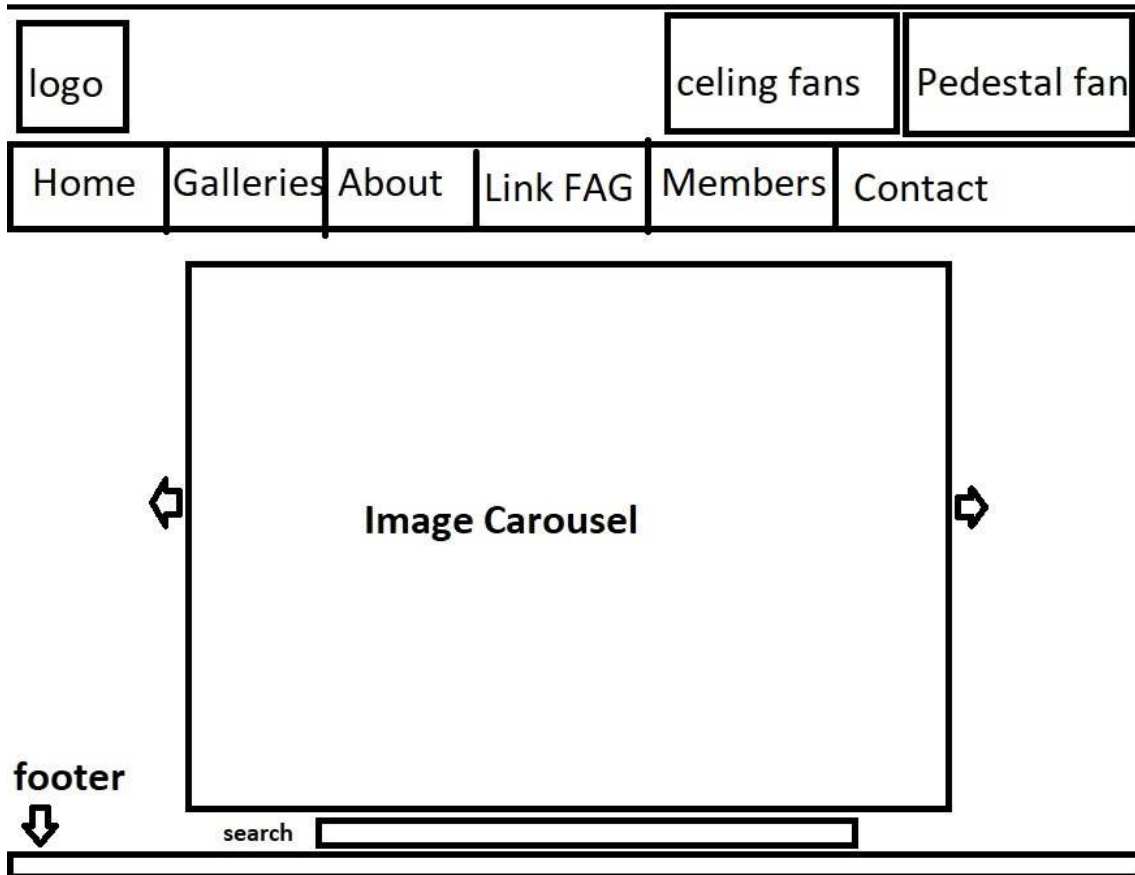


	Prepared by (Student)	Approved by (Faculty)
	Project Group No: 06	Le Mong Thuy
Signature		
Date	30-01-2023	

Design Plan: Doodle New Search Tool	Document Name: Screen shots	SWD/Form No.05/SS/Ver1.0
Effective Date: 01-01-2002	Version 1.0	Page No: 7 of 20

Screen shots

I.Home



Description : Homepage with Logo and special product on the top.

On body, “Image carousel” introduce about categories with images.

From : Home.html

To : Gallery – About Us – Link FAG – Register – Contact Us

	Prepared by (Student)	Approved by (Faculty)
	Project Group No: 06	Le Mong Thuy
Signature		
Date	30-01-2023	

Design Plan: Doodle New Search Tool	Document Name: Screen shots	SWD/Form No.05/SS/Ver1.0
Effective Date: 01-01-2002	Version 1.0	Page No: 8 of 20

II.Galleries

logo		celing fans		Pedestal fan	
Home	Galleries	About	Link FAG	Members	Contact

Ceiling fans

--	--	--

Pedestal fans

--	--	--

view more>>

view more>>

footer

↓

search

Description: showing all categories with products

From: Gallery.html

To: “product-name”.html

	Prepared by (Student)	Approved by (Faculty)
	Project Group No: 06	Le Mong Thuy
Signature		
Date	30-01-2023	

Design Plan: Doodle New Search Tool	Document Name: Screen shots	SWD/Form No.05/SS/Ver1.0
Effective Date: 01-01-2002	Version 1.0	Page No: 9 of 20

II.1 Product

logo		celing fans		Pedestal fan	
Home	Galleries	About	Link FAG	Register	Contact

Product - Name

image of product

infomation

shopping

footer



search

Description: information of product and shopping

	Prepared by (Student)	Approved by (Faculty)
	Project Group No: 06	Le Mong Thuy
Signature		
Date	30-01-2023	

Design Plan: Doodle New Search Tool	Document Name: Screen shots	SWD/Form No.05/SS/Ver1.0
Effective Date: 01-01-2002	Version 1.0	Page No: 11 of 20

logo		celing fans		Pedestal fan	
Home	Galleries	About	Link FAG	Members	Contact

FAQ Screen

footer
 ↓

search

Description : FAQ page show frequently asked questions.

V. Contact us

	Prepared by (Student)	Approved by (Faculty)
	Project Group No: 06	Le Mong Thuy
Signature		
Date	30-01-2023	

Design Plan: Doodle New Search Tool	Document Name: Screen shots	SWD/Form No.05/SS/Ver1.0
Effective Date: 01-01-2002	Version 1.0	Page No: 12 of 20

logo		celing fans		Pedestal fan	
Home	Galleries	About	Link FAG	Members	Contact

Contact Us:

Email:

Address:

Phone Number:

Location maps
googlemaps.

footer



search

Description: information and local on maps

	Prepared by (Student)	Approved by (Faculty)
	Project Group No: 06	Le Mong Thuy
Signature		
Date	30-01-2023	

Design Plan: Doodle New Search Tool	Document Name: Testing document	SWD/Form No.06/TD/Ver1.0
Effective Date: 01-01-2002	Version 1.0	Page No: 13 of 20

Testing document

Sr.No	Features Tested	Remarks
1		
2		
3		
4		
5		
6		
7		
8		
9		
10		
11		
12		
13		
14		
15		

	Prepared by (Student)	Approved by (Faculty)
	Project Group No: 06	Le Mong Thuy
Signature		
Date	30-01-2023	

Design Plan: Doodle New Search Tool	Document Name: Final checklist	SWD/Form No.07/FC/Ver1.0
Effective Date: 01-01-2002	Version 1.0	Page No: 14 of 20

Final checklist

Sr.No	Aspected Tested	Suggestion/ Remarks
1	Are all the users able to view the images and links?	
2	Have all the views, modules and controllers been properly integrated and is the site function as a single page application?	
3	Are the GUI content devoid of spelling mistakes?	
4	Is the application user-friendly?	
5	Is the Website launching correctly in all popular browsers?	
6	Are all the forms validated with proper criteria?	
7	Do all text links lead to the appropriate website?	
8	Do all image links lead to the appropriate website?	
9	Are all the images and links clearly visible on the page?	
10	Does the Web page work properly in all the tested browsers?	
11	Does the Web page take too long to be loaded fully?	
12	Is the navigation sequences correct through all the Web pages on the site?	
13	Is the JavaScript code working as expected in all click events?	

	Prepared by (Student)	Approved by (Faculty)
	Project Group No: 06	Le Mong Thuy
Signature		
Date	30-01-2023	

Design Plan: Doodle New Search Tool	Document Name: Task Sheet	SWD/Form No.08/TS/Ver1.0
Effective Date: 01-01-2002	Version 1.0	Page No: 15 of 20

No	Member	Contents	Page Name	Activity Plan	Date of Preparation of Activity Plan		
				Planed Start Date	Actual Start Date	Actual Days	Status
1	Nguyen Ngoc Quy	Homepage, Product, Gallery, CSS - Bootstrap	Home.html	5/2/2023	5/2/2023	5	OK
			Product1.html Gallery.html	5/2/2023	5/2/2023	5	OK
2	Tran Nguyen Thanh Toan	About Us Register	About.html	5/2/2023	5/2/2023	5	OK
			Register.html	5/2/2023	5/2/2023	5	OK
3	Tran Ngoc Anh	Product, pop - up, JQuery, Json FAQ	Index.html Product1.html Card.html	5/2/2023	5/2/2023	5	OK
			Faqlink.html	5/2/2023	5/2/2023	5	OK

	Prepared by (Student)	Approved by (Faculty)
	Project Group No: 01	
Signature		
Date		