

credit card customer report

Q4

Q3

Q2

Q1

M

F

week_start_date

All

revenue

57M

amount

46M

income

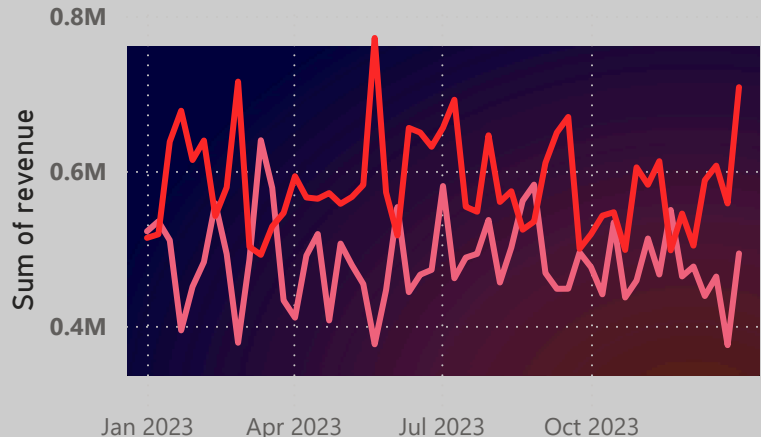
588M

CSS

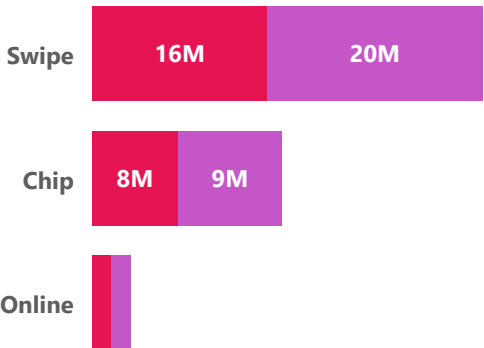
3.19

revenue by week

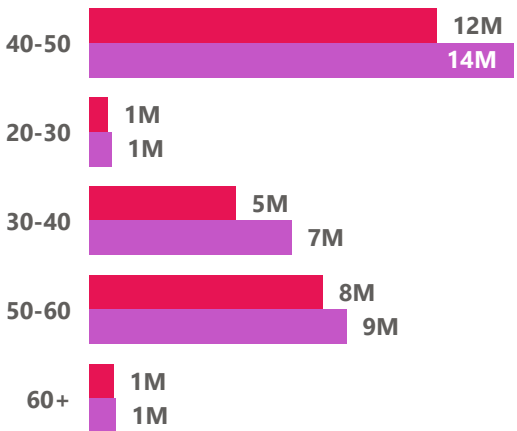
gender F M



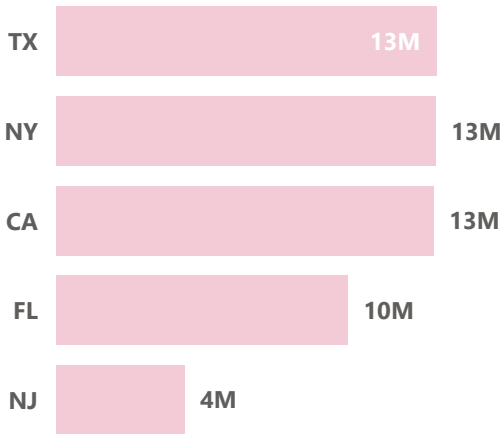
Sum of revenue by use_chip and gender



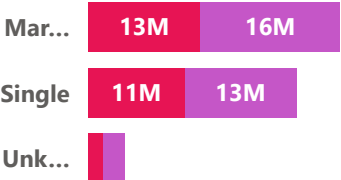
revenue by age group



top 5 states

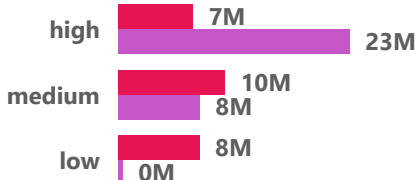


Sum of revenue by marital_status and gender



customer_job	Sum of revenue	Sum of interest_earned	Sum of income
Blue-collar	7040606	967751	73516911
Businessman	17697472	2584604	190350431
Govt	8335534	1182231	90834727
Retirees	4617448	641692	49619308
Total	56517011	7982480	587599783

Sum of revenue by income group and gender



Sum of revenue by dependent_count and gender

