

DIVERSITY AND INCLUSION REPORT

500

Total Employee



295

Men



205

Women

2.06

Men AVG rating

1.89

Women AVG rating

66

New hire

9.40%

Resigned %

47

Resigned

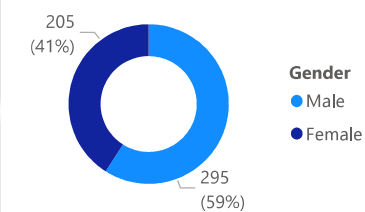
51

FY21 Promotion

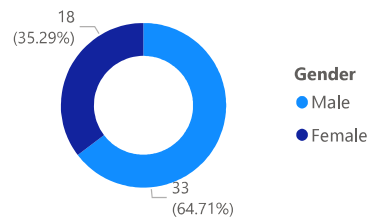
36

FY 20 Promotion

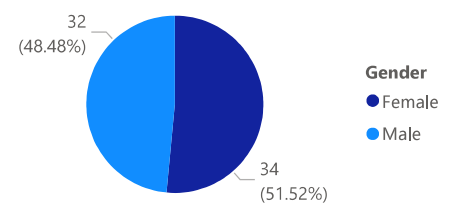
Employee by Gender



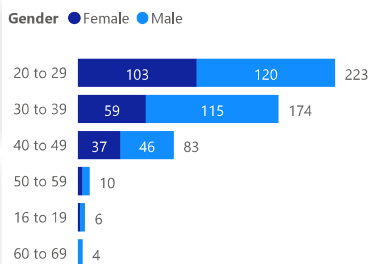
FY21 Promotion



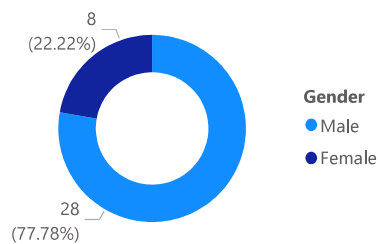
New Hire



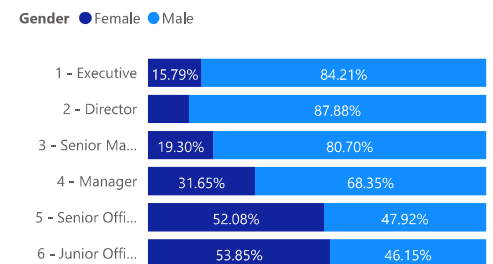
Age group



FY20 Promotion



Employee by grade after FY21 promotions



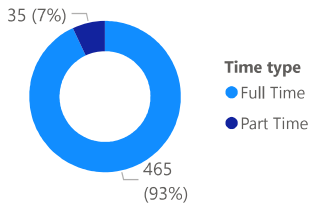
DIVERSITY AND INCLUSION REPORT

Time type	Female	Male	Total
Full Time	172	293	465
Part Time	33	2	35
Total	205	295	500

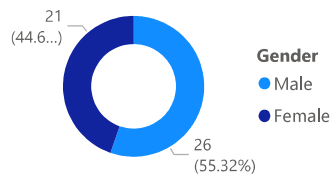
FY 20 Promotion by Time type	Female	Male	Total
Full Time	15	33	48
Part Time	3	3	6
Total	18	36	54

FY 21 Promotion by Time type	Female	Male	Total
Full Time	6	28	34
Part Time	2	2	4
Total	8	30	38

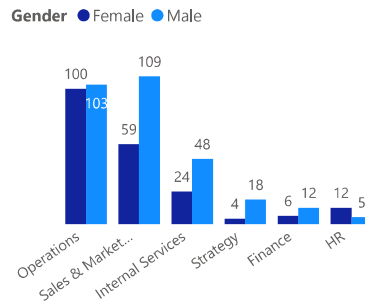
Employee by Time type



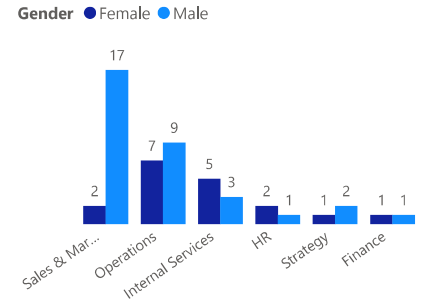
Resigned



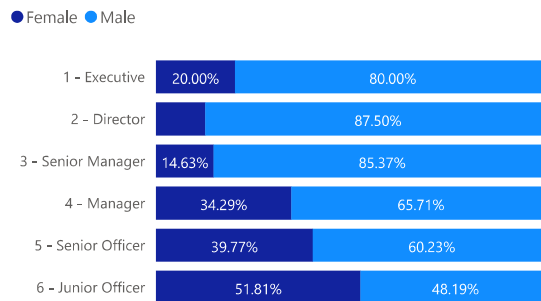
Employee by Department



FY21 Promotion by Department



Employee by grade before FY20 promotions



Employee by grade after FY20 promotions

