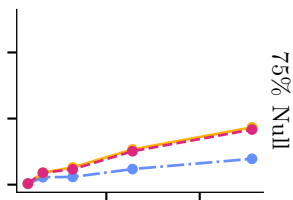
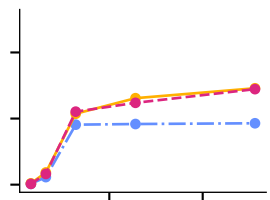
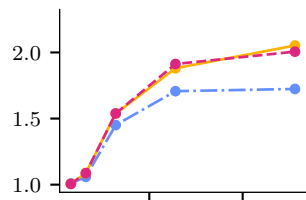
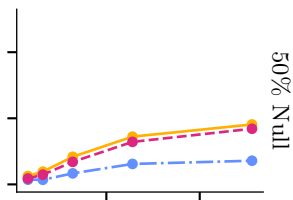
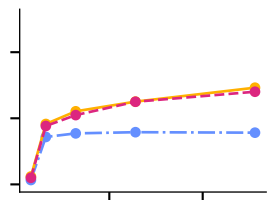
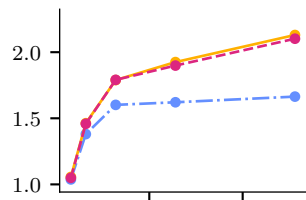
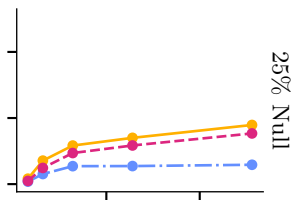
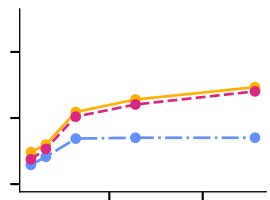
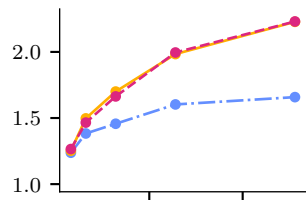
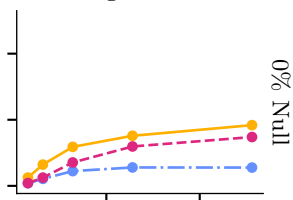
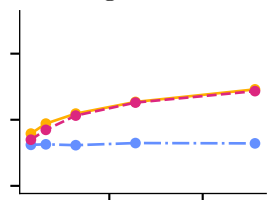
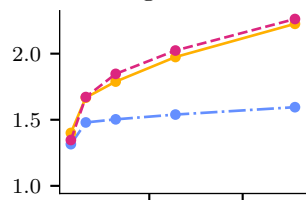


Power Ratio ($L=10$ / $L=5$) vs Number of Tested Hypotheses

Testing Scheme: D

Testing Scheme: E

Testing Scheme: I



0% Null

25% Null

50% Null

75% Null

- Benjamini-Hochberg Correction
- Bonferroni Correction
- Bonferroni-Hochberg Correction

Number Of Tested Hypotheses