

Sales Report

Selecione a data 01/09/2013 01/12/2014

118,73 Mi

Soma de sales

1,13 Mi

Soma de Units Sold

9,21 Mi

Soma de Discounts

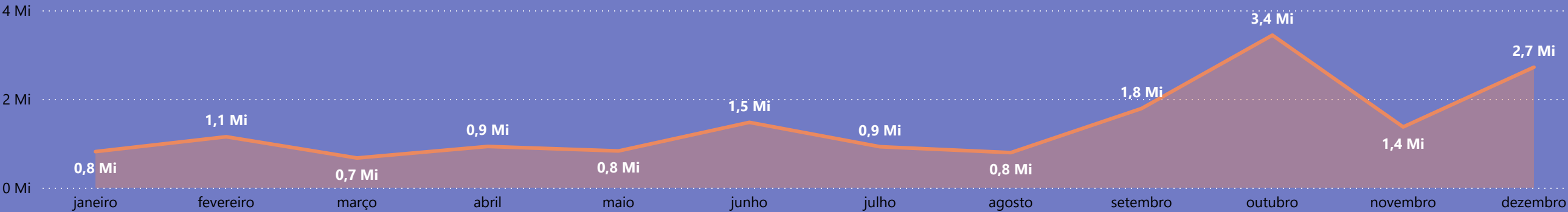
127,93 Mi

Soma de Gross Sales

101,83 Mi

Soma de COGS

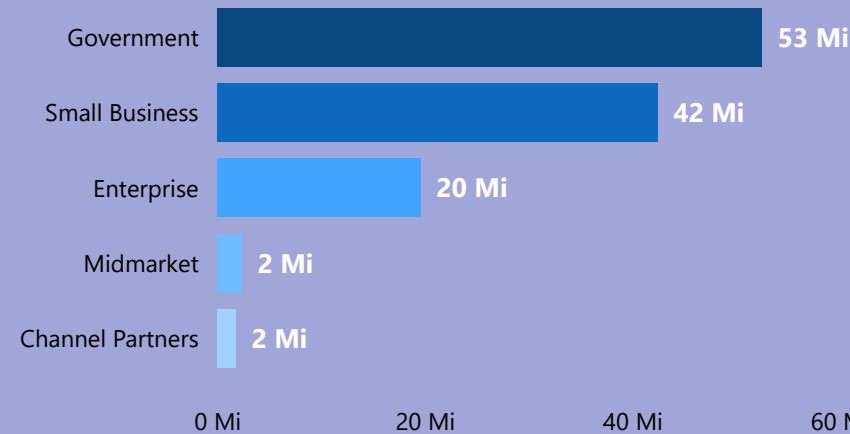
Soma de sales por mês



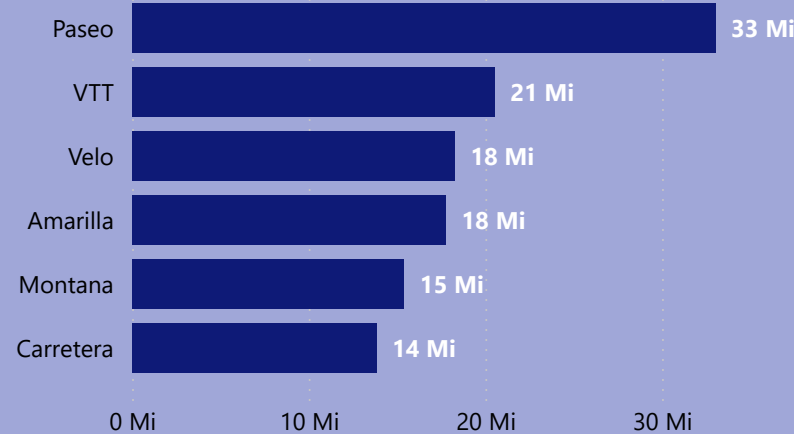
Sales x Segmento - Barras

Barras

Setores



Soma de Sales por Product



Sales por país




Lucro Report

2013

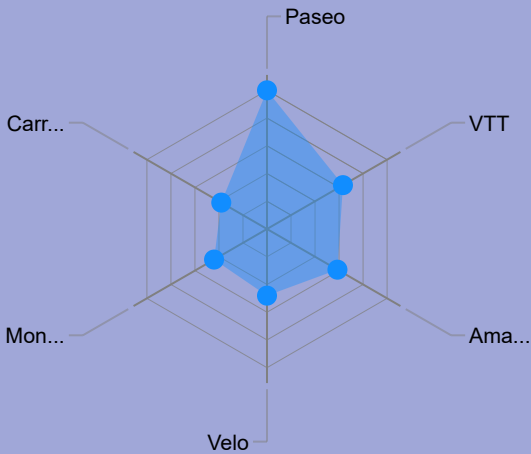
2014

⚡ Ano2014✕


⚡ Country✕



Soma de Profit por Product



Soma de Profit por Segment



Soma de Profit por Trimestre

