

United States Flight Delays and Performance in 2017

In 2017, there are 5,674,621 United States flights. The pie chart has shown the overall performance of all the flights in the UNited States. 19.82% of flights were arrived with d..	The number of flights that were delayed, cancelled or diverted in each month are as follow. The trend shows several peaks that issues occured, which are January, June and ..	Across the year, the most common reason of delay is late aircraft delay. It is due to a previous flight with same aircraft arrived late, causing the present flight to depart late.	Look into the delays in terms of minutes would be more clearly showing the actual situation. Late aircraft delay is still the most common. But the issue on carrier delay is mo..	B y lo ..
--	---	---	---	--------------------

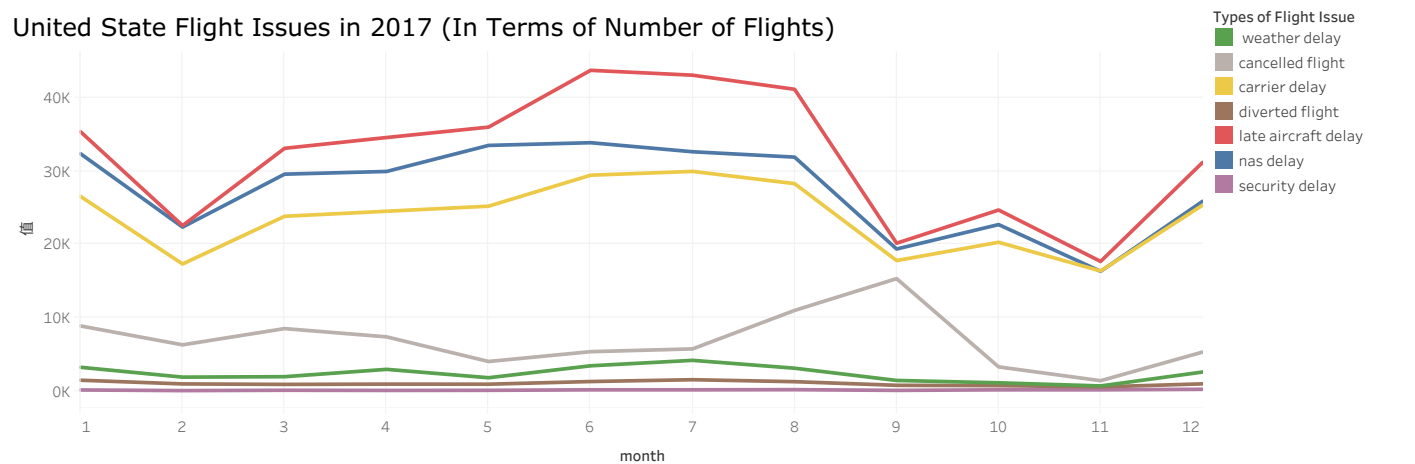
Flight Arrival Performance National (January - December, 2017)



United States Flight Delays and Performance in 2017

In 2017, there are 5,674,621 United States flights. The pie chart has shown the overall performance of all the flights in the United States. 19.82% of flights were arrived with d..	The number of flights that were delayed, cancelled or diverted in each month are as follow. The trend shows several peaks that issues occurred, which are January, June and ..	Across the year, the most common reason of delay is late aircraft delay. It is due to a previous flight with same aircraft arrived late, causing the present flight to depart late.	Look into the delays in terms of minutes would be more clearly showing the actual situation. Late aircraft delay is still the most common. But the issue on carrier delay is mo..	B y lo ..
--	--	---	---	--------------------

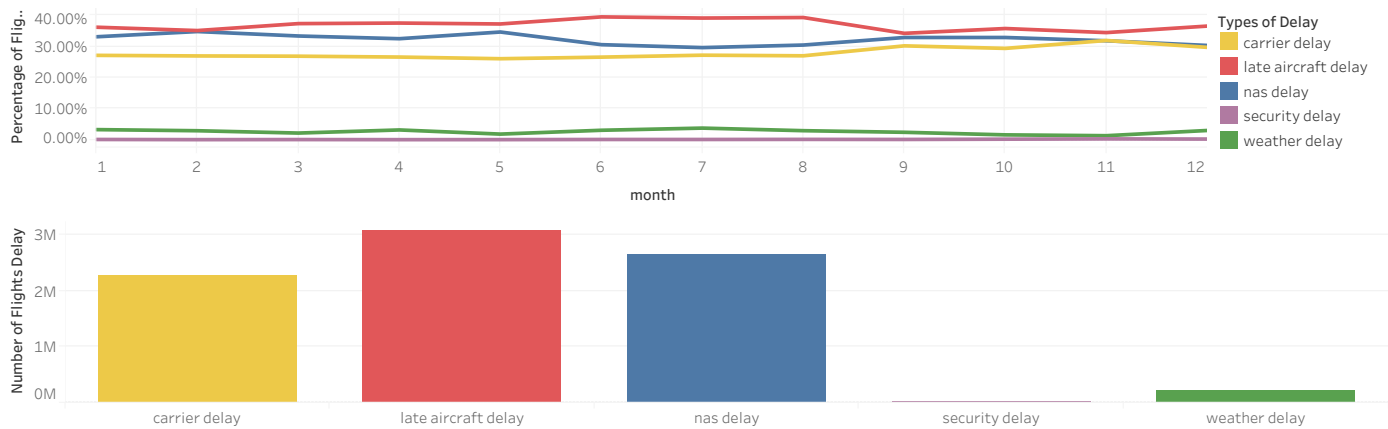
United State Flight Issues in 2017 (In Terms of Number of Flights)



United States Flight Delays and Performance in 2017

In 2017, there are 5,674,621 United States flights. The pie chart has shown the o..	The number of flights that were delayed, cancelled or diverted in each month are as follow. The trend shows several peaks that issues occurred, which are January, June and ..	Across the year, the most common reason of delay is late aircraft delay. It is due to a previous flight with same aircraft arrived late, causing the present flight to depart late.	Look into the delays in terms of minutes would be more clearerly showing the actual situation. Late aircraft delay is still the most common. But the issue on carrier delay is mo..	By looking at the delay arrival at each airport, the issues appeared the most serious at ATL, SFO, ORD ..
---	--	---	---	---

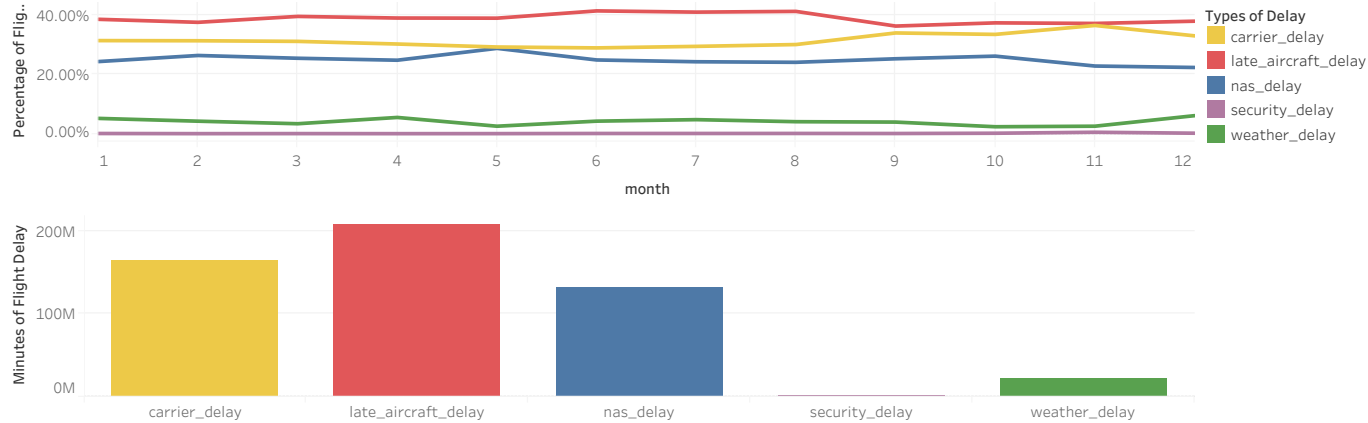
Flight Delay Situation (In Terms of Number of Flights)



United States Flight Delays and Performance in 2017

The number of flights that were delayed, cancelled or diverted in each month are as foll..	Across the year, the most common reason of delay is late aircraft delay. It is due to a previous flight with same aircraft arrived late, causing the present flight to depart late.	Look into the delays in terms of minutes would be more clearly showing the actual situation. Late aircraft delay is still the most common. But the issue on carrier delay is mo..	By looking at the delay arrival at each airport, the issues appeared the most serious at ATL, SFO, ORD and LAX. Seems there is no pattern between the delay and the location of the air..	For the 4 airports with the most serious delay arrival issue in minutes, the common delay reasons th...
--	---	---	---	---

Flight Delay Situation (In Terms of Minutes)



United States Flight Delays and Performance in 2017

Across the year, the most common reason of delay is late aircraft delay. It is due to a pr..

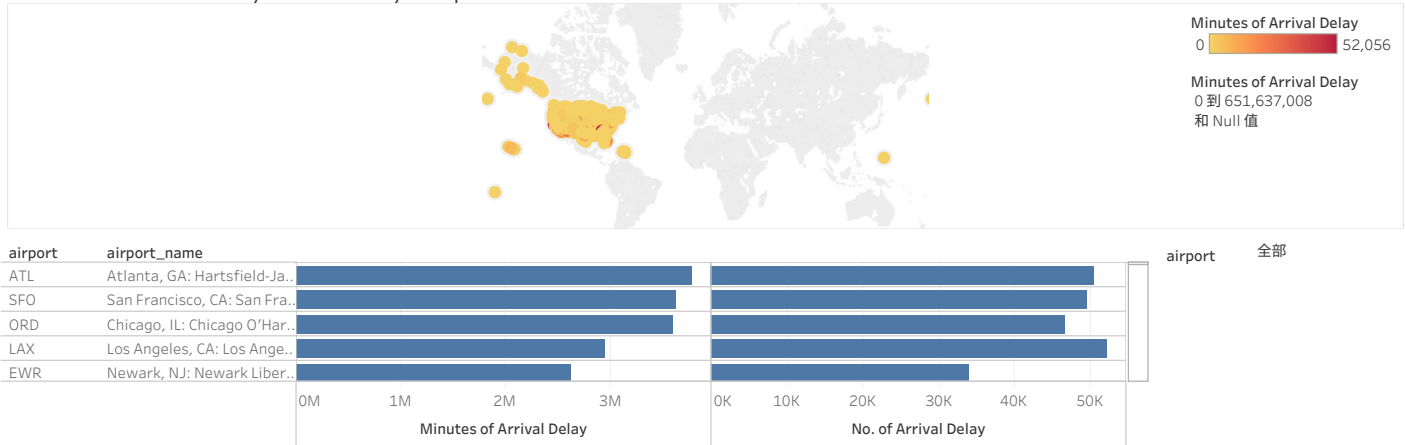
Look into the delays in terms of minutes would be more clearly showing the actual situation. Late aircraft delay is still the most common. But the issue on carrier delay is mo..

By looking at the delay arrival at each airport, the issues appeared the most serious at ATL, SFO, ORD and LAX. Seems there is no pattern between the delay and the location of the air..

For the 4 airports with the most serious delay arrival issue in minutes, the common delay reasons they had are matched with the previous slides. And the peak of delay are in J..

We can also look into the delay issue by carriers. There are 12 carriers from the United States. WN ha..

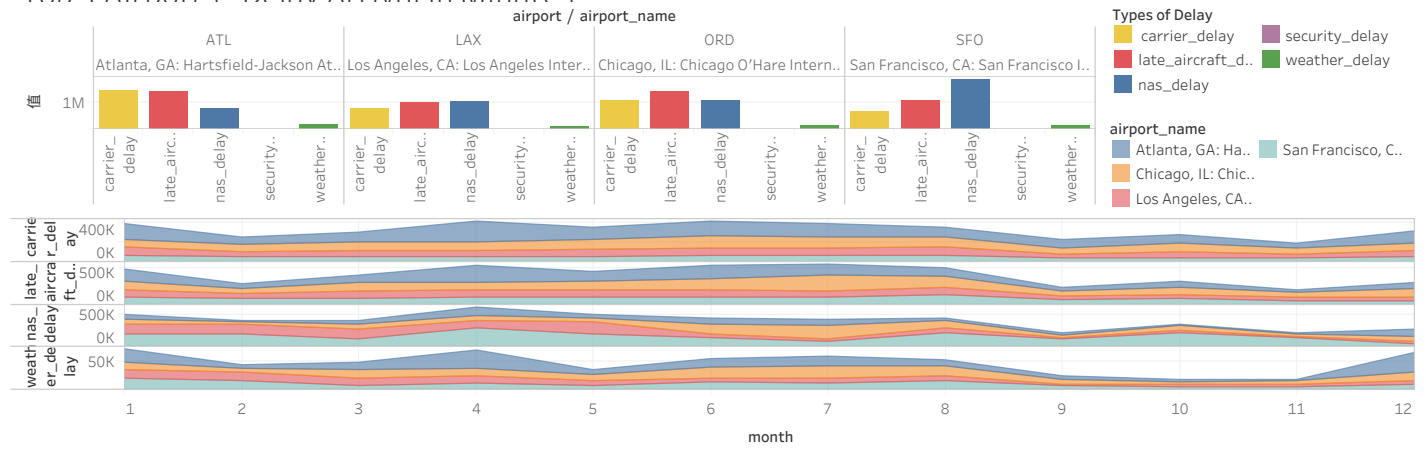
Condition of Delay Arrival by Airport



United States Flight Delays and Performance in 2017

Look into the delays in terms of minutes would be more clearly showing the ..	By looking at the delay arrival at each airport, the issues appeared the most serious at ATL, SFO, ORD and LAX. Seems there is no pattern between the delay and the location of the air..	For the 4 airports with the most serious delay arrival issue in minutes, the common delay reasons they had are matched with the previous slides. And the peak of delay are in J..	We can also look into the delay issue by carriers. There are 12 carriers from the United States. WN had the most serious problems on delays, while the problem for OO, AA and DL i..	For the 4 carriers having the most serious problem on delay arrivals in minutes, the common del..
---	---	---	--	---

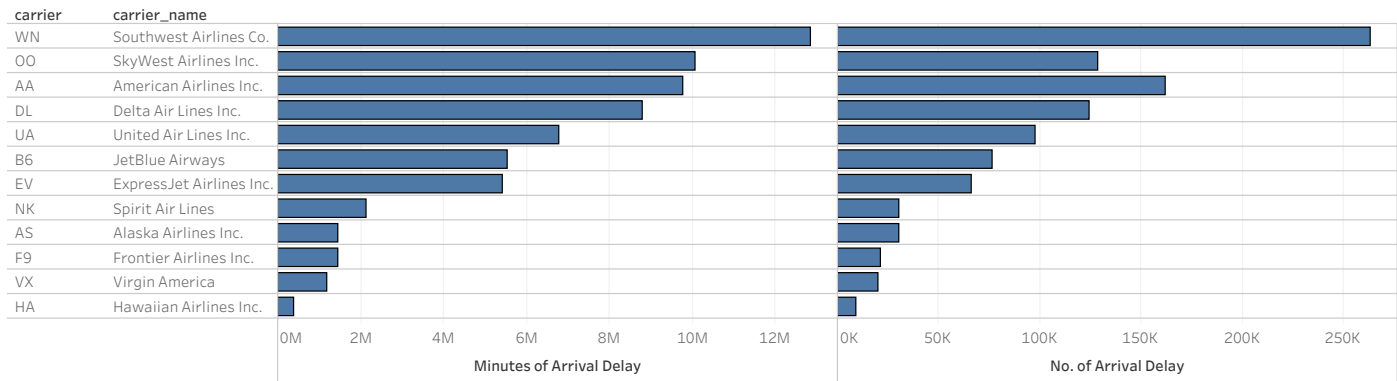
Top 4 Airports - Delay Arrival in Minutes



United States Flight Delays and Performance in 2017

L o o. .	By looking at the delay arrival at each airport, the issues appeared the most serious at ATL, SFO, ORD and LAX. Seems there is no pattern between the delay and the location of the air..	For the 4 airports with the most serious delay arrival issue in minutes, the common delay reasons they had are matched with the previous slides. And the peak of delay are in J..	We can also look into the delay issue by carriers. There are 12 carriers from the United States. WN had the most serious problems on delays, while the problem for OO, AA and DL i..	For the 4 carriers having the most serious problem on delay arrivals in minutes, the common delay reasons they had are also matched with the previous slides. And the pe..
-------------------	---	---	--	--

Condition of Delay Arrival by Carrier



United States Flight Delays and Performance in 2017

L o o .	By looking at the delay arrival at each airport, the issues appeared the most serious at ATL, SFO, ORD and LAX. Seems there is no pattern between the delay and the location of the air..	For the 4 airports with the most serious delay arrival issue in minutes, the common delay reasons they had are matched with the previous slides. And the peak of delay are in J..	We can also look into the delay issue by carriers. There are 12 carriers from the United States. WN had the most serious problems on delays, while the problem for OO, AA and DL i..	For the 4 carriers having the most serious problem on delay arrivals in minutes, the common delay reasons they had are also matched with the previous slides. And the pe..

Top 4 Carriers - Delay Arrival in Minutes

