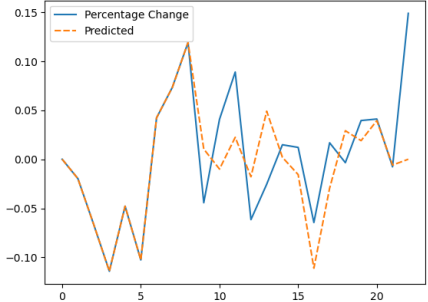
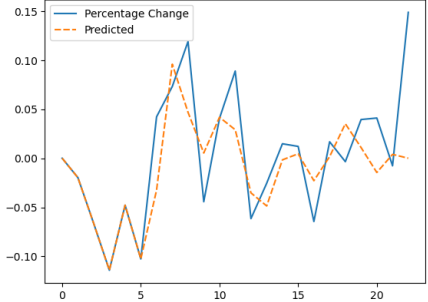
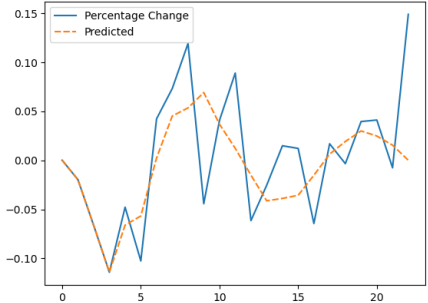
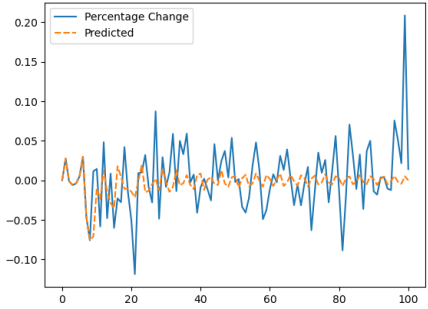
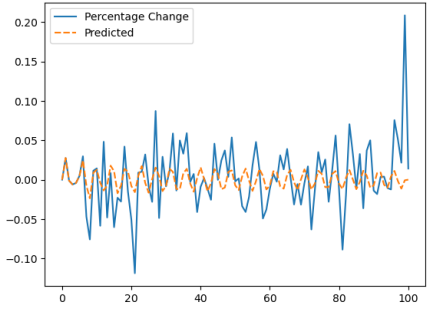


Aggregation Method	Number of Parameters	Best MSE	Processing Time(seconds)	Parameter Values	Prediction Result
Monthly	10	0.002011289389	2.441604853	[-0.04527258 -0.74030325 0.38005248 -0.03240164 -0.30578866 0.0027096 -0.27693729 -0.26365382 0.18947886 -0.25595416]	
	7	0.002107881719	2.540798903	[-0.34408279 -0.10388354 -0.30658436 0.37176026 -0.67763401 0.14205339 -0.71784433]	
	5	0.002671139117	2.404440641	[-0.63065306 -0.0489275 0.53674631 0.16957925 0.25433362]	

BiWeekly	10	0.002670582799	2.72404933	[0.52086103 -0.34379683 -0.16055854 -0.33895824 -0.02685938 0.83172988 0.14965397 -0.10560644 -0.53334426 0.15100611]	
	7	0.002937529443	2.745737791	[-0.43084418 -0.53874276 0.66612011 0.84917409 0.33047853 -0.49434935 0.96506281]	
	5	0.003063833529	2.331972122	[-0.88207584 0.7799932 -0.11741674 0.75829019 0.67945407]	

Weekly	10	0.001624754655	2.771066904	[0.4281865 -0.68235959 0.13924464 0.54210902 -0.57780681 0.5662412 -0.36664456 0.10146274 0.60224038 0.62960458]	
	7	0.001598177147	2.526468039	[-0.72048356 -0.40442973 0.11874337 -0.32224863 0.12333516 -0.02074945 -0.00148924]	
	5	0.00160389841	2.287601709	[0.93612592 -0.16210344 -0.02951346 0.31684464 0.44830947]	