

# COVID CASES AND DEATHS WORLDWIDE

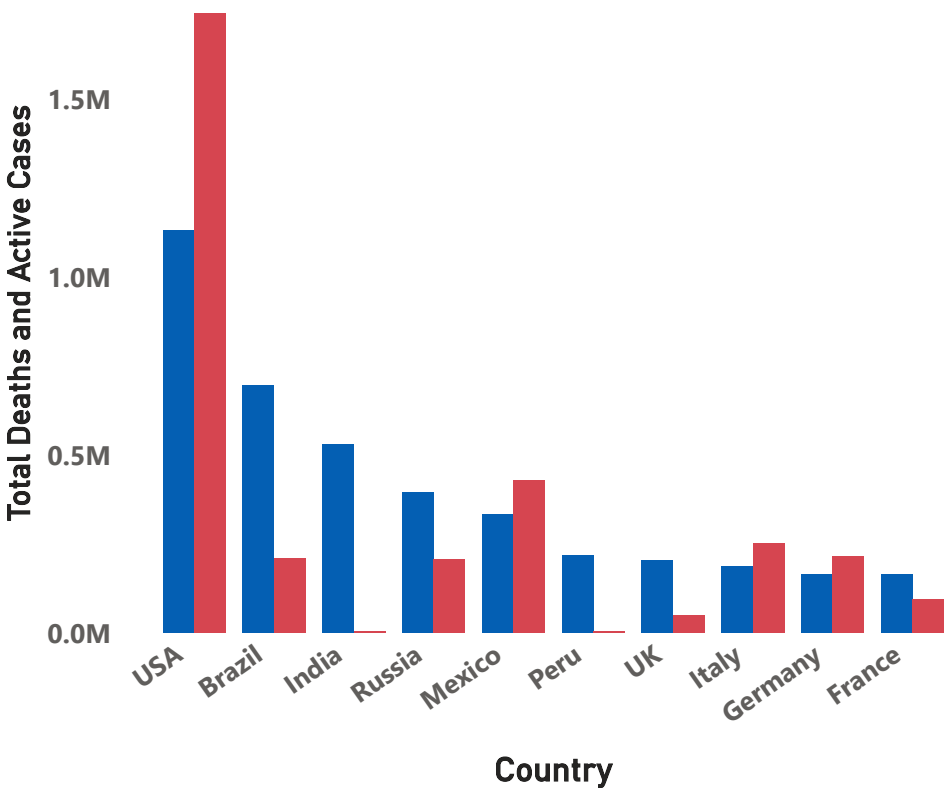
At **1132935**, USA had the highest Total Deaths and was **589.83%** higher than France, which had the lowest Total Deaths at 164233.

Total Deaths and total Active Cases are positively correlated with each other.

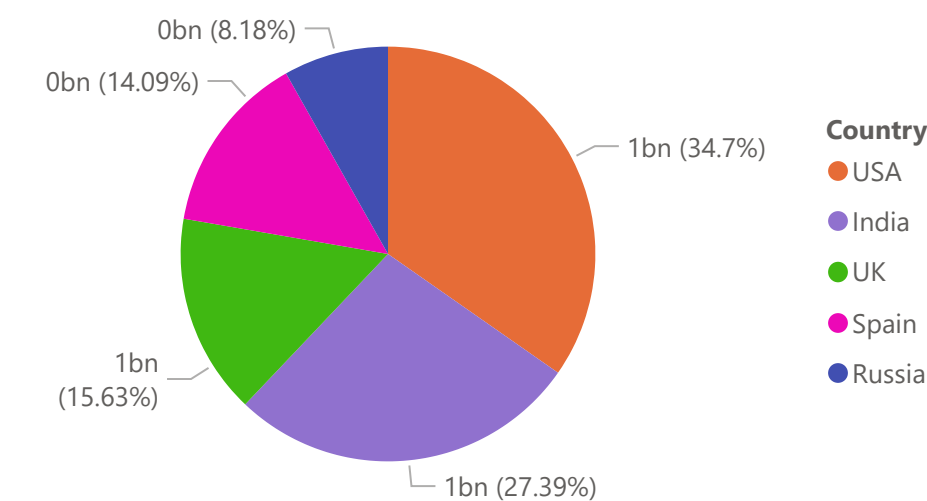
USA accounted for **28.13%** of Total Deaths.

Active Cases and Total Deaths diverged the most when the Country was USA, when Active Cases were **608212** higher than Total Deaths.

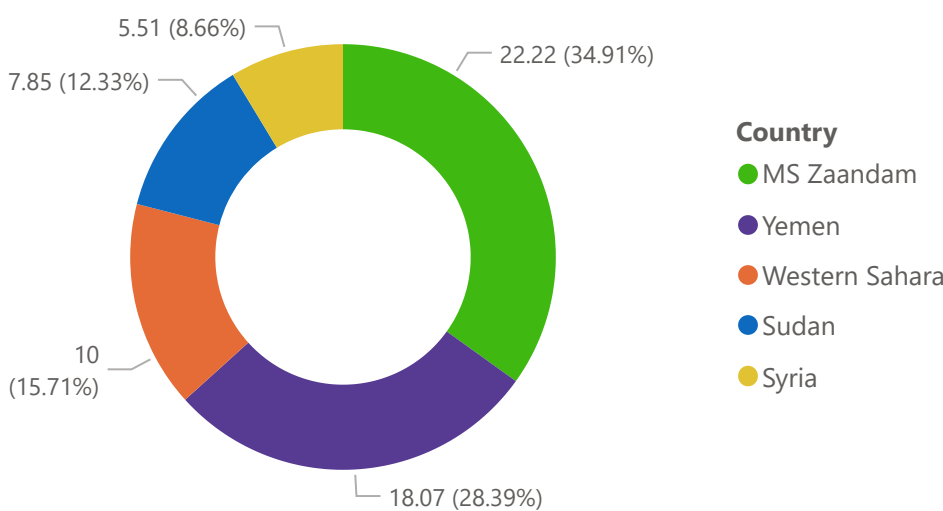
Total Deaths and Active Cases by Country



Total\_Test by Country



Case\_Facility\_Rate by Country



**675M**

Total Cases

**7M**

Total Deaths

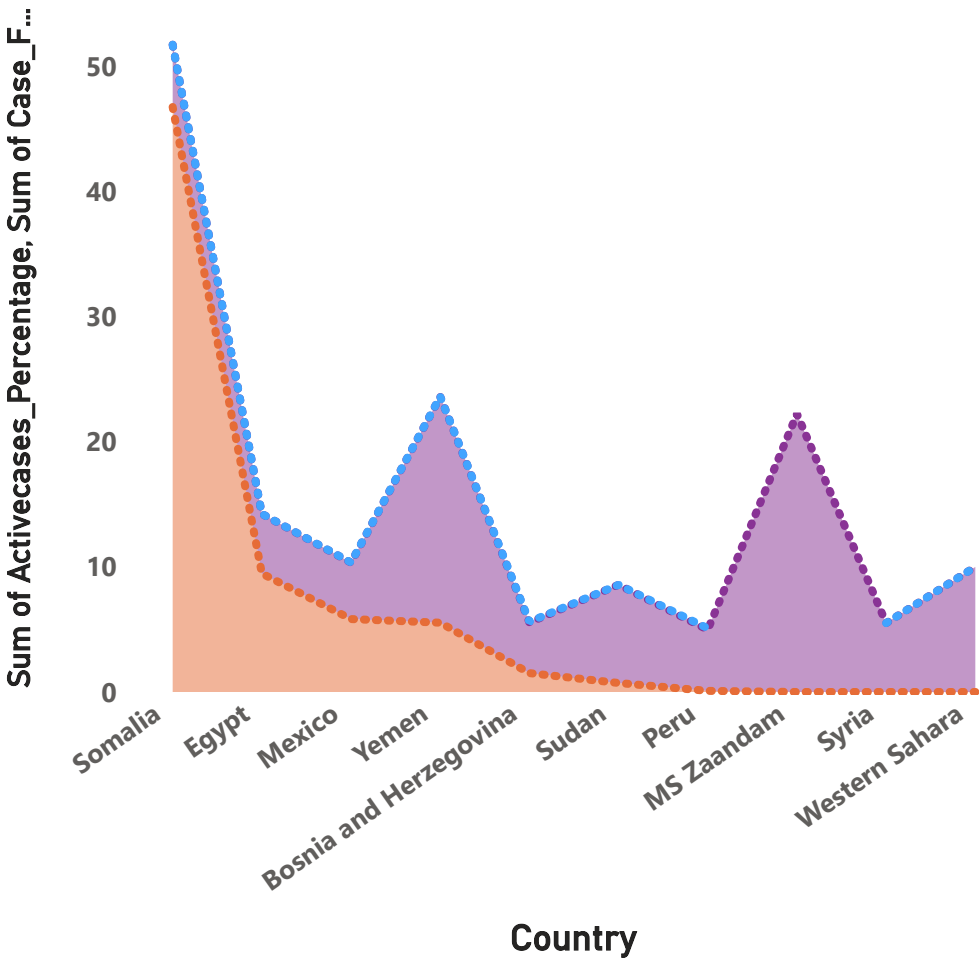
**101M**

Max Recovered

**83.51K**

Average of Active\_Cases

Covid\_19 Top 10 Countries By %Activecases, Case\_Facility\_Rate and %Testing

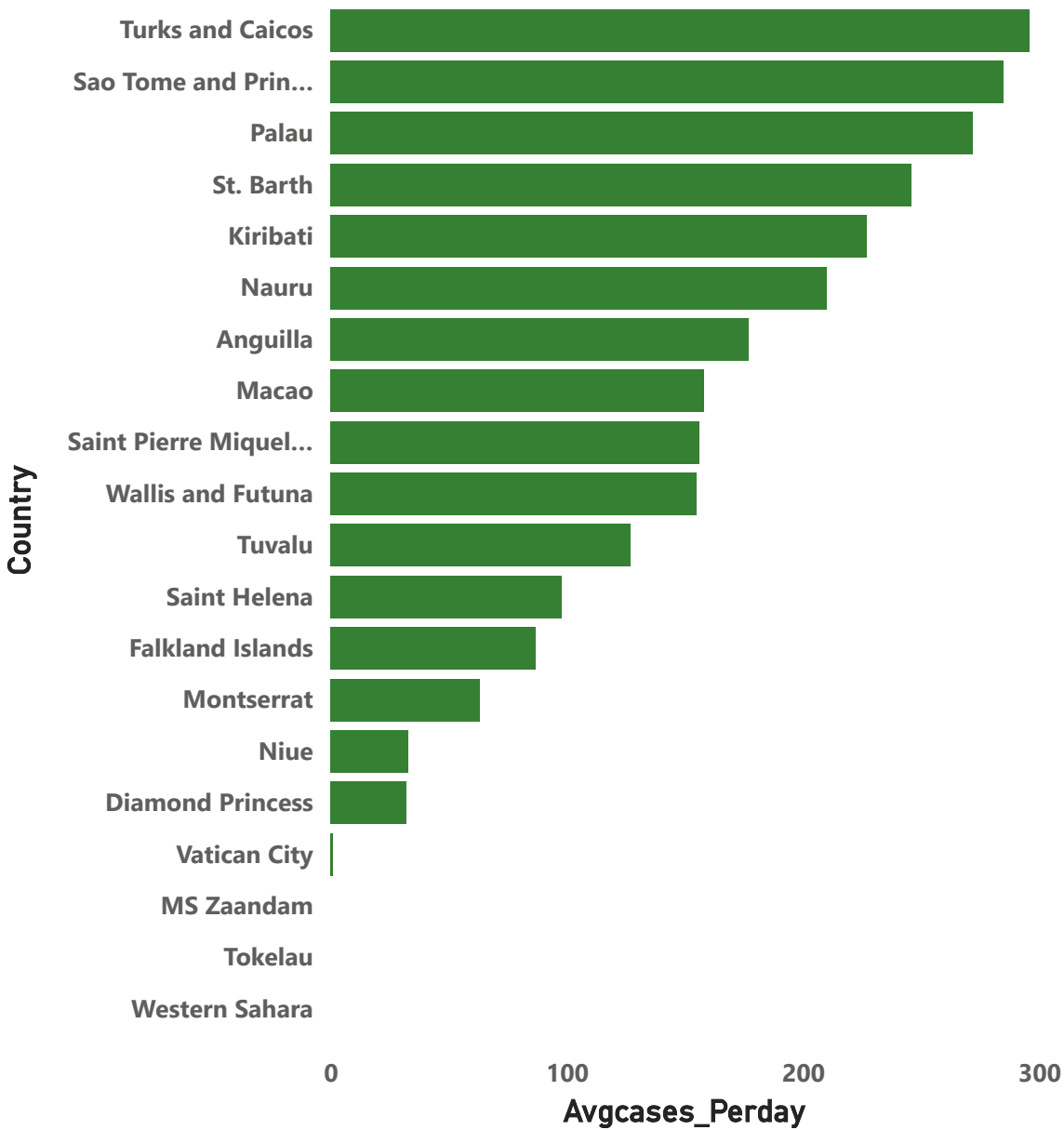


Somalia accounted for **66.88%** of Active cases Percentage.

Across all 10 Country, highest of Activecases\_Percentage ranged from **0** to **46.76**, highest of Case\_Facility\_Rate ranged from **4.05** to **22.22**, and highest of Testing\_Percentage ranged from **0** to **0.11**

Country	Active_Cases	Avgcases_Perday	Case_Facility_Rate	Testing_Percentage	Total_Deaths
USA	1741147	4736220	1.09	34.64%	1132935
Brazil	208134	1673844	1.89	2.96%	697074
India	1755	2031035	1.19	6.51%	530740
Russia	207580	998122	1.80	18.75%	395108
Mexico	429421	334920	4.51	1.47%	332198
Peru	4002	203710	4.89	11.21%	218931
UK	50102	1103380	0.84	76.28%	204171
Italy	251970	1156990	0.73	44.05%	186833
Germany	216022	1717265	0.44	14.58%	165711
France	95532	1796559	0.42	41.40%	164233
Indonesia	4264	305922	2.39	4.09%	160817
Iran	82052	343834	1.91	6.33%	144749
Colombia	34322	288923	2.24	7.17%	142486
Argentina	29682	456233	1.30	7.76%	130421
Poland	925549	290010	1.86	10.10%	118736
Spain	55345	624158	0.86	100.82%	118434
Ukraine	5809	244096	2.07	7.55%	111020
South Africa	40865	184362	2.53	4.36%	102595
Turkey	0	774669	0.60	19.02%	101492
Japan	10952618	1481292	0.21	7.34%	68399

Bottom 20 Avgcases\_Perday by Country



Avgcases\_Perday for the highest bottom is Turks and Caicos at **296**, followed by Sao Tome and Principe and Palau.

Turks and Caicos accounted for **11.28%** of Avgcases\_Perday

Across all 20 Country, Avgcases\_Perday ranged from **0 to 296**

Total\_Recovered by Country

