



# BELLS BANK LOAN REPORT | SUM..

Total Loan Applications

38.6K

MTD

4.3K

MoM

6.9%

Total Funded Amount

\$435.8M

MTD

\$54.0M

MoM

13.0%

Total Amount Received

\$473.1M

MTD

\$58.1M

MoM

13.7%

Average Interest Rate

12.0%

MTD

12.4%

MoM

3.5%

Average DTI

13.3%

MTD

13.7%

MoM

2.7%

Summary

Overview

Details

Purpose

All

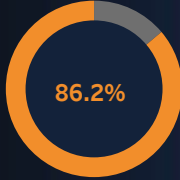
Grade

All

Verification ..

All

## GOOD LOAN ISSUED



Good Loan Applications

33.2K

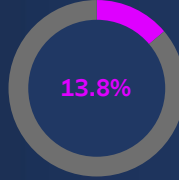
Good Loan Funded Amount

\$370.2M

Good Loan Amount Received

\$435.8M

## BAD LOAN ISSUED



Bad Loan Applications

5.3K

Bad Loan Funded Amount

\$65.5M

Bad Loan Amount Received

\$37.3M

## LOAN STATUS

Loan Status	Total Loan Applications	Total Funded Amount	Total Amount Received	MTD Total Loan Applications	MTD Total Funded Amount	MTD Total Received Amount	Average Interest Rate	Average DTI
Charged Off	5.3K	\$65.5M	\$37.3M	649	\$8.7M	\$5.3M	13.9%	14.0%
Current	1.1K	\$18.9M	\$24.2M	213	\$3.9M	\$4.9M	15.1%	14.7%
Fully Paid	32.1K	\$351.4M	\$411.6M	3,452	\$41.3M	\$47.8M	11.6%	13.2%
Grand Total	38.6K	\$435.8M	\$473.1M	4,314	\$54.0M	\$58.1M	12.0%	13.3%



BELLS BANK LOAN REPORT | OVER..

Total Loan Applications

38.6K

MTD

4.3K

MoM

6.9%

Total Funded Amount

\$435.8M

MTD

\$54.0M

MoM

13.0%

Total Amount Received

\$473.1M

MTD

\$58.1M

MoM

13.7%

Average Interest Rate

12.0%

MTD

12.4%

MoM

3.5%

Average DTI

13.3%

MTD

13.7%

MoM

2.7%

Summary

Overview

Details

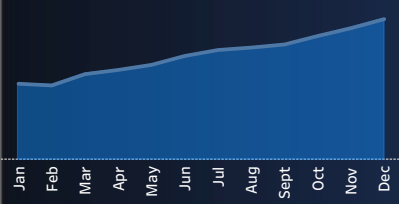
Select Mea.. Total Loan..

Purpose All

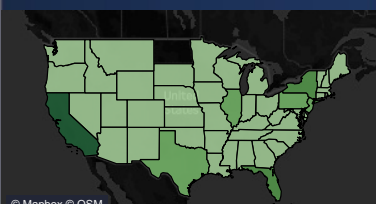
Grade All

Verification .. All

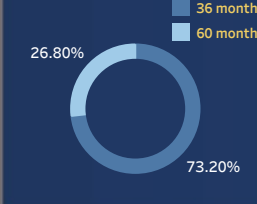
Total Loan Applications by Month



Total Loan Applications by State



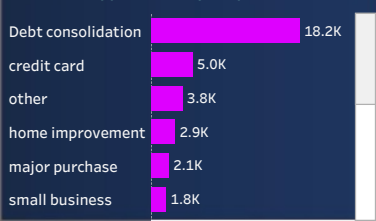
Total Loan Applications by Term



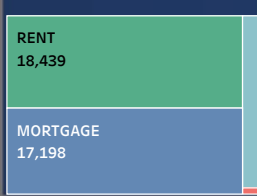
Total Loan Applications by Employee Length



Total Loan Applications by Purpose



Total Loan Applications by Home Ownership





## BELLS BANK LOAN REPORT | DETAILS

### Total Loan Applications

**38.6K**

MTD

MoM

4.3K

6.9%

### Total Funded Amount

**\$435.8M**

MTD

MoM

\$54.0M

13.0%

### Total Amount Received

**\$473.1M**

MTD

MoM

\$58.1M

13.7%

### Average Interest Rate

**12.0%**

MTD

MoM

12.4%

3.5%

### Average DTI

**13.3%**

MTD

MoM

13.7%

2.7%

### Summary

### Overview

### Details

Select Mea.. Total Loan

Purpose All

Grade All

Verification .. All

Id	Purpose	Home Ownership	Grade	Sub Grade	Issue Date	Loan Amount	Int Rate	Installment	Total Payment
54734	Debt consolidation	RENT	B	B4	09/08/2021	25,000	0	829	29,330
55742	credit card	RENT	B	B5	08/05/2021	7,000	0	228	8,216
57245	Debt consolidation	OWN	C	C2	10/03/2021	1,200	0	41	1,458
57416	Debt consolidation	RENT	C	C3	09/11/2021	10,800	0	367	13,208
58915	Debt consolidation	RENT	B	B3	08/04/2021	7,500	0	162	5,844
59006	credit card	MORTGAGE	C	C5	09/09/2021	3,000	0	103	3,705
61390	credit card	MORTGAGE	A	A5	10/02/2021	4,000	0	125	4,452
61419	Debt consolidation	RENT	D	D2	10/02/2021	5,600	0	194	6,475
62102	Debt consolidation	RENT	B	B1	10/04/2021	3,200	0	103	3,414
65426	car	MORTGAGE	B	B1	09/08/2021	4,000	0	131	2,755
65640	home improvement	MORTGAGE	C	C2	08/05/2021	5,000	0	87	3,154
66431	Debt consolidation	RENT	B	B5	09/02/2021	2,525	0	84	3,028
66749	Debt consolidation	MORTGAGE	C	C4	08/12/2021	10,625	0	360	12,975
66943	Debt consolidation	RENT	B	B4	10/08/2021	2,800	0	62	3,144
66964	Debt consolidation	MORTGAGE	D	D3	08/06/2021	7,500	0	254	9,129
67503	Debt consolidation	MORTGAGE	A	A4	09/10/2021	10,000	0	316	11,280
68163	small business	MORTGAGE	A	A3	10/02/2021	3,000	0	93	3,342
68381	Debt consolidation	RENT	A	A5	08/03/2021	6,625	0	210	7,542