

README

How to run this code

- In pycharm, create a project and set the version of python as **3.6**, the name of the project does not matter.
- run `pip install -r requirements.txt` in terminal.
- run main.py in pycharm and test.

Structure

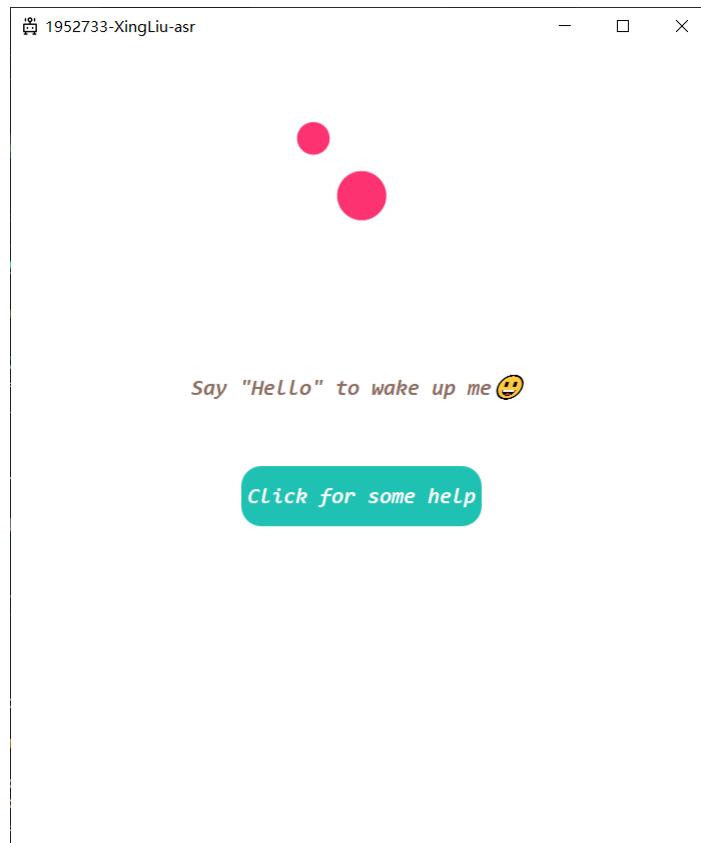
```
|— main.py
|— MainWindow.py
|— requirements.txt
|— static
    |— Consolas-Italic.ttf
    |— icon.png
    |— LoveStory.mp3
    |— main.qss
    |— robot.gif
    |— sleep.gif
    |— video.mp4
```

Environment

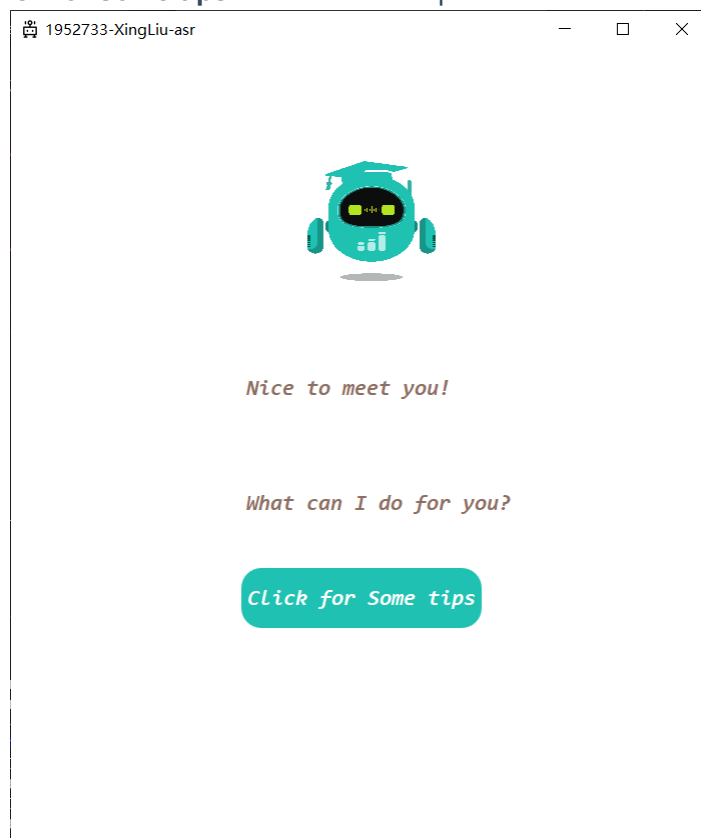
- **Operating System:** Window 10
- **IDE:** Pycharm 2021.3.1
- **Programming Language:** Python

User interaction

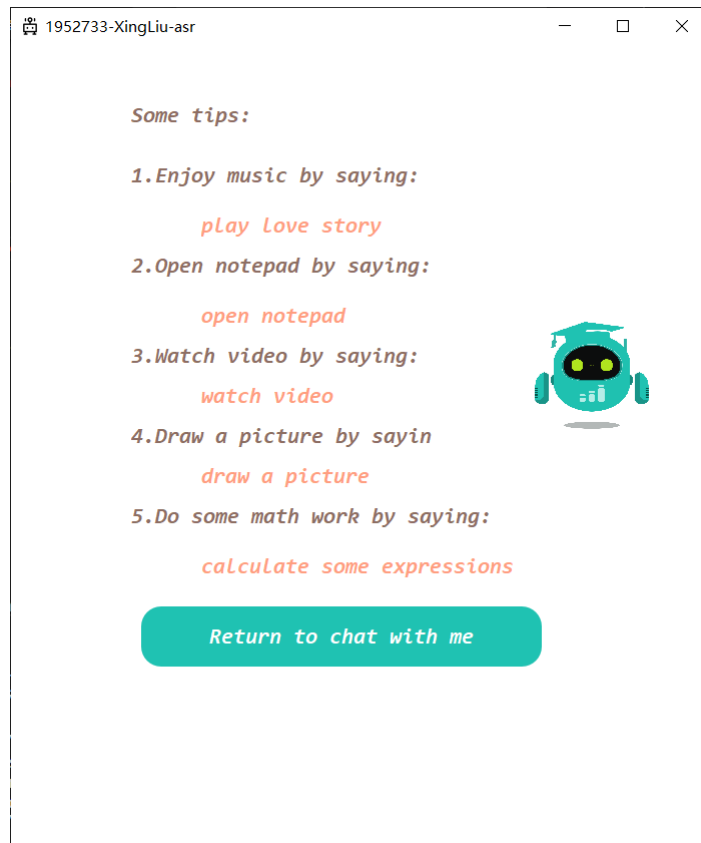
- Say "hello" to **Wake up** the assistant



- Click the button **"Click for some tips"** to show the help list



- Click the button **"Return to chat with me"** to show the help list



- once wake up the assistant, say different instructions to use different functions.
 - Play love story --> wake up the music player and play the music
 - Open notepad --> wake up the notepad.
 - Watch video --> play video in **static** folder.
 - Draw a picture --> open mspaint.exe to paint.
 - Calculate some expressions --> open the calculator.