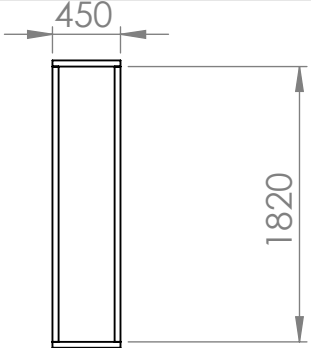
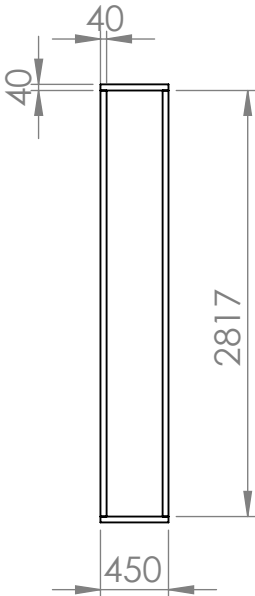
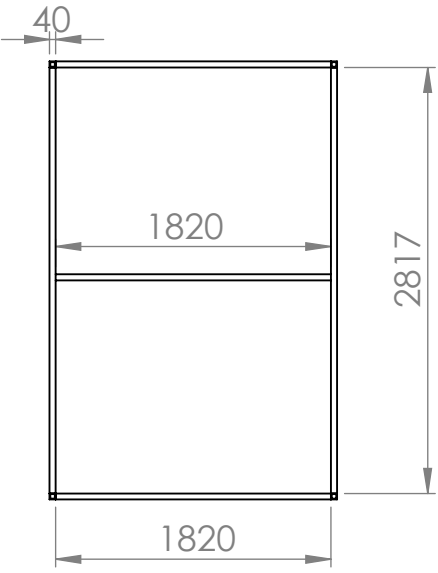
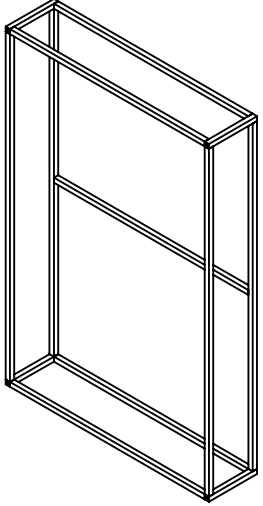


	4	3	2	1			
F						F	
E						E	
D						D	
C						C	
B						B	
A	SE NON SPECIFICATO: QUOTE IN MILLIMETRI FINITURA SUPERFICIE: TOLLERANZE: LINEARE: ANGOLARE:		FINITURA:		INTERRUZIONE BORDI NETTI	NON SCALARE DISEGNO	REVISIONE
	NOME		FIRMA	DATA	TITOLO:		
	DISEG.						
	VERIF.						
	APPR.						
	FABB.						
	Qual.				MATERIALE:	N. DISEGNO	
					PESO:	SCALA:1:50	
	4	3	2	1			

Foot Draw

A4

FOGLIO 1 DI 1