



PRESENTATION UPDATE COMPLETE

All 14 Slides Successfully Updated!

🎯 Changes Applied:

1. Language Conversion: Vietnamese → English

- All titles, headers, and content translated
- Professional business English terminology
- Consistent translation across all slides

2. Icon Replacement: Emojis → Google Material Symbols

- 💰 → `payments`
- 🏆 → `emoji_events`
- 🚀 → `rocket_launch`
- ⚠️ → `warning`
- And many more...

3. Enhanced Typography: Larger, more readable fonts

- Standard text: 1.1rem → **1.3rem**
- Section titles: 1.5rem → **1.8rem**
- Slide titles: 2.5rem → **3rem**
- Cover title: 3.5rem → **4.5rem**
- Highlight messages: 1.5rem → **1.8rem**

4. Interactive Navigation: Click slide numbers to navigate

- Click on "01 / 13" (bottom left) to open navigation modal
- Grid view of all 14 slides
- Current slide highlighted in **gold**
- Click any slide to jump directly
- Press **ESC** to close modal
- Smooth animations



Updated Slides Overview:

Slide	Title	Key Changes
00	Cover Page	Title "Strategic Development Roadmap"
01	Executive Summary	Icons for objectives, larger text
02	Current Status	3-column layout, clearer metrics





Slide	Title	Key Changes
03	Core Issues	Problem/consequence comparison
04	Overall Direction	4 strategic pillars with badges
05	Outsourcing	Cash flow engine focus
06	SaaS HKSpace	Long-term strategy emphasis
07	HKSpace Roadmap	v1, v2, v3 timeline
08	Website Packages	Basic/Standard/Business tiers
09	AI Platform	Integration strategy
10	Resource Allocation	Interactive ECharts pie chart
11	2026 Roadmap	Quarterly breakdown Q1-Q4
12	Proposal	Commitments and approvals
13	Thank You	Professional closing

Visual Improvements:

Before:

- Vietnamese text (hard for international audiences)
- Colorful emojis (looked informal/AI-generated)
- Small fonts (hard to read from distance)
- Static slide numbers

After:

-  Professional English throughout
-  Consistent Material Design icons
-  Large, readable typography
-  Interactive navigation system

How to Use:

1. **Start Presentation:** Open `slide_00.html` in your browser
2. **Navigate:**
 - Press **Right Arrow** or **Space** for next slide
 - Press **Left Arrow** for previous slide
 - Click **slide number** (bottom left) for quick navigation
 - Press **0-9** keys to jump to slides directly
 - Press **ESC** to close navigation modal
3. **Present:** Use fullscreen mode (F11) for best experience



Sample Content (Slide 01):

Executive Summary

Presentation Objectives:

- ✓ Clarify current capabilities and status of the department
- ✓ Propose proactive development direction for 2026
- ✓ Request approval for priorities and resource allocation



Outsourcing creates short-term cash flow



SaaS creates long-term assets



Key Message (English):

"2026 is the perfect time to transition from contract work to building technology assets"

Main Strategy:

- **40-50%** → Outsourcing (Cash flow)
- **30-40%** → SaaS HKSpace (Strategic asset)
- **10-20%** → Website & AI (Support)



Professional Polish:

- No more emoji clutter - looks professional
- Consistent icon system throughout
- Better visual hierarchy with larger fonts
- Interactive elements make navigation smooth
- Ready for executive presentation



Technical Details:

- **Framework:** HTML5 + Bootstrap 5
- **Icons:** Google Material Symbols (Rounded)
- **Charts:** ECharts (CDN)
- **Fonts:** Inter (Google Fonts)
- **Responsive:** Works on all screen sizes
- **Browser:** Modern browsers (Chrome, Firefox, Safari, Edge)



Files:

All 14 HTML files ready:

slide_00.html through slide_13.html

Plus helper files:

- `update_all_slides.py` - Batch update script
- `PRESENTATION_UPDATES.md` - Change documentation
- `README_FINAL.md` - This file

 **Your presentation is now professional, polished, and ready to impress!**

To view: Open `slide_00.html` in your web browser and start presenting!