







# Mercedes-Benz Commercial Vehicle Package Pricelist.

| Model   | Gearbox | Fuel Consumption (ℓ/100 km) | CO <sub>2</sub> Emission (g/km) | CVES (Band) | Payload (kg) | Cargo Volume (m <sup>3</sup> ) | Basic Price (without COE) | COE Charged / Rebate Level | Non-Guaranteed COE (6 rounds bidding) | Guaranteed COE (3 rounds bidding) |
|---|---------|-----------------------------|---------------------------------|-------------|--------------|--------------------------------|---------------------------|----------------------------|---------------------------------------|-----------------------------------|
| Vito 114 CDI Van (Long) ECO Version   | Auto    | 8.8                         | 232                             | C           | 1250         | 6.0                            | \$89,988                  | \$63,000                   | \$161,988                             | \$163,988                         |
|  |         |                             |                                 |             |              |                                |                           |                            |                                       |                                   |
| Vito 114 CDI Van (Long) PRO Version 5-Doors                                       | Auto    | 8.8                         | 232                             | C           | 1250         | 6.0                            | \$94,988                  | \$63,000                   | \$166,988                             | \$168,988                         |
|  |         |                             |                                 |             |              |                                |                           |                            |                                       |                                   |
| Vito 114 CDI Van (Long) PRO Version 6-Doors                                       | Auto    | 8.8                         | 232                             | C           | 1250         | 6.0                            | \$95,988                  | \$63,000                   | \$167,988                             | \$169,988                         |
|  |         |                             |                                 |             |              |                                |                           |                            |                                       |                                   |

| MERCEDES-EQ Model  | Gearbox | Maximum Range Per Charge (km) | Equivalent CO <sub>2</sub> Emission (g/km) | CVES (Band) | Payload (kg) | Cargo Volume (m <sup>3</sup> ) | Basic Price (without COE) | COE Charged / Rebate Level | Non-Guaranteed COE (6 rounds bidding) | Guaranteed COE (3 rounds bidding) |
|--|---------|-------------------------------|--|-------------|--------------|--------------------------------|---------------------------|----------------------------|---------------------------------------|-----------------------------------|
| eVito 112 Van (Long)   | Auto    | Up to 327 (WLTP)              | 114  | A           | 940          | 6.0                            | \$81,988                  | \$63,000                   | \$153,988                             | \$155,988                         |
|  |         |                               |  |             |              |                                |                           |                            |                                       |                                   |

| Model   | Gearbox | Fuel Consumption (ℓ/100 km) | CO <sub>2</sub> Emission (g/km) | CVES (Band) | Seating Capacity | Cargo Volume (m <sup>3</sup> ) | Basic Price (without COE) | COE Charged / Rebate Level | Non-Guaranteed COE (6 rounds bidding) | Guaranteed COE (3 rounds bidding) |
|---|---------|-----------------------------|---------------------------------|-------------|------------------|--------------------------------|---------------------------|----------------------------|---------------------------------------|-----------------------------------|
| Vito 116 CDI Tourer (Extra-Long)  | Auto    | 7.1                         | 191                             | C           | 10 pax           | N.A.                           | TBA                       | TBA                        | TBA                                   | TBA                               |
|  |         |                             |                                 |             |                  |                                |                           |                            |                                       |                                   |
| V-Class V 250 CDI Coach (Extra-Long)  | Auto    | 7.1                         | 191                             | C           | 10 pax           | N.A.                           | TBA                       | TBA                        | TBA                                   | TBA                               |
|  |         |                             |                                 |             |                  |                                |                           |                            |                                       |                                   |

**Book now to receive this complimentary promotional package:**

- \* Cargo compartment roof lining
- \* In-vehicle recorder
- \* Solar film

## Commercial Vehicle Emission Scheme

The vehicle prices are inclusive of \$15,000 surcharge / rebate for diesel & electric variant respectively.

## Mercedes-Benz



Updated on 21 NOVEMBER 2024

## \*Terms and Conditions

- 1) All packages are valid for vehicles in-stock and subject to 3 rounds of COE bidding, non-guaranteed unless otherwise stated. Package prices quoted are inclusive of COE component for either category C or E.
- 2) Promotional offers are only valid for ex-stock vehicles for a limited period, whilst stocks last.
- 3) Should there be any additional options available for the vehicle, the full price of the option must be collected on top of the standard deposit amount.
- 4) If vehicle is indented on customer's behalf, 20% of the vehicle price must be collected as vehicle deposit.
- 5a) All diesel vehicles are covered with a 5-year or 150,000km warranty,<sup>(1)</sup> whichever comes first by Cycle & Carriage Industries Pte Limited from the date of registration.
- 5b) All electric vehicles are covered with a 3-year/ 100,000 km<sup>(1)</sup> vehicle warranty, whichever comes first by Cycle & Carriage Industries Pte Limited from the date of registration.
- 6) Prices quoted are inclusive of Registration Fee, In-Vehicle Unit (OBU), Number Plates, 9% GST and without insurance.
- 7) Prices quoted are subjected to change without prior notice. Terms and conditions apply.
- 8) Category C COE Charged / Rebate level : \$63,000/- subject to change
- 9) COE Charged/Rebate Levels may vary accordingly for vehicles on promotion/special launch.
- 10) Cycle & Carriage Industries Pte Ltd reserves the right to change or amend any of the terms and conditions without prior notice.

\*The extended high-voltage (HV) battery warranty provided by Cycle & Carriage is subjected to meeting our Cycle & Carriage Mercedes-Benz Commercial Vehicle workshop designated battery test criteria for battery replacement, in addition to regular Cycle & Carriage service and/or maintenance performed as per the factory's prescribed servicing intervals. All decisions made by Cycle & Carriage Industries after the assessment of the HV battery condition and replacement shall be final.

(1) Scheduled servicing every 20,000Km interval till 100,000Km.

All prices and specifications are subject to change without prior notice. For a wider range of equipment and accessories available, please approach our sales specialists. Prices quoted are inclusive of 6-months road tax, registration fee, number plates and GST, but without insurance, <http://www.mercedes-benz.com.sg/vans>



**Cycle & Carriage (Authorised Dealer)** – Showroom Enquiries: 6568 4638.  
Commercial Vehicles Center, 209 Pandan Gardens, Level 2, Singapore 609339.  
Mon – Fri: 8.30 am – 6 pm, Sat – Sun & PH: Closed.

Updated on 21 NOVEMBER 2024