

Report On Sales Transaction

Sum of Sales

1.62M

Sum of Profit

232.16K

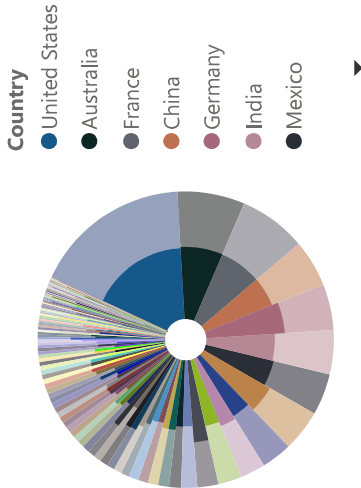
Sum of Shipping Cost

170.28K

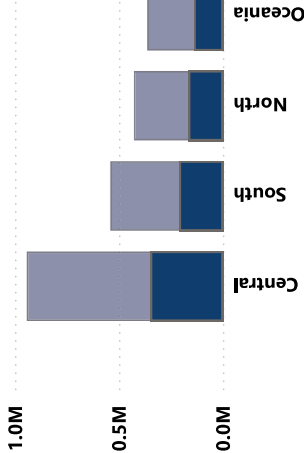
Order Priority

- Select all
- Critical
- High
- Low
- Medium


Sum of Sales by Country



Sum of Sales by Region



Sum of Sales by City



Year

- 2011
- 2012
- 2013
- 2014
- 2015


Report

- Category
- Technology
- Office Supplies
- Zwolle
- Zwickau
- Zurich
- Zunyi
- Zinder
- Zionna
- Total

Sum of Sales and Sum of Profit



%GT Sum of Shipping Cost by Ship Mode



Sales Analysis

Mode	Sum of Quantity	Sum of Sales	Sum of Profit
Class	1	293.85	61.68
Class	1	50.04	14.49
Class	4	94.13	-29.87
11973	16,17,239.99	2,32,161.77	

Ask a question about your data

Try one of these to get started

average quantity

most recent order

sort orders by row ID

sort orders by profit

how many states are there

what is the most recent order