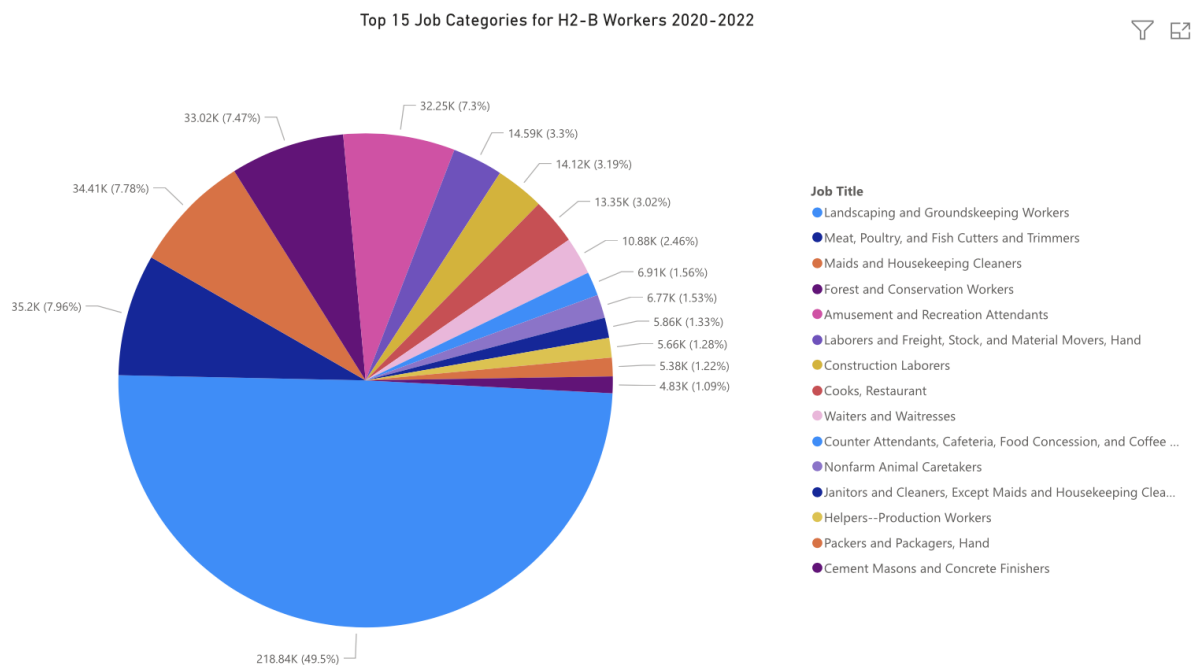


Top H2-B Job Categories

This graph shows the distribution of the top 15 H2-B job categories. It is clear that landscaping is the largest job category, accounting for 49.5% of the total workers requested.

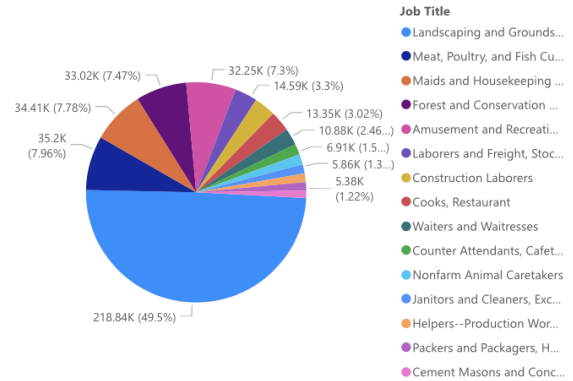


## Top H2-B Preparers

This graph shows the top H2-B preparers.

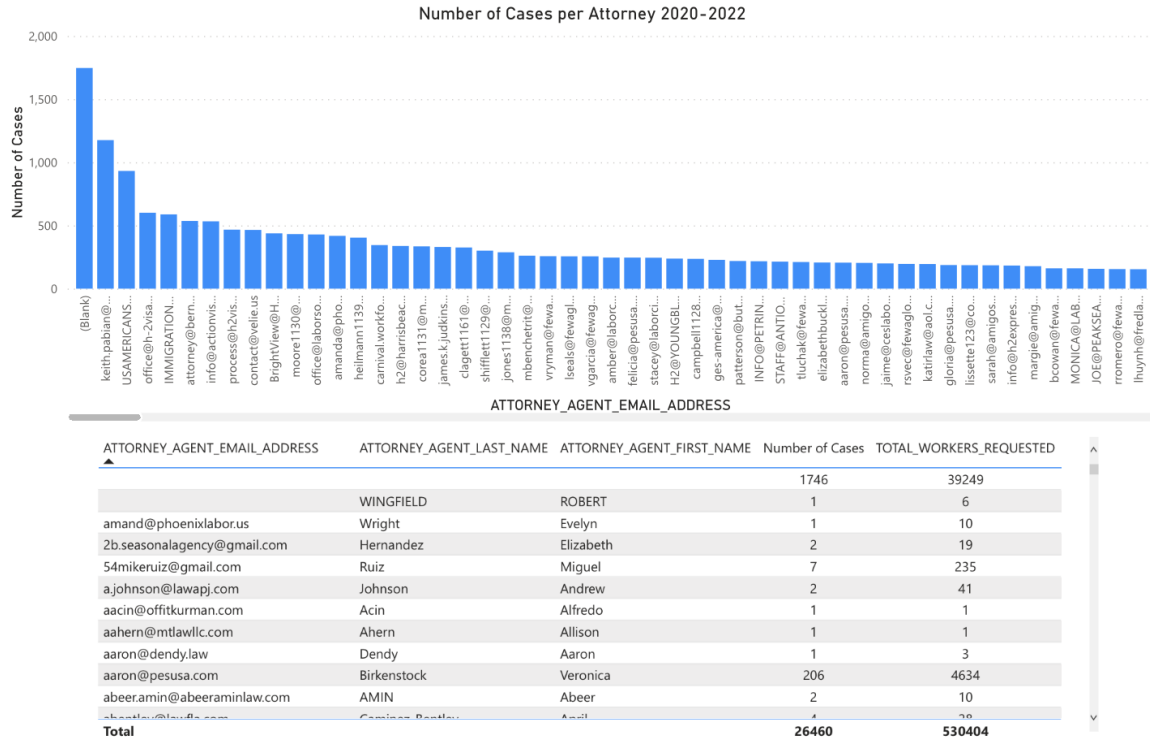
PREPARER_BUSINESS_NAME	TOTAL_WORKERS_REQUESTED	Count of CASE_NUMBER
MAS Labor H2B, LLC	416450	20861
Harris Beach, PLLC	49112	2566
Amigos Labor Solutions, Inc.	11299	516
Ogletree, Deakins, Nash, Smoak & Stewart, P.C.	9489	578
Ashley Foret Dees, LLC	4229	59
Fragomen, Del Rey, Bernsen & Loewy, LLP	4119	103
AgWorks H2, LLC	3082	73
Amigo's Labor Solutions, Inc.	2512	57
SL Companies, Inc.	2271	130
Workforce Advantage	2000	2
PEAK SEASON WORKFORCE	1761	74
Harris Beach PLLC	1614	152
William Velie Attorneys at Law, PLLC	1476	73
AFFIRM CONSULTING, INC	1334	104
Richard Alvord PA	751	17
Houston Law Group, PLLC	639	7
ICPATS LLC	550	4
Law Offices of Malvern C. Burnett, APLC	541	5
Gurstel Law Firm PC	478	20
Greenberg Traurig	472	9
The Bernard Firm PLC	464	15
Danielle Toups Young, Attorney at Law, L.L.C.	433	24
William Velie Attorneys at Law	377	7
Greenberg Traurig, LLP	347	31
Richards Brandt Miller Nelson	325	14
Greenberg Traurig, LLP	318	10
Jackson Lewis PC	313	21
Farmer Law PC	308	9
N.A.	297	15
Law Office of Chris Pooley, Esq.	285	5
	283	19
<b>Total</b>	<b>530404</b>	<b>26455</b>

Distribution of Job Titles



## Top H2-B Attorneys

This graph shows the top H2-B attorneys sorted by the number of cases that they process.



## Decision Date Heatmap

This graph shows when decisions were made by OFLC for the applications. Decision date is defined as the "date on which the last significant event or determination was issued by OFLC." We can see that the decision dates are clustered around February and August.

